ARALIK 2023
TESCİL SUNUMU

İŞLEM HACMİ VE TESCİL GELİRİ VERİLERİ

	2021 ARALIK	2022 ARALIK		2023 ARALIK	
İŞLEM HACMİ	786 MİLYON TL	77%	1.388 MİLYON TL	35%	1.868 MİLYON TL
TESCİL GELİRİ	673.872 TL	93%	1.302.678 TL	31%	1.704.065 TL

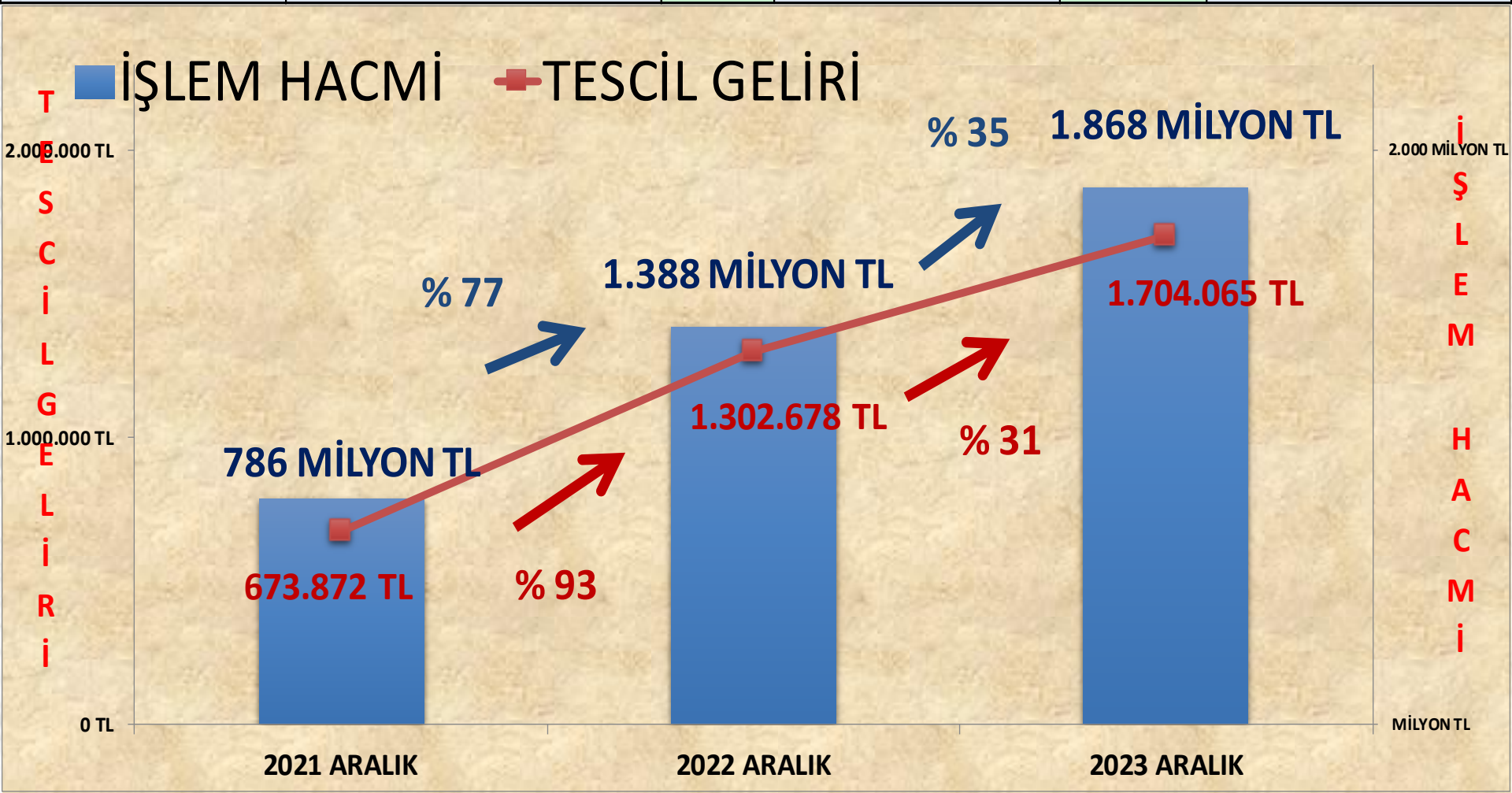

2022 ARALIK

ÜRÜN GRUBU	Miktar(kg./lt/adet)	Tutar(TL)
BAKLİYAT VE MAMÜLLERİ	764.113	21.764.610
BiTKİSEL YAĞLAR	0	0
KOTASYON DIŞI ÜRÜNLER	47.258.112	410.387.900
HAM DERİLER VE BAĞIRSAKLAR	53.841	835.070
HAYVANSAL YAĞLAR	52	6.910
HUBUBAT .	75.411.953	394.425.830
HUBUBAT MAMÜLLERİ	263.890	1.762.348
KASAPLIK CANLI HAYVANLAR	6.553	67.495.260
KURU MEYVELER	2.349.713	79.324.317
ORMAN MAHSÜLLERİ	150.657	1.716.717
TEKSTİL HAMMADDELERİ	15.926.623	250.008.436
YAĞLI TOHUMLAR	8.783.645	159.845.201
TOPLAM	***150.969.152***	***1.387.572.597***

2023 ARALIK

ÜRÜN GRUBU	Miktar(kg./lt/adet)	Tutar(TL)
BAKLİYAT VE MAMÜLLERİ	756.362	31.396.993
BiTKİSEL YAĞLAR	0	0
KOTASYON DIŞI ÜRÜNLER	48.374.293	690.320.761
HAM DERİLER VE BAĞIRSAKLAR	9.884	134.950
HAYVANSAL YAĞLAR	55	12.100
HUBUBAT .	92.756.933	469.196.603
HUBUBAT MAMÜLLERİ	313.064	1.994.210
KASAPLIK CANLI HAYVANLAR	10.043	145.532.365
KURU MEYVELER	1.411.482	91.508.659
ORMAN MAHSÜLLERİ	322.771	4.597.977
TEKSTİL HAMMADDELERİ	10.832.333	202.534.885
YAĞLI TOHUMLAR	8.703.635	230.843.330
TOPLAM	***163.490.854***	***1.868.072.833***

2022 ARALIK - 2023 ARALIK DEĞİŞİM

ÜRÜN GRUBU	Miktar(kg./lt/adet)	Tutar(TL)
BAKLİYAT VE MAMÜLLERİ	-7.752	9.632.383
BiTKİSEL YAĞLAR	0	0
KOTASYON DIŞI ÜRÜNLER	1.116.181	279.932.862
HAM DERİLER VE BAĞIRSAKLAR	-43.957	-700.120
HAYVANSAL YAĞLAR	4	5.190
HUBUBAT .	17.344.980	74.770.774
HUBUBAT MAMÜLLERİ	49.174	231.862
KASAPLIK CANLI HAYVANLAR	3.490	78.037.105
KURU MEYVELER	-938.232	12.184.342
ORMAN MAHSÜLLERİ	172.114	2.881.260
TEKSTİL HAMMADDELERİ	-5.094.290	-47.473.551
YAĞLI TOHUMLAR	-80.009	70.998.129
TOPLAM	***12.521.702***	***480.500.236***

2022 ARALIK - 2023 ARALIK DEĞİŞİM ORANI

ÜRÜN GRUBU	Miktar(kg./lt/adet)	Tutar(TL)
BAKLİYAT VE MAMÜLLERİ	-1%	44%
BiTKİSEL YAĞLAR	-	-
KOTASYON DIŞI ÜRÜNLER	2%	68%
HAM DERİLER VE BAĞIRSAKLAR	-82%	-84%
HAYVANSAL YAĞLAR	7%	75%
HUBUBAT .	23%	19%
HUBUBAT MAMÜLLERİ	19%	13%
KASAPLIK CANLI HAYVANLAR	53%	116%
KURU MEYVELER	-40%	15%
ORMAN MAHSÜLLERİ	114%	168%
TEKSTİL HAMMADDELERİ	-32%	-19%
YAĞLI TOHUMLAR	-1%	44%
TOPLAM	***8%***	***35%***

İŞLEM HACMİ VE TESCİL GELİRİ VERİLERİ

	1 OCAK 21 - 31 ARALIK 21	1 OCAK 22 - 31 ARALIK 22		1 OCAK 23 - 31 ARALIK 23	
İŞLEM HACMİ	5.204 MİLYON TL	84%	9.572 MİLYON TL	61%	15.447 MİLYON TL
TESCİL GELİRİ	4.850.850 TL	82%	8.837.226 TL	64%	14.514.050 TL

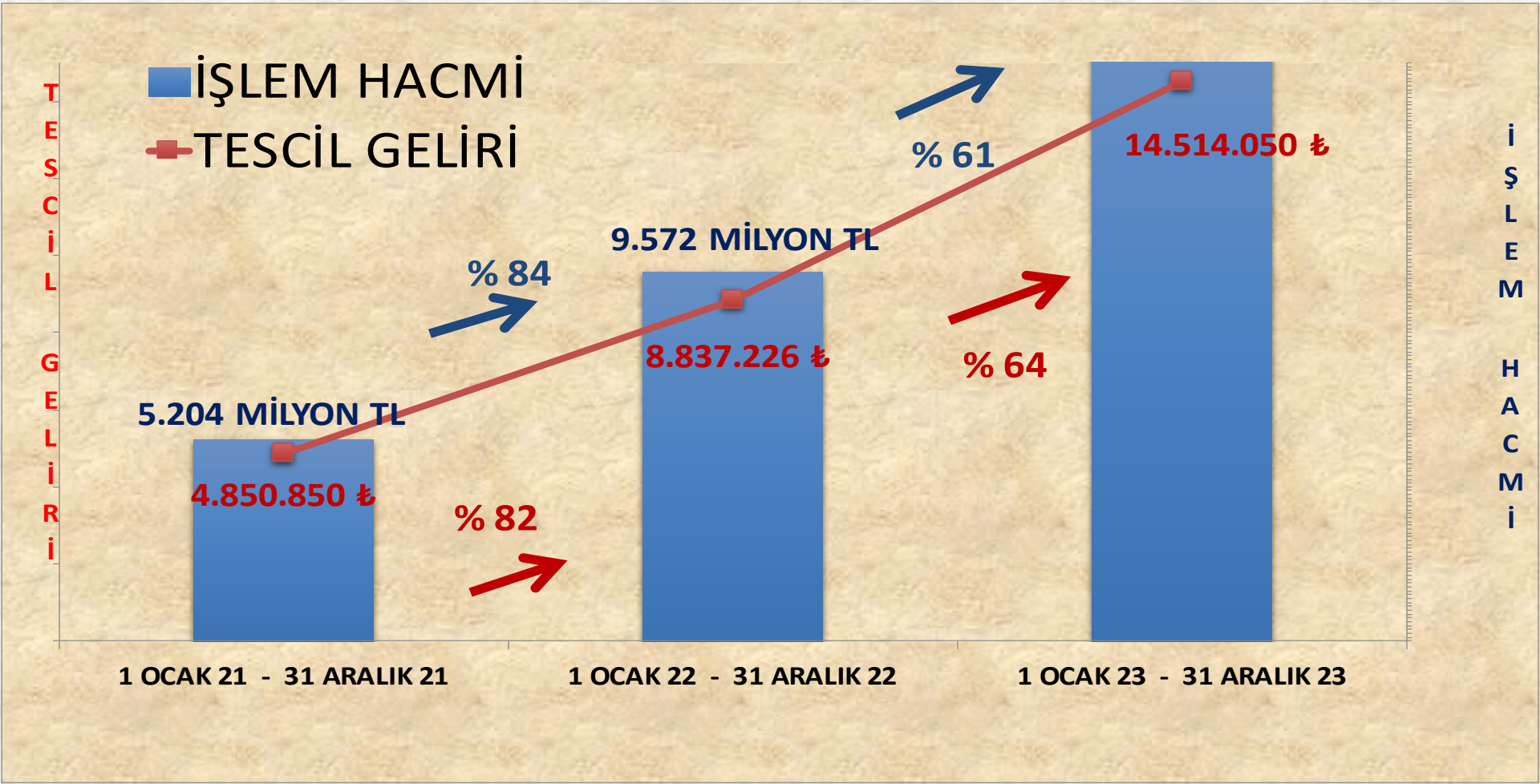

1 OCAK - 31 ARALIK 2022

	Miktar(kg./lt/adet)	Tutar(TL)
BAKLİYAT VE MAMÜLLERİ	6.398.221	134.492.196
BiTKİSEL YAĞLAR	4.250	151.990
KOTASYON DIŞI ÜRÜNLER	627.608.520	4.011.937.606
HAM DERİLER VE BAĞIRSAKLAR	409.250	5.766.015
HAYVANSAL YAĞLAR	2.675	161.706
HUBUBAT .	337.345.315	1.822.349.601
HUBUBAT MAMÜLLERİ	3.609.743	22.069.371
KASAPLIK CANLI HAYVANLAR	103.136	633.450.892
KURU MEYVELER	22.542.772	600.318.823
MEYVE ÇEKİRDEKLERİ	156.902	1.573.827
ORMAN MAHSÜLLERİ	3.573.335	40.650.289
TEKSTİL HAMMADDELERİ	42.423.740	873.616.218
YAĞLI TOHUMLAR	86.008.421	1.425.656.322
TOPLAM	***1.130.186.280***	***9.572.194.856***

1 OCAK - 31 ARALIK 2023

	Miktar(kg./lt/adet)	Tutar(TL)
BAKLİYAT VE MAMÜLLERİ	6.099.028	217.642.386
BİTKİSEL YAĞLAR	484.972	68.324.898
KOTASYON DIŞI ÜRÜNLER	659.042.275	7.626.797.047
HAM DERİLER VE BAĞIRSAKLAR	1.132.514	4.036.850
HAYVANSAL YAĞLAR	1.080	137.062
HUBUBAT .	468.860.268	2.566.086.209
HUBUBAT MAMÜLLERİ	7.241.203	35.828.579
KASAPLIK CANLI HAYVANLAR	93.775	1.375.130.094
KURU MEYVELER	16.212.246	675.280.393
MEYVE ÇEKİRDEKLERİ	3.224	41.912
ORMAN MAHSÜLLERİ	2.346.915	44.991.600
TEKSTİL HAMMADDELERİ	34.782.741	822.181.642
YAĞLI TOHUMLAR	58.970.873	2.010.029.627
TOPLAM	***1.255.271.113***	***15.446.508.301***

1 OCAK - 31 ARALIK 2022-23 DEĞİŞİM

	Miktar(kg./lt/adet)	Tutar(TL)
BAKLİYAT VE MAMÜLLERİ	-299.193	83.150.189
BİTKİSEL YAĞLAR	480.722	68.172.908
KOTASYON DIŞI ÜRÜNLER	31.433.755	3.614.859.442
HAM DERİLER VE BAĞIRSAKLAR	723.264	-1.729.165
HAYVANSAL YAĞLAR	-1.596	-24.644
HUBUBAT .	131.514.954	743.736.608
HUBUBAT MAMÜLLERİ	3.631.460	13.759.208
KASAPLIK CANLI HAYVANLAR	-9.361	741.679.202
KURU MEYVELER	-6.330.527	74.961.571
MEYVE ÇEKİRDEKLERİ	-153.678	-1.531.915
ORMAN MAHSÜLLERİ	-1.226.420	4.341.311
TEKSTİL HAMMADDELERİ	-7.640.999	-51.434.576
YAĞLI TOHUMLAR	-27.037.548	584.373.305
TOPLAM	***125.084.833***	***5.874.313.444***

1 OCAK - 31 ARALIK 2022-23 DEĞİŞİM ORANI

	Miktar(kg./lt/adet)	Tutar(TL)
BAKLİYAT VE MAMÜLLERİ	-5%	62%
BİTKİSEL YAĞLAR	11311%	44854%
KOTASYON DIŞI ÜRÜNLER	5%	90%
HAM DERİLER VE BAĞIRSAKLAR	177%	-30%
HAYVANSAL YAĞLAR	-60%	-15%
HUBUBAT .	39%	41%
HUBUBAT MAMÜLLERİ	101%	62%
KASAPLIK CANLI HAYVANLAR	-9%	117%
KURU MEYVELER	-28%	12%
MEYVE ÇEKİRDEKLERİ	-98%	-97%
ORMAN MAHSÜLLERİ	-34%	11%
TEKSTİL HAMMADDELERİ	-18%	-6%
YAĞLI TOHUMLAR	-31%	41%
TOPLAM	***11%***	***61%***

ARPA

İŞLEM MİKTARI TON	2021 ARALIK	2022 ARALIK		2023 ARALIK	
MTS	490 TON	93%	946 TON	86%	1.765 TON
TTS	1.224 TON	-40%	740 TON	30%	961 TON

EN AZ FİYAT	2021 ARALIK	2022 ARALIK		2023 ARALIK	
MTS	2,40 TL	108%	5,00 TL	-2%	4,90 TL
TTS	3,08 TL	99%	6,12 TL	-18%	5,00 TL

EN ÇOK FİYAT	2021 ARALIK	2022 ARALIK		2023 ARALIK	
MTS	5,54 TL	19%	6,60 TL	23%	8,13 TL
TTS	3,50 TL	89%	6,60 TL	10%	7,25 TL

ORTALAMA FİYAT	2021 ARALIK	2022 ARALIK		2023 ARALIK	
MTS	3,04 TL	96%	5,94 TL	10%	6,55 TL
TTS	3,10 TL	105%	6,37 TL	-2%	6,27 TL

AYLIK ARPA FİYAT TRENDİ(TL)

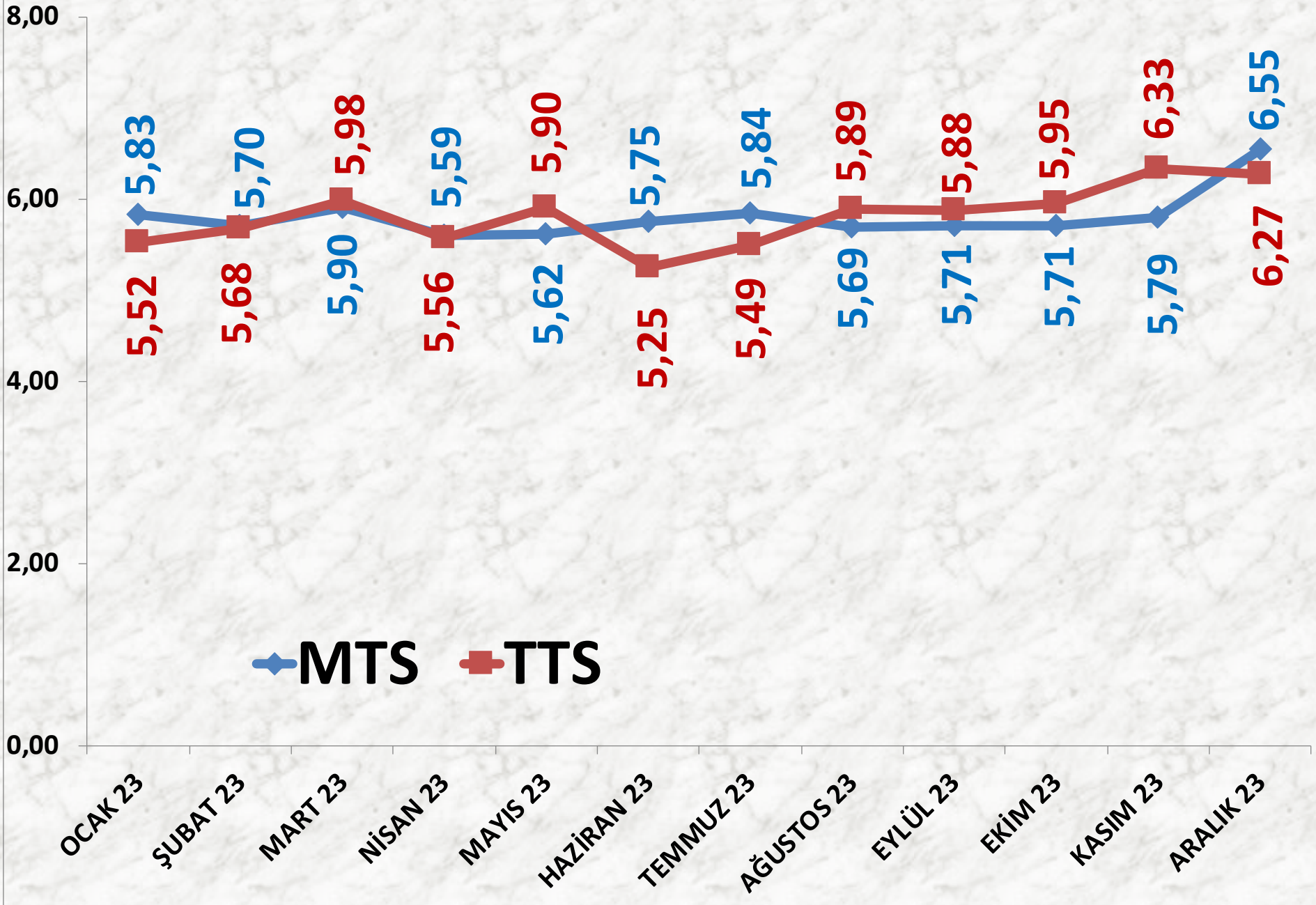

AYLIK ARPA İŞLEM MİKTARI (TON)

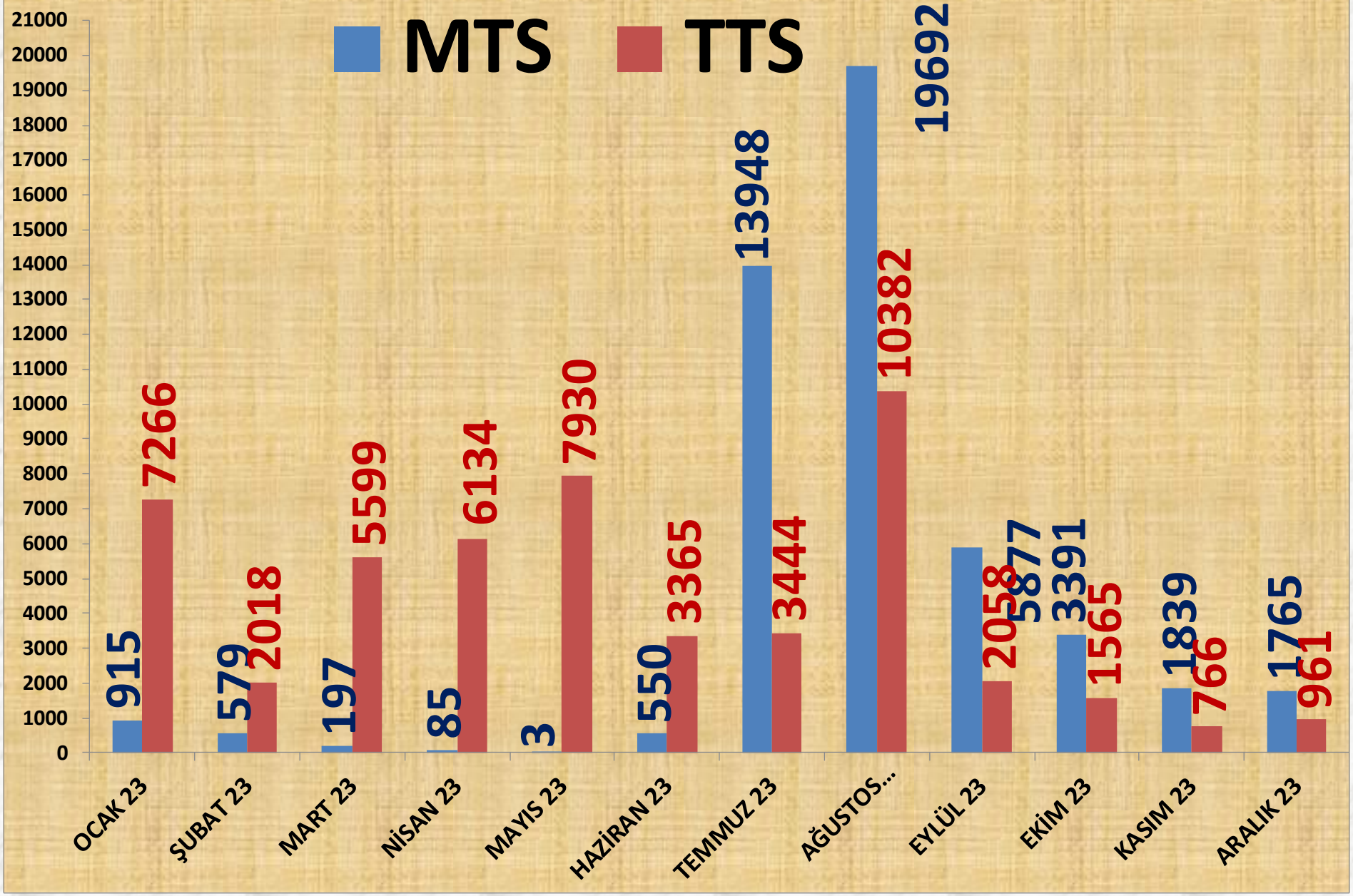

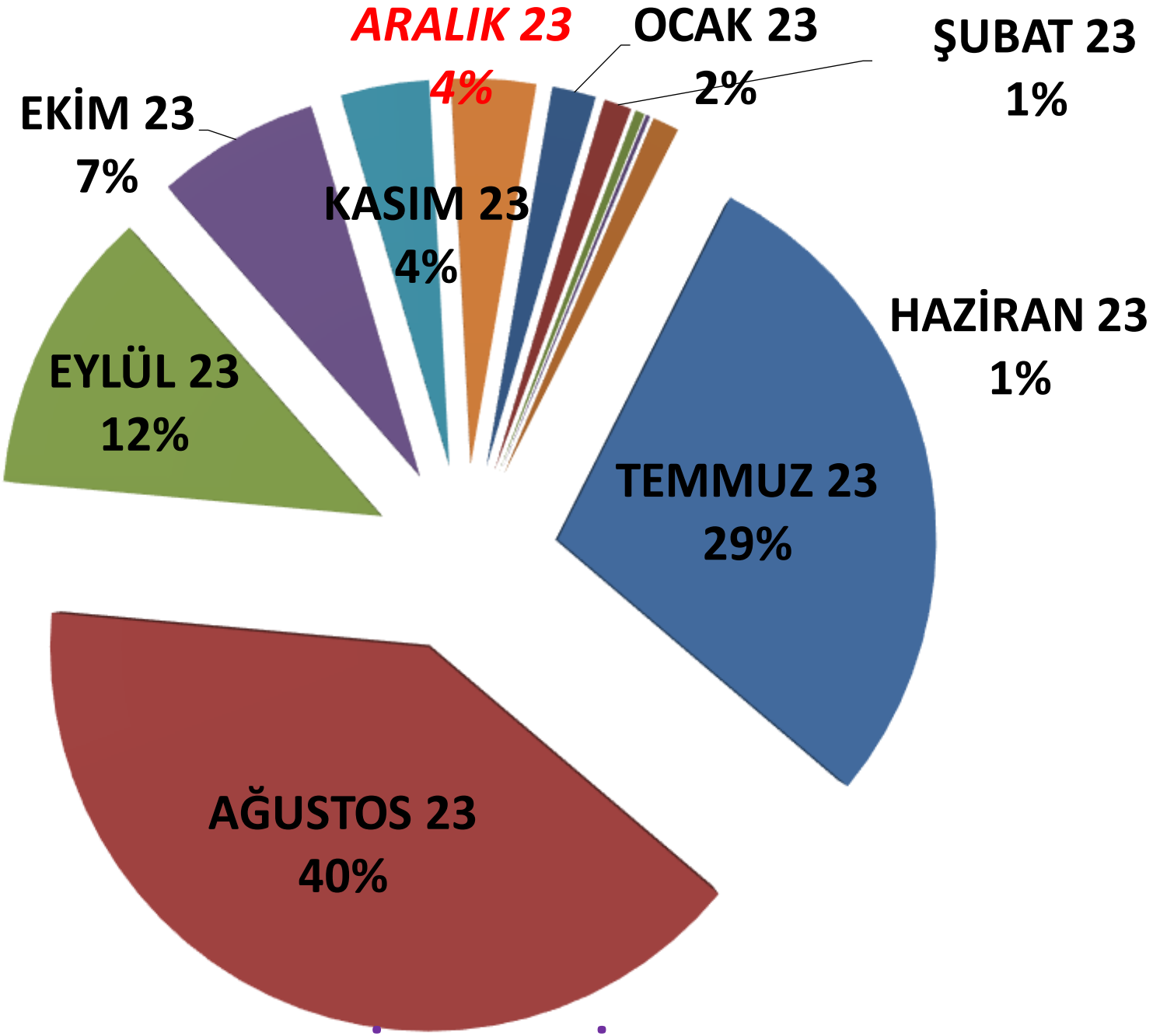

AYLIK ARPA MTS İŞLEM MİKTARI ORANLARI

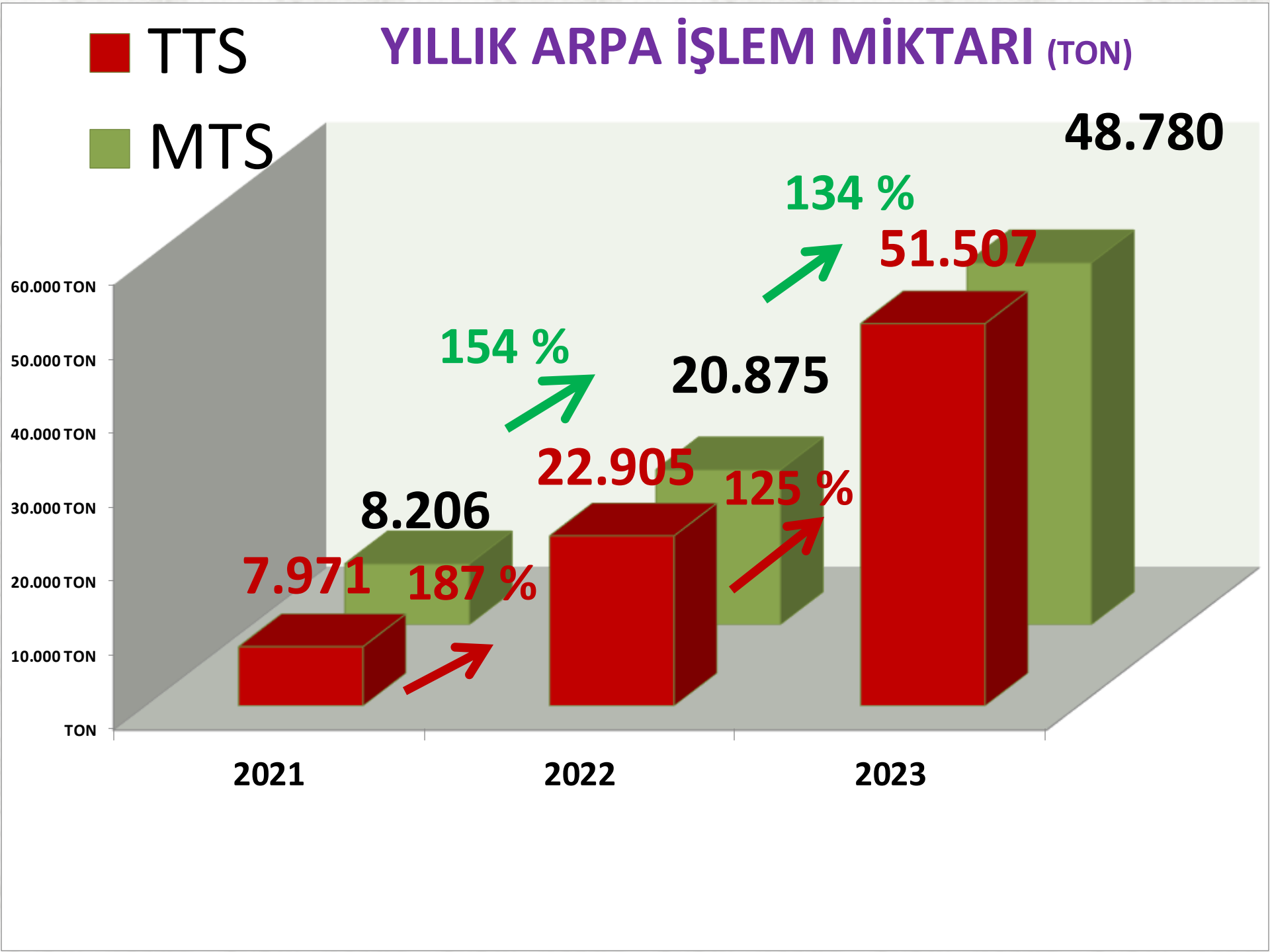
TTS
MTS
YILLIK ARPA İŞLEM MİKTARI (TON)
48.780
134 %
51.507
154 %
20.875
22.905
125 %
8.206
7.971
187 %
60.000 TON
50.000 TON
40.000 TON
30.000 TON
20.000 TON
10.000 TON
TON
2021
2022
2023

ARALIK AYLARI ARPA FİYAT TRENDİ (TL)

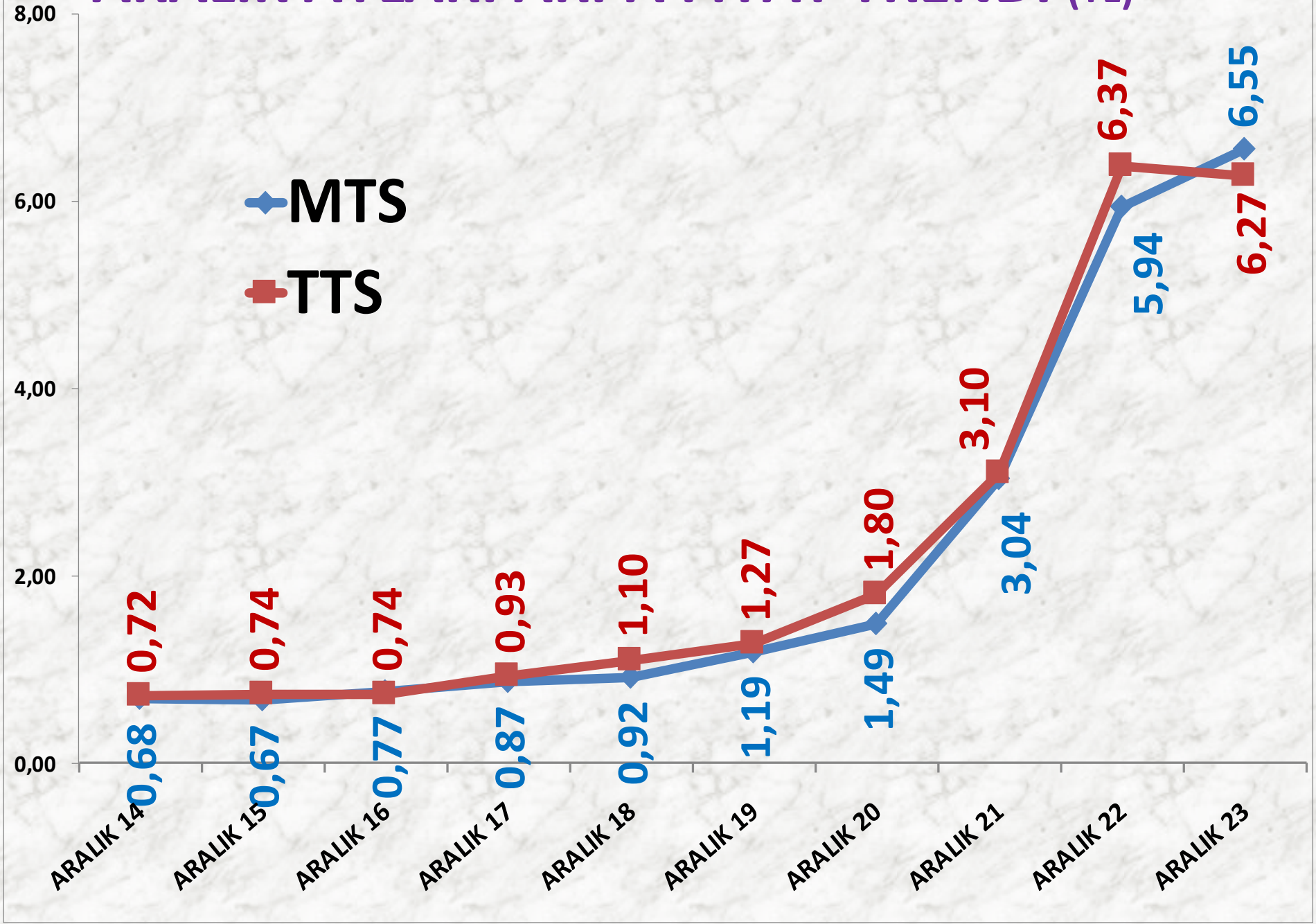

BUĞDAY

İŞLEM MİKTARI TON	2021 ARALIK	2022 ARALIK		2023 ARALIK	
MTS	490 TON	93%	946 TON	86%	1.765 TON
TTS	1.224 TON	-40%	740 TON	30%	961 TON

EN AZ FİYAT	2021 ARALIK	2022 ARALIK		2023 ARALIK	
MTS	2,20 TL	152%	5,54 TL	-12%	4,90 TL
TTS	2,56 TL	170%	6,90 TL	-22%	5,40 TL

EN ÇOK FİYAT	2021 ARALIK	2022 ARALIK		2023 ARALIK	
MTS	5,00 TL	66%	8,30 TL	18%	9,81 TL
TTS	5,25 TL	58%	8,30 TL	19%	9,85 TL

ORTALAMA FİYAT	2021 ARALIK	2022 ARALIK		2023 ARALIK	
MTS	3,36 TL	106%	6,94 TL	9%	7,60 TL
TTS	3,28 TL	160%	8,53 TL	-17%	7,08 TL

AYLIK BUĞDAY FİYAT TRENDİ(TL)

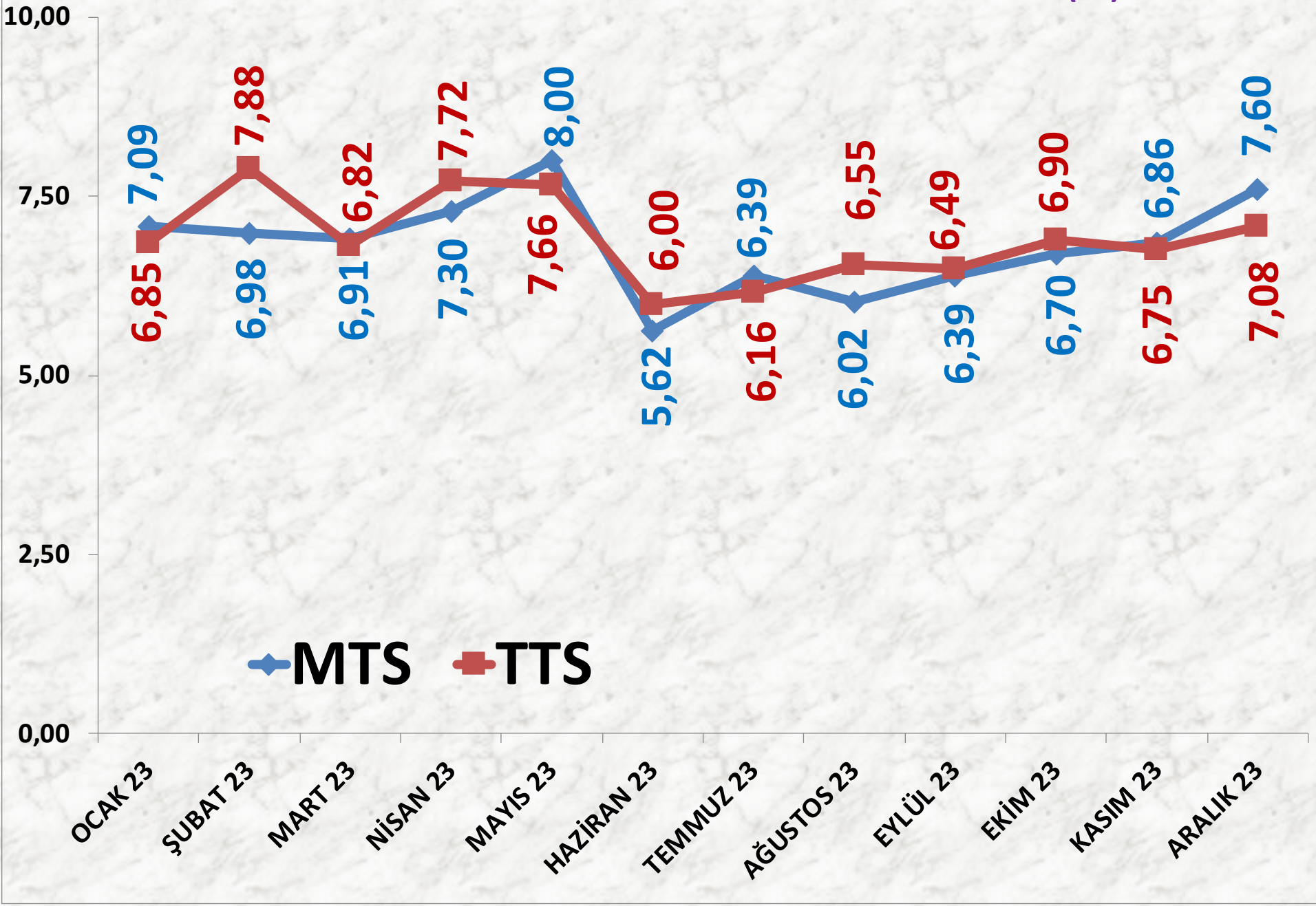

AYLIK BUĞDAY İŞLEM MİKTARI (TON)

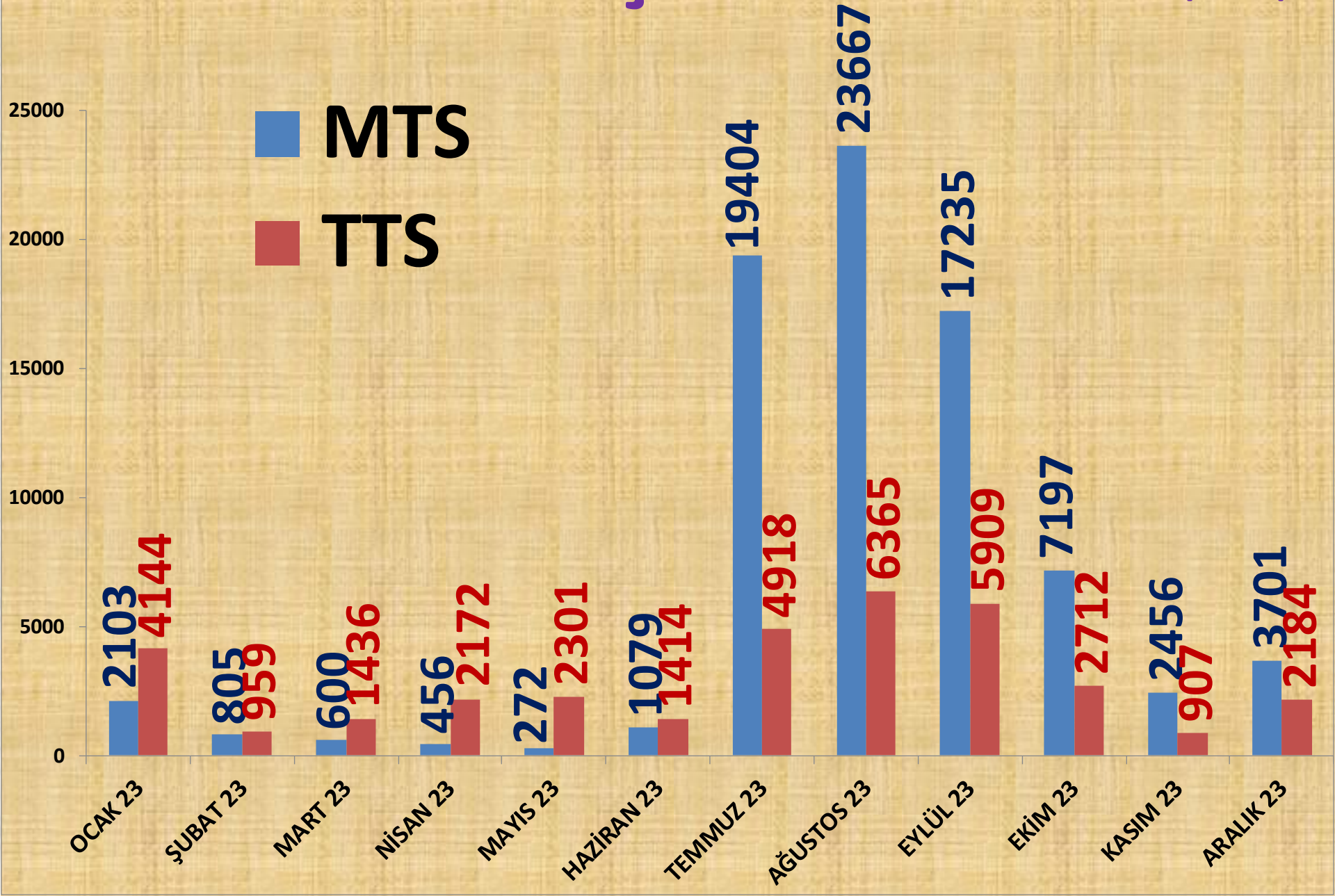

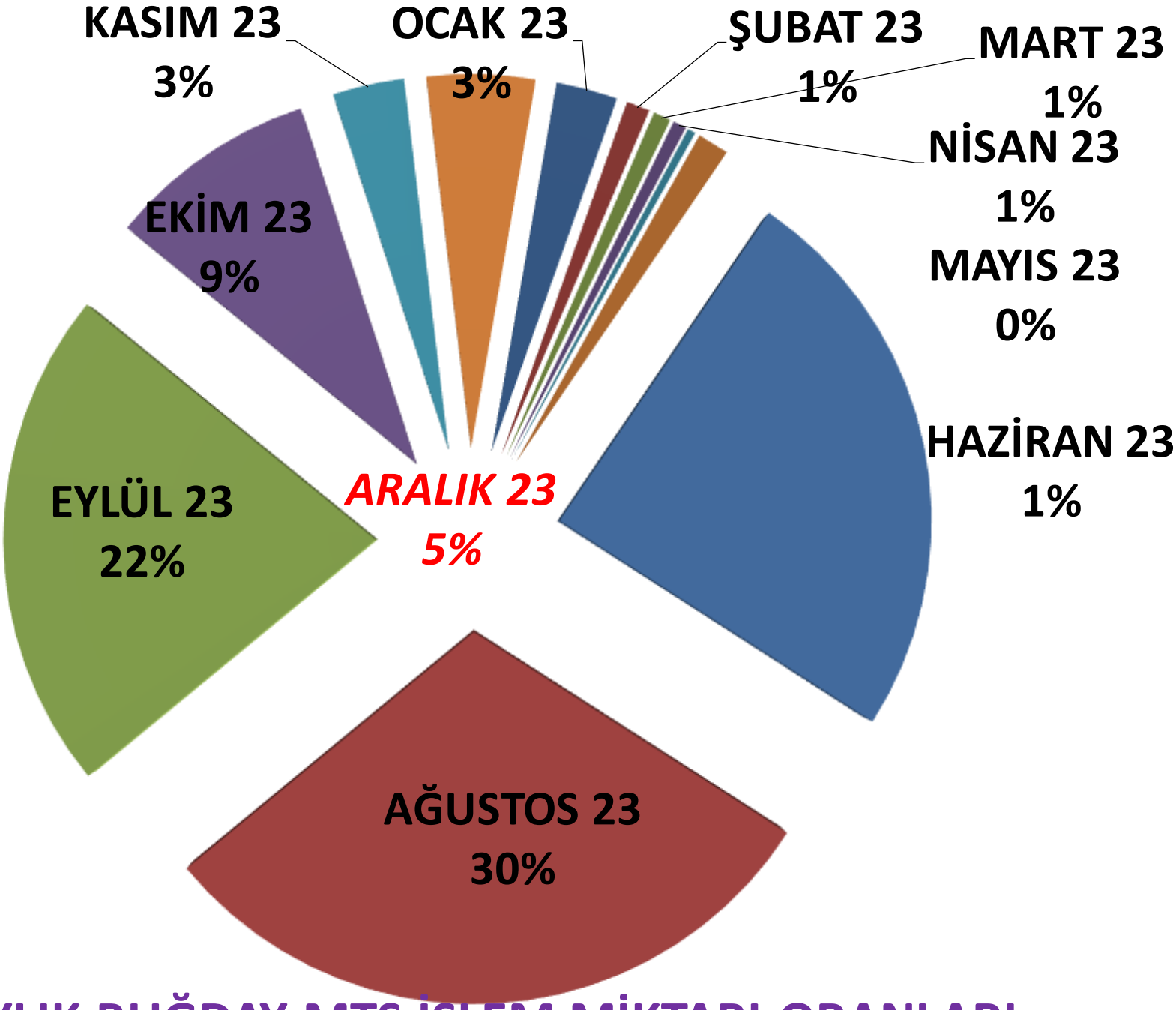

AYLIK BUĞDAY MTS İŞLEM MİKTARI ORANLARI

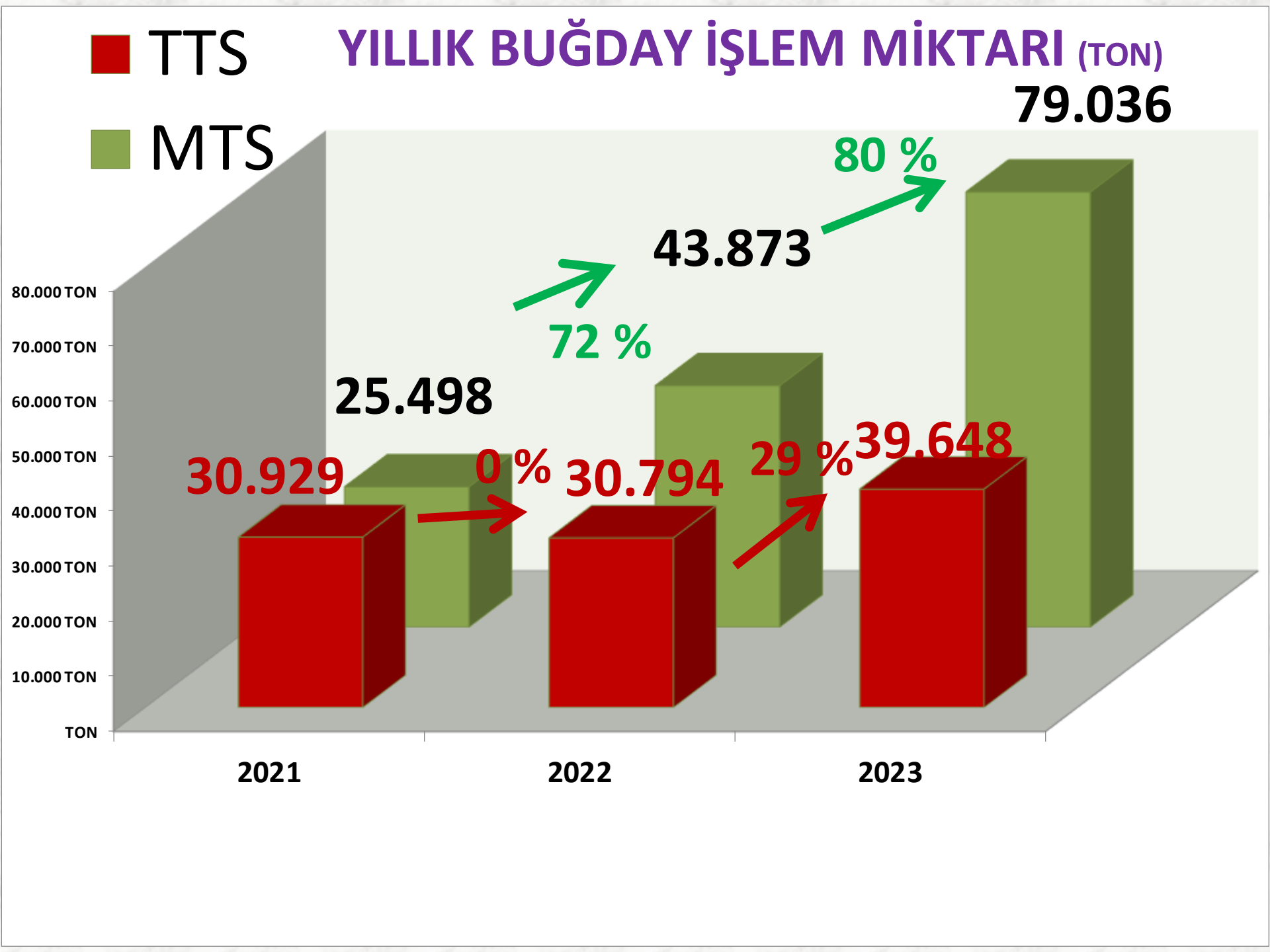
YILLIK BUĞDAY İŞLEM MİKTARI (TON)
TTS
MTS
80.000 TON
70.000 TON
60.000 TON
50.000 TON
40.000 TON
30.000 TON
20.000 TON
10.000 TON
TON
30.929
25.498
0 %
30.794
72 %
43.873
29 %
39.648
80 %
79.036
2021
2022
2023

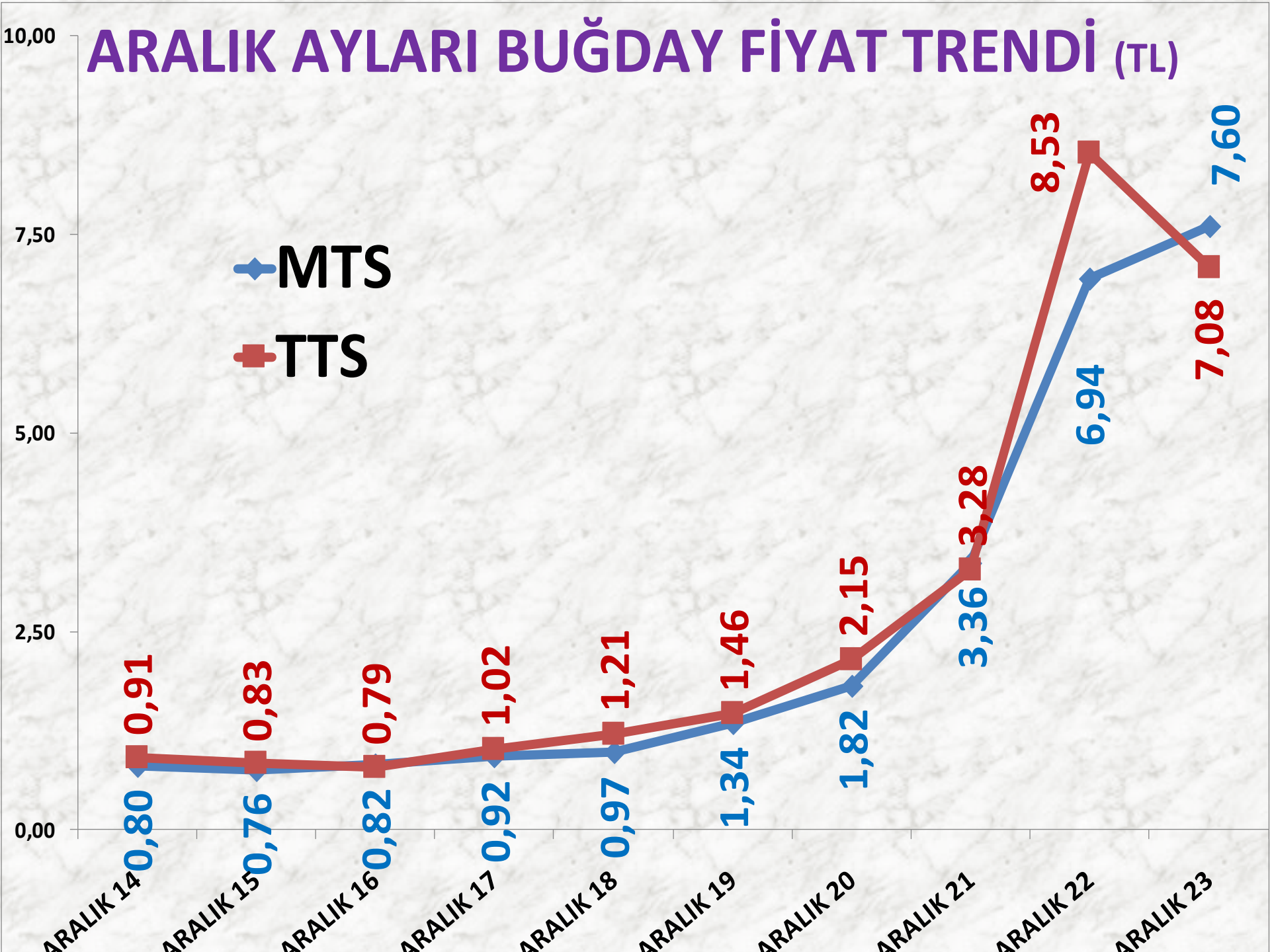
ARALIK AYLARI BUĞDAY FİYAT TRENDİ (TL)
10,00
7,50
5,00
2,50
0,00
MTS
TTS
0,80
0,91
0,76
0,83
0,82
0,79
0,92
1,02
0,97
1,21
1,34
1,46
1,82
2,15
3,36
3,28
6,94
8,53
7,60
7,08
ARALIK 14
ARALIK 15
ARALIK 16
ARALIK 17
ARALIK 18
ARALIK 19
ARALIK 20
ARALIK 21
ARALIK 22
ARALIK 23

MISIR DANE

İŞLEM MİKTARI TON	2021 ARALIK	2022 ARALIK		2023 ARALIK	
MTS	18.478 TON	91%	35.213 TON	-12%	31.104 TON
TTS	12.655 TON	104%	25.840 TON	-3%	25.129 TON

EN AZ FİYAT	2021 ARALIK	2022 ARALIK		2023 ARALIK	
MTS	2,00 TL	144%	4,88 TL	2%	5,00 TL
TTS	2,20 TL	105%	4,50 TL	7%	4,83 TL

EN ÇOK FİYAT	2021 ARALIK	2022 ARALIK		2023 ARALIK	
MTS	3,99 TL	75%	7,00 TL	-11%	6,20 TL
TTS	4,20 TL	76%	7,41 TL	16%	8,60 TL

ORTALAMA FİYAT	2021 ARALIK	2022 ARALIK		2023 ARALIK	
MTS	2,96 TL	85%	5,47 TL	2%	5,61 TL
TTS	2,95 TL	91%	5,63 TL	10%	6,21 TL

AYLIK MISIR DANE FİYAT TRENDİ(TL)

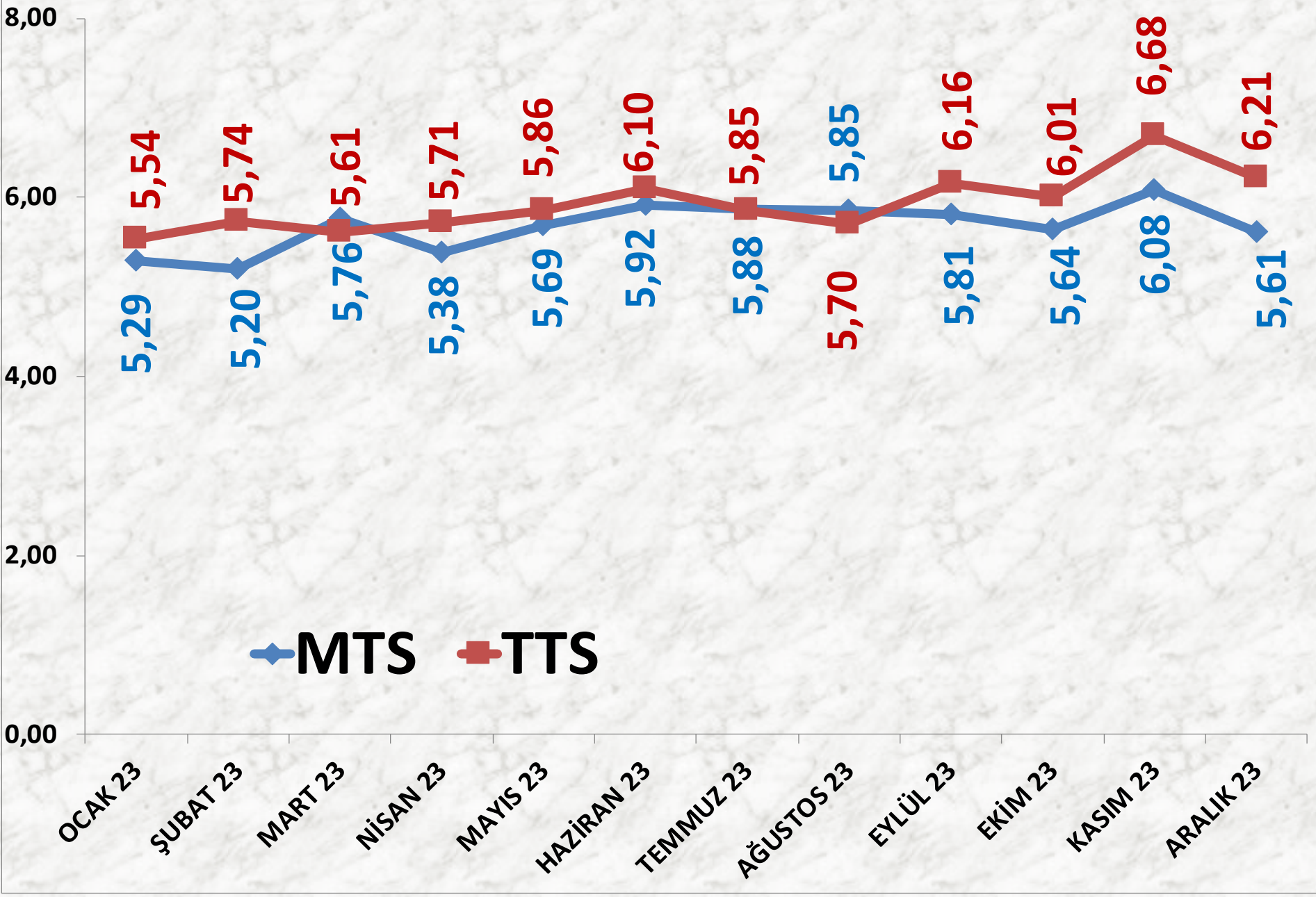

AYLIK MISIR DANE İŞLEM MİKTARI (TON)

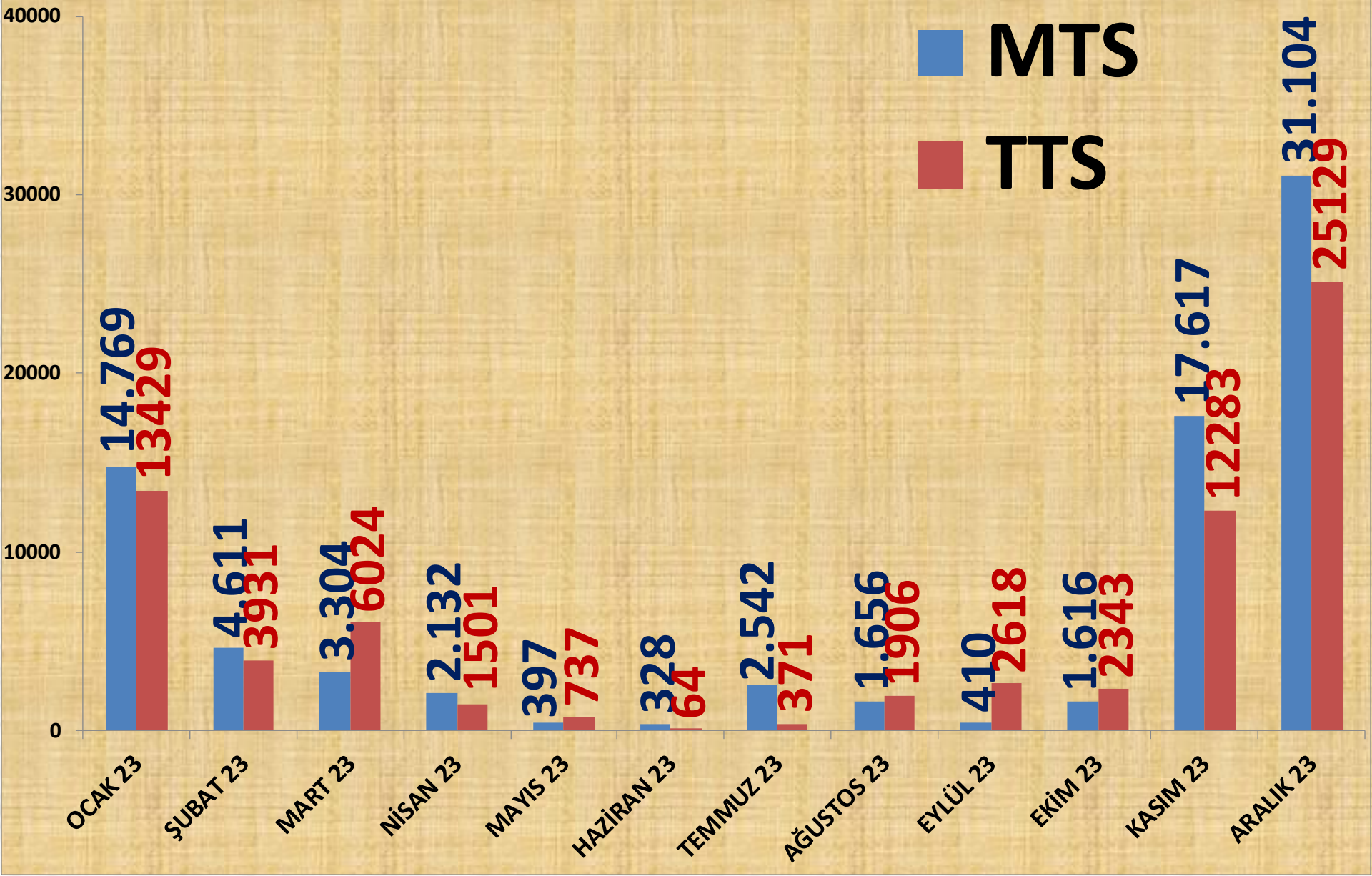

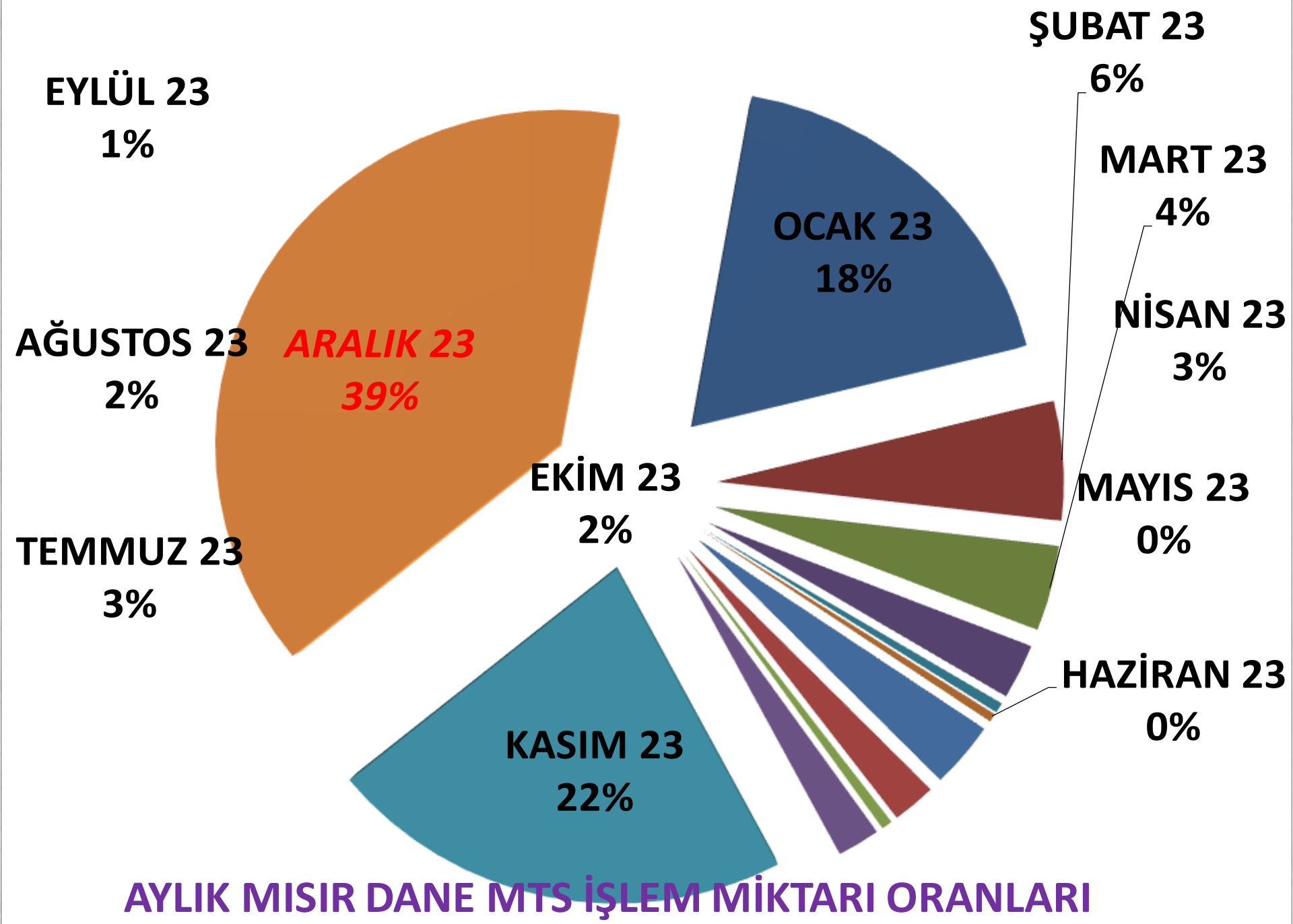
ŞUBAT 23
6%
EYLÜL 23
1%
MART 23
4%
OCAK 23
18%
NİSAN 23
3%
AĞUSTOS 23
2%
ARALIK 23
39%
EKİM 23
2%
MAYIS 23
0%
TEMMUZ 23
3%
HAZİRAN 23
0%
KASIM 23
22%
AYLIK MISIR DANE MTS İŞLEM MİKTARI ORANLARI

YILLIK MISIR DANE İŞLEM MİKTARI (TON)

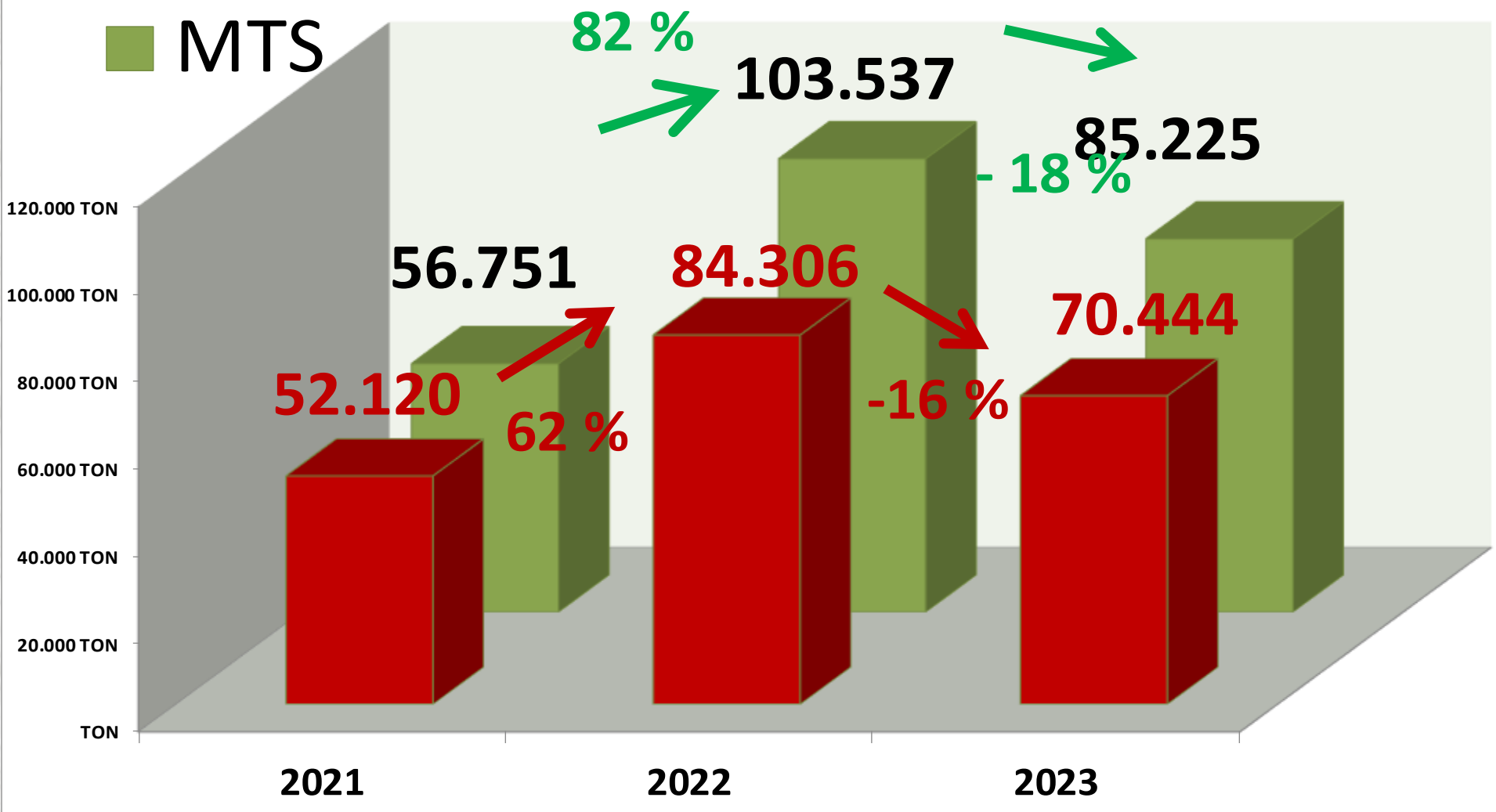

ARALIK AYLARI MISIR DANE FİYAT TRENDİ (TL)

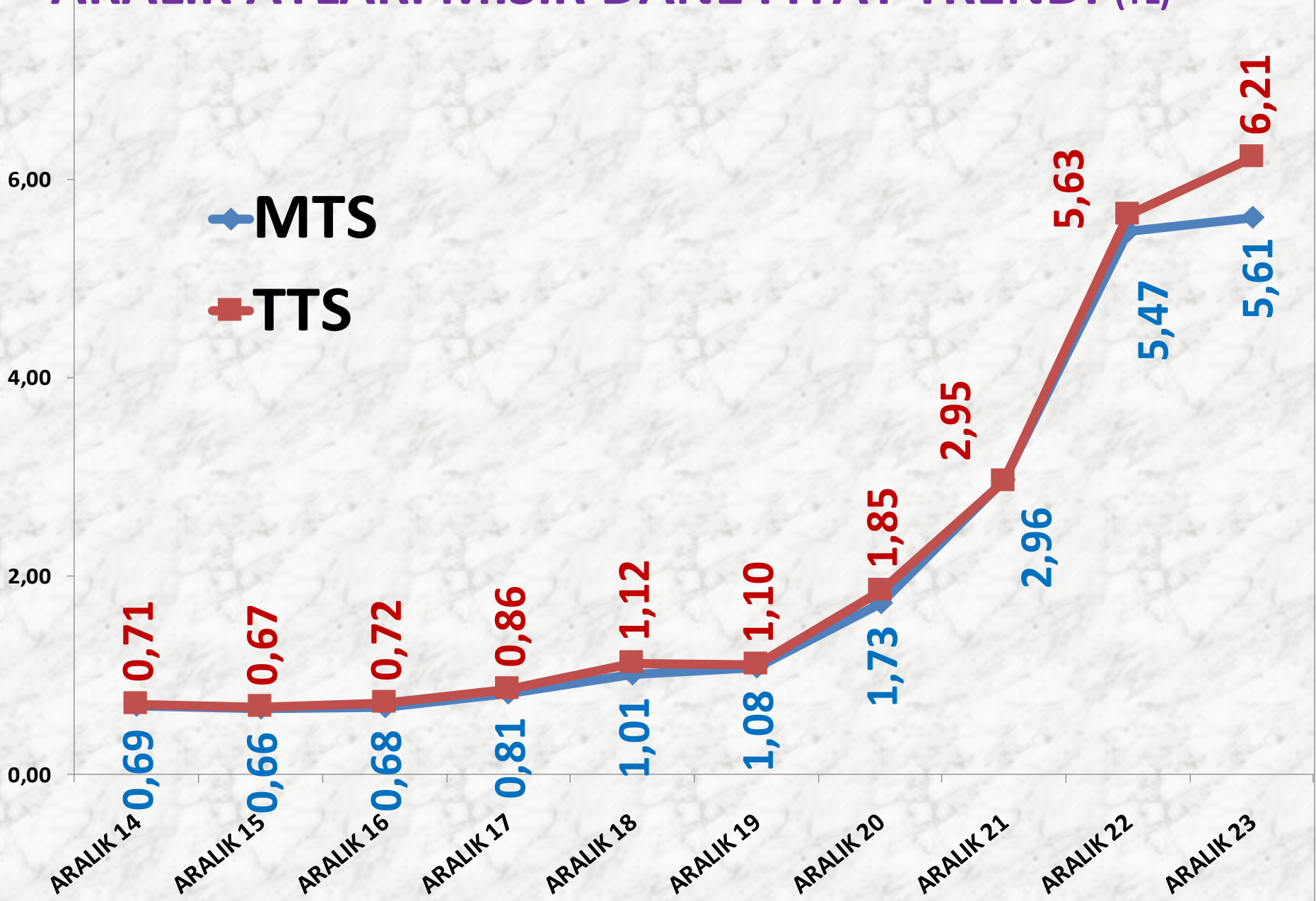

NOHUT

İŞLEM MİKTARI TON	2021 ARALIK	2022 ARALIK		2023 ARALIK	
MTS	438 TON	58%	692 TON	-17%	577 TON
TTS	299 TON	-78%	67 TON	164%	175 TON

EN AZ FİYAT	2021 ARALIK	2022 ARALIK		2023 ARALIK	
MTS	8,13 TL	158%	21,00 TL	12%	23,62 TL
TTS	8,00 TL	158%	20,65 TL	-13%	18,00 TL

EN ÇOK FİYAT	2021 ŞUBAT	2022 MART		2023 MART	
MTS	12,16 TL	106%	25,00 TL	51%	37,79 TL
TTS	7,50 TL	100%	15,00 TL	103%	30,50 TL

ORTALAMA FİYAT	2021 ARALIK	2022 ARALIK		2023 ARALIK	
MTS	14,84 TL	99%	29,49 TL	48%	43,66 TL
TTS	10,95 TL	92%	20,97 TL	67%	34,98 TL

NOHUT DOĞAL

İŞLEM MİKTARI TON	2021 ARALIK	2022 ARALIK		2023 ARALIK	
MTS	161 TON	136%	380 TON	-77%	86 TON
TTS	235 TON	-86%	32 TON	-	0

EN AZ FİYAT	2021 ARALIK	2022 ARALIK		2023 ARALIK	
MTS	8,13 TL	158%	21,00 TL	12%	23,62 TL
TTS	8,00 TL	158%	20,65 TL	-	-

EN ÇOK FİYAT	2021 ARALIK	2022 ARALIK		2023 ARALIK	
MTS	13,38 TL	124%	30,00 TL	0%	30,00 TL
TTS	11,00 TL	90%	20,91 TL	-	-

ORTALAMA FİYAT	2021 ARALIK	2022 ARALIK		2023 ARALIK	
MTS	10,78 TL	153%	27,24 TL	-10%	24,40 TL
TTS	10,28 TL	104%	20,97 TL	-	-

NOHUT - ELENMİŞ

İŞLEM MİKTARI TON	2021 ARALIK	2022 ARALIK		2023 ARALIK	
MTS	277 TON	2%	283 TON	73%	491 TON
TTS	48 TON	-100%	0	-	164 TON

EN AZ FİYAT	2021 ARALIK	2022 ARALIK		2023 ARALIK	
MTS	15,00 TL	113%	32,00 TL	3%	32,95 TL
TTS	15,60 TL	-	-	-	33,25 TL

EN ÇOK FİYAT	2021 ARALIK	2022 ARALIK		2023 ARALIK	
MTS	18,37 TL	101%	37,00 TL	58%	58,53 TL
TTS	16,50 TL	-	-	-	39,00 TL

ORTALAMA FİYAT	2021 ARALIK	2022 ARALIK		2023 ARALIK	
MTS	17,21 TL	97%	33,97 TL	39%	47,05 TL
TTS	16,08 TL	-	-	-	36,13 TL

AYLIK NOHUT FİYAT TRENDİ(TL)

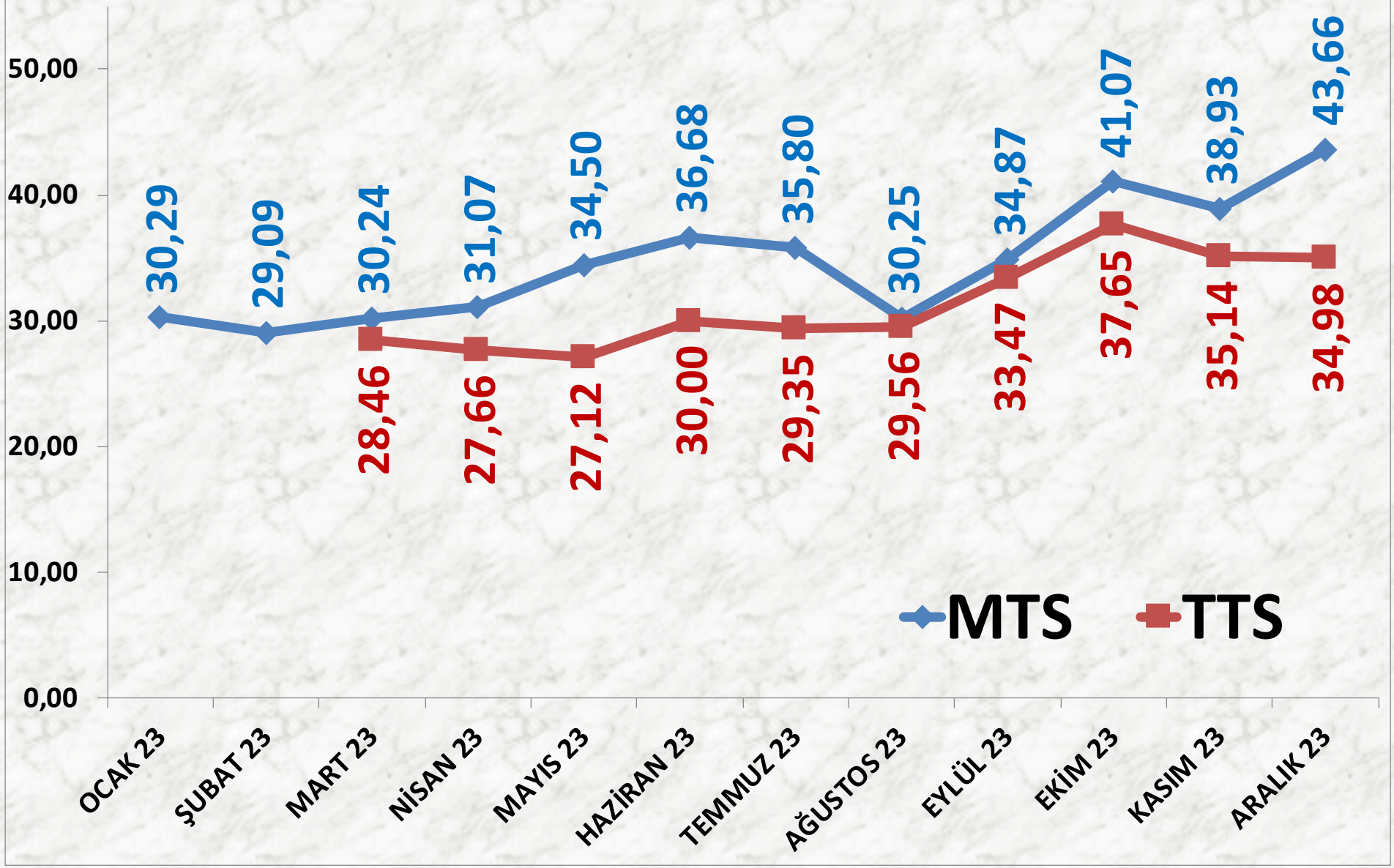

AYLIK NOHUT İŞLEM MİKTARI (TON)

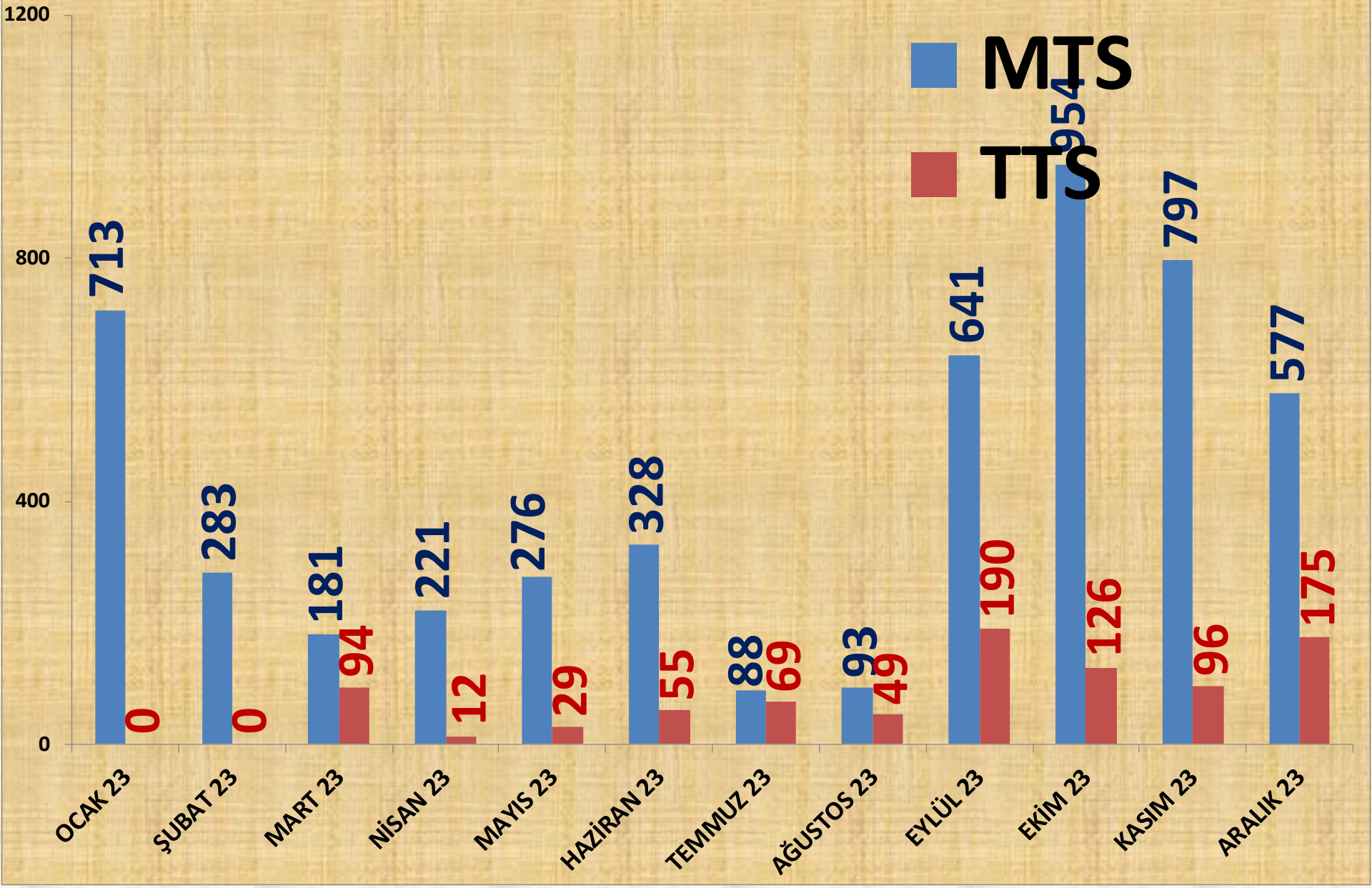

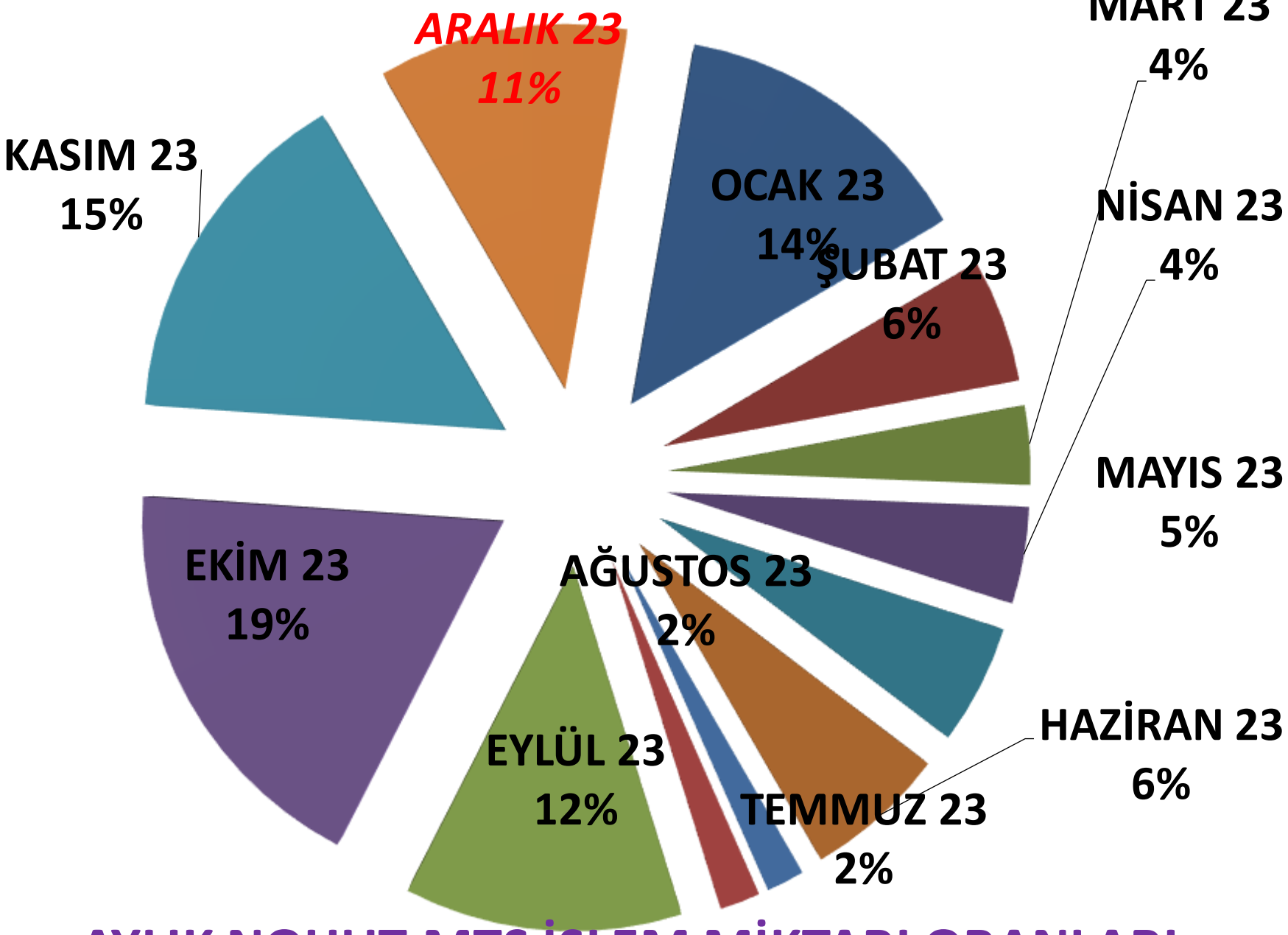

AYLIK NOHUT MTS İŞLEM MİKTARI ORANLARI

YILLIK NOHUT İŞLEM MİKTARI (TON)

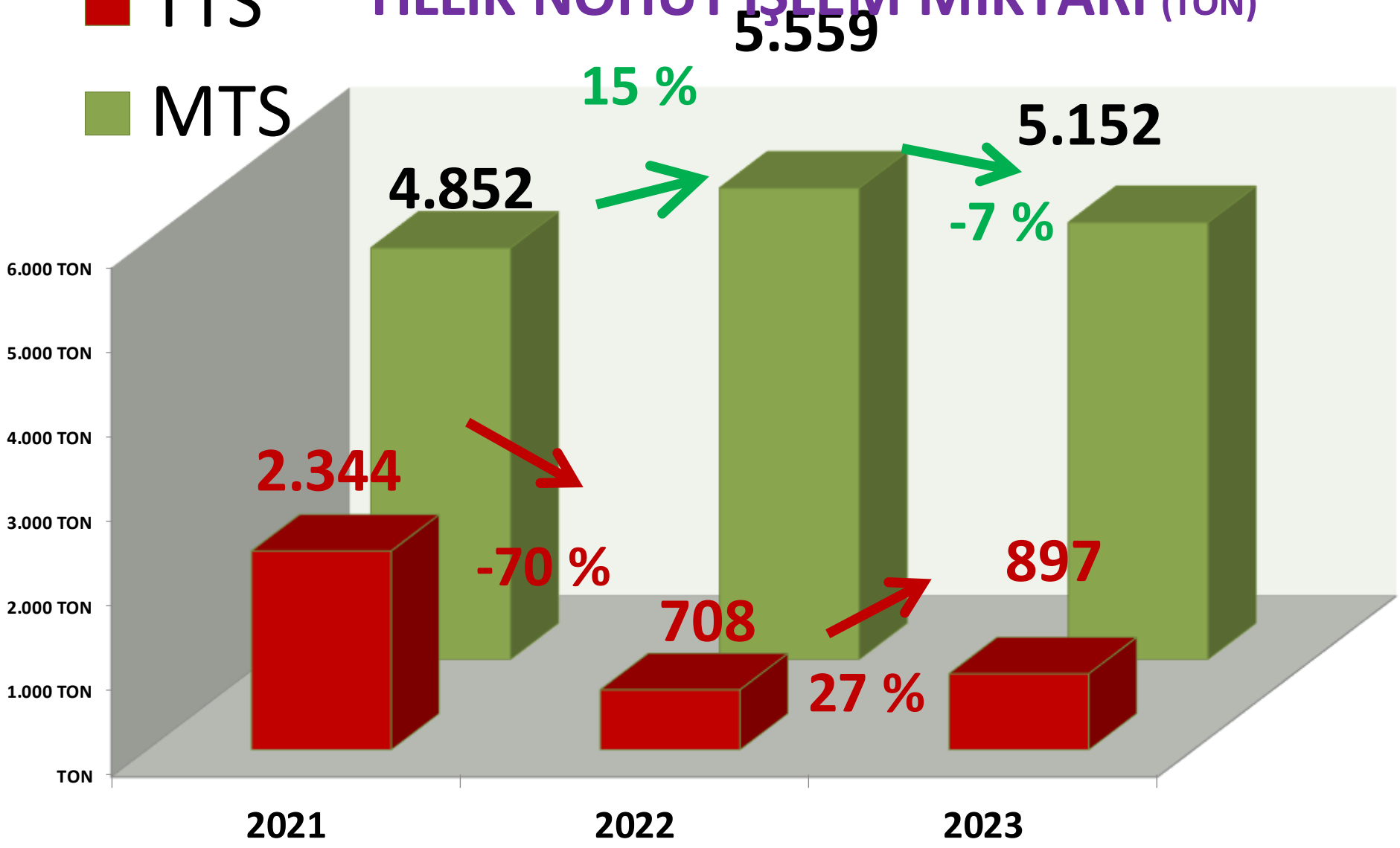

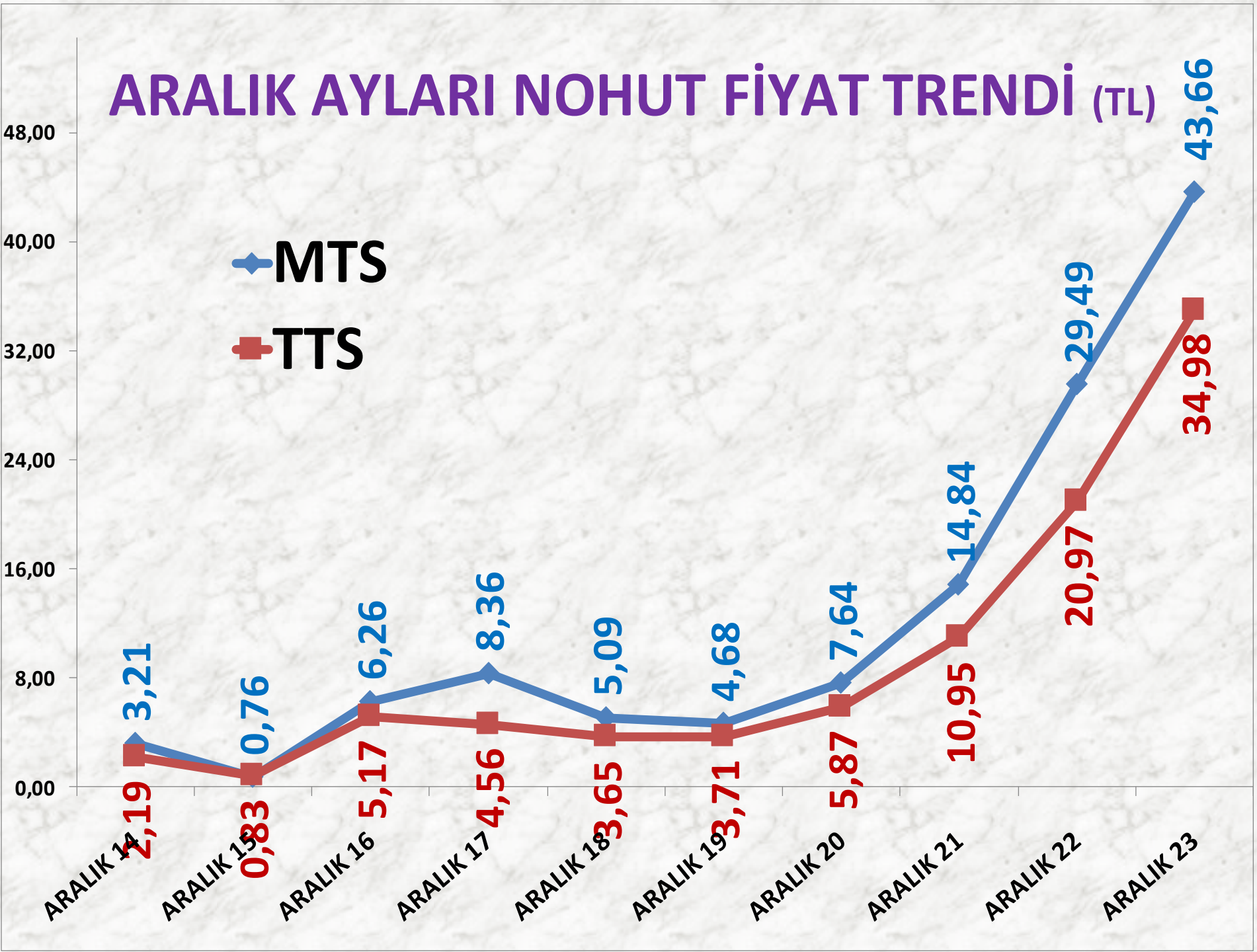
ARALIK AYLARI NOHUT FİYAT TRENDİ (TL)
MTS
TTS
48,00
40,00
32,00
24,00
16,00
8,00
0,00
3,21
0,76
6,26
8,36
5,09
4,68
7,64
14,84
29,49
43,66
2,19
0,83
5,17
4,56
3,65
3,71
5,87
10,95
20,97
34,98
ARALIK 14
ARALIK 15
ARALIK 16
ARALIK 17
ARALIK 18
ARALIK 19
ARALIK 20
ARALIK 21
ARALIK 22
ARALIK 23

BEYAZ LEBLEBİ

LEBLEBİ BEYAZ 8,50 mm

İŞLEM MİKTARI TON	2021 ARALIK	2022 ARALIK		2023 ARALIK	
TTS	12 TON	-	TON	-	0

LEBLEBİ BEYAZ 9 mm

İŞLEM MİKTARI TON	2021 ARALIK	2022 ARALIK		2023 ARALIK	
TTS	48 TON	145%	118 TON	74%	206 TON

BEYAZ LEBLEBİ

LEBLEBİ BEYAZ 9 + 9,50 mm

İŞLEM MİKTARI TON	2021 ARALIK	2022 ARALIK		2023 ARALIK	
TTS	75 TON	-82%	14 TON	617%	99 TON

LEBLEBİ ELENTİ (Beyaz)

İŞLEM MİKTARI TON	2021 ARALIK	2022 ARALIK		2023 ARALIK	
TTS	5 TON	154%	12 TON	-50%	6 TON

LEBLEBİ BEYAZ TOPLAM

İŞLEM MİKTARI TON	2021 ARALIK	2022 ARALIK		2023 ARALIK	
TTS	*140 TON*	3%	*144 TON*	116%	*310 TON*

Leblebi Beyaz İşlem Miktarı (Ton)

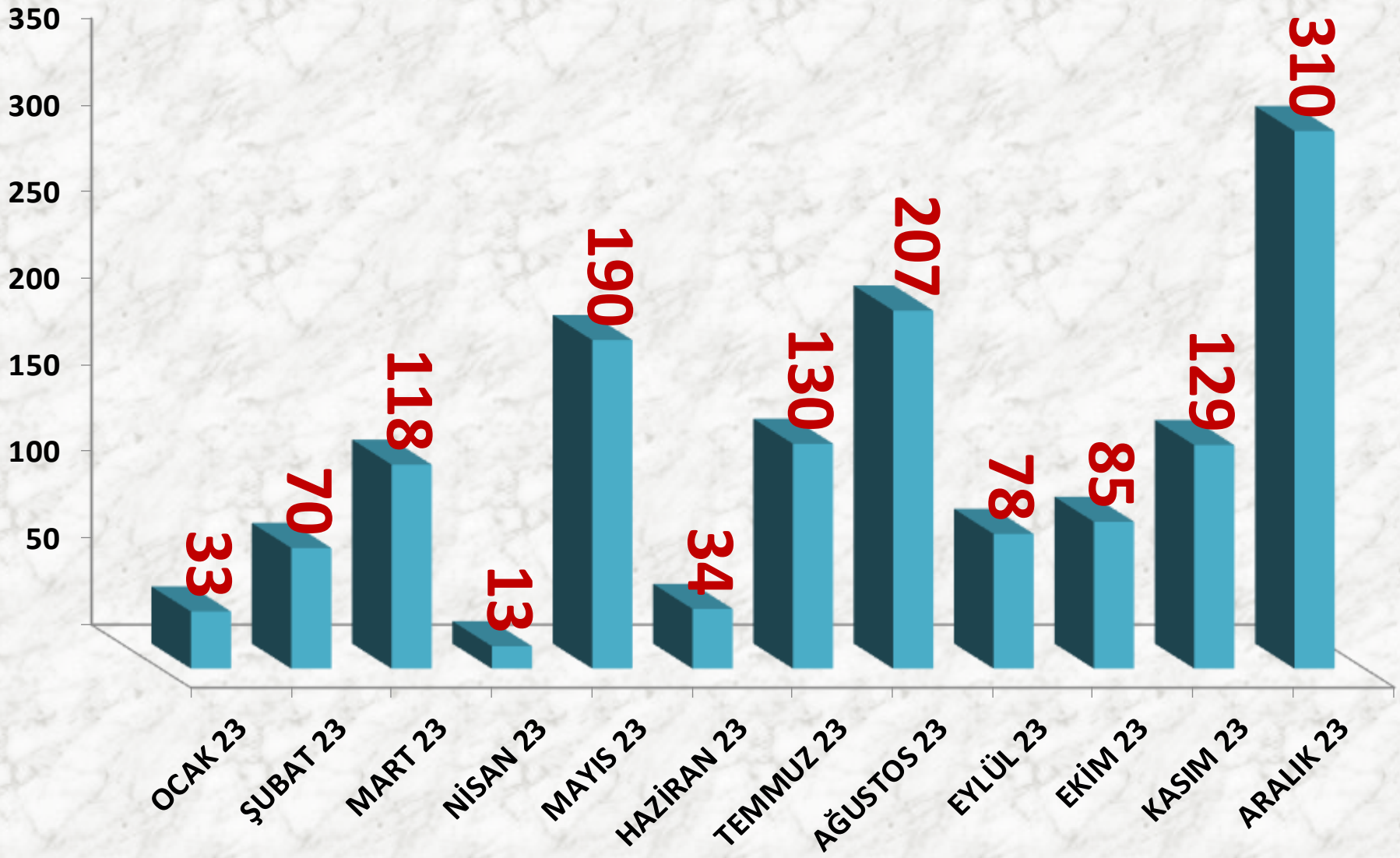

YILLIK TOPLAM BEYAZ LEBLEBİ İŞLEM MİKTARI (TON)

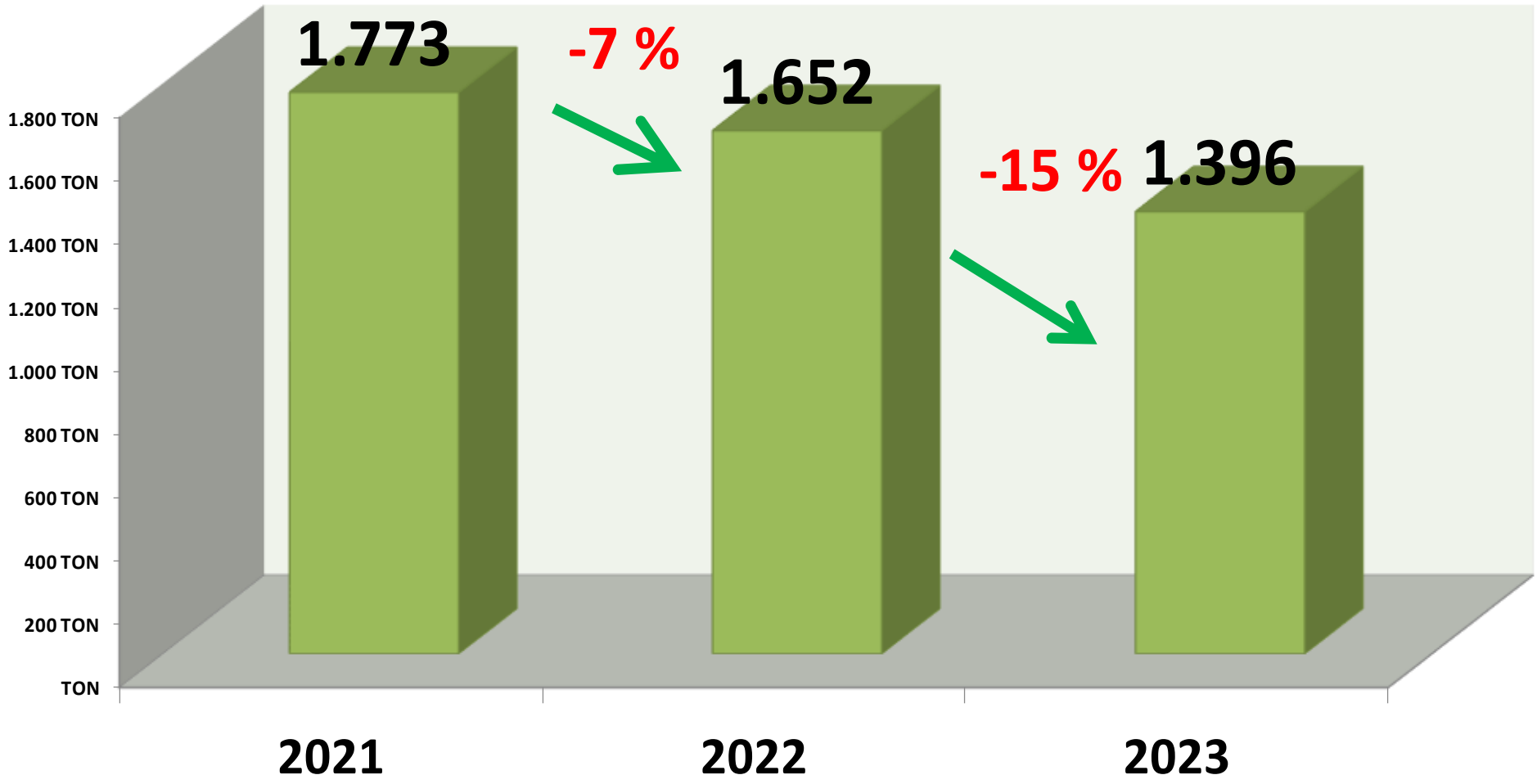

LEBLEBİ BEYAZ 8,50 mm FİYATLARI					
FİYAT	2021 ARALIK	2022 ARALIK		2023 ARALIK	
EN AZ	11,88 TL	-	-	-	-
EN ÇOK	15,00 TL	-	-	-	-
ORTALAMA	13,35 TL	-	-	-	-

LEBLEBİ BEYAZ 9 mm FİYATLARI					
FİYAT	2021 ARALIK	2022 ARALIK		2023 ARALIK	
EN AZ	22,52 TL	85%	41,58 TL	73%	72,00 TL
EN ÇOK	33,50 TL	73%	58,00 TL	55%	90,00 TL
ORTALAMA	24,33 TL	93%	46,86 TL	73%	81,04 TL

LEBLEBİ BEYAZ 9 + 9,50 mm FİYATLARI					
FİYAT	2021 ARALIK	2022 ARALIK		2023 ARALIK	
EN AZ	15,50 TL	124%	34,65 TL	96%	68,00 TL
EN ÇOK	19,00 TL	111%	40,00 TL	75%	70,00 TL
ORTALAMA	17,15 TL	122%	38,06 TL	80%	68,49 TL

LEBLEBİ ELENTİ (Beyaz) Fiyatları					
ORTALAMA FİYAT	2021 ARALIK	2022 ARALIK		2023 ARALIK	
	3,96 TL	207%	12,14 TL	-18%	10,00 TL

SARI LEBLEBİ

LEBLEBİ SARI 9 mm					
İŞLEM MİKT. TON	2021 ARALIK	2022 ARALIK		2023 ARALIK	
TTS	19 TON	-40%	11 TON	-94%	1 TON

LEBLEBİ SARI 9,50 mm					
İŞLEM MİKT. TON	2021 ARALIK	2022 ARALIK		2023 ARALIK	
TTS	52 TON	-58%	22 TON	251%	77 TON

LEBLEBİ SARI 9,75 mm					
İŞLEM MİKT. TON	2021 ARALIK	2022 ARALIK		2023 ARALIK	
TTS	209 TON	-63%	78 TON	-36%	50 TON

LEBLEBİ SARI 10 mm					
İŞLEM MİKT. TON	2021 ARALIK	2022 ARALIK		2023 ARALIK	
TTS	466 TON	-15%	395 TON	-35%	257 TON

LEBLEBİ KALBURALTI (SARI)					
İŞLEM MİKT. TON	2021 ARALIK	2022 ARALIK		2023 ARALIK	
TTS	22 TON	-100%	0	-	3 TON

LEBLEBİ SARI TOPLAM					
İŞLEM MİKT. TON	2021 ARALIK	2022 ARALIK		2023 ARALIK	
TTS	***767 TON***	-34%	***506 TON***	-23%	***388 TON***

Leblebi Sarı İşlem Miktarı (Ton)

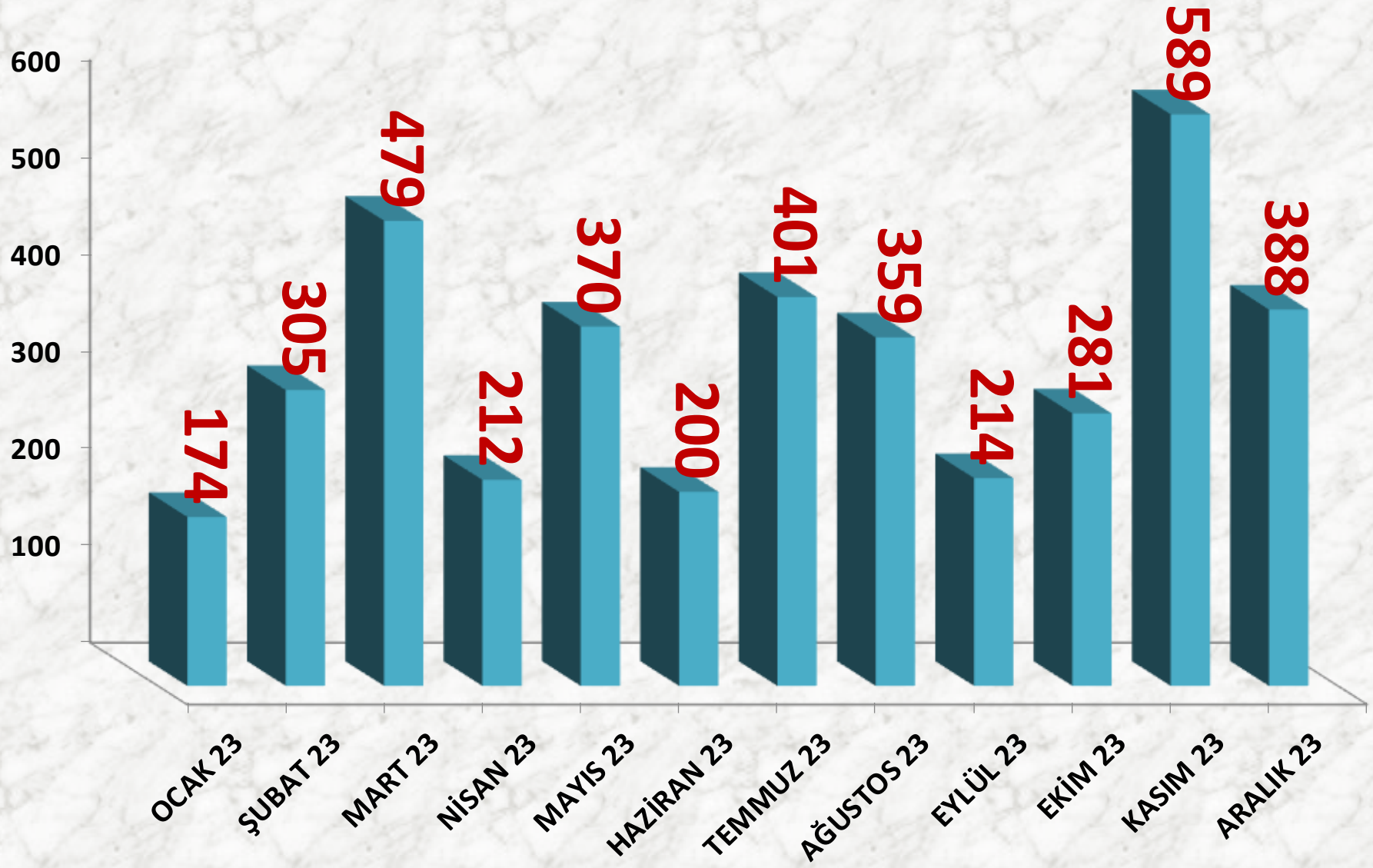

YILLIK TOPLAM SARI LEBLEBİ İŞLEM MİKTARI (TON)

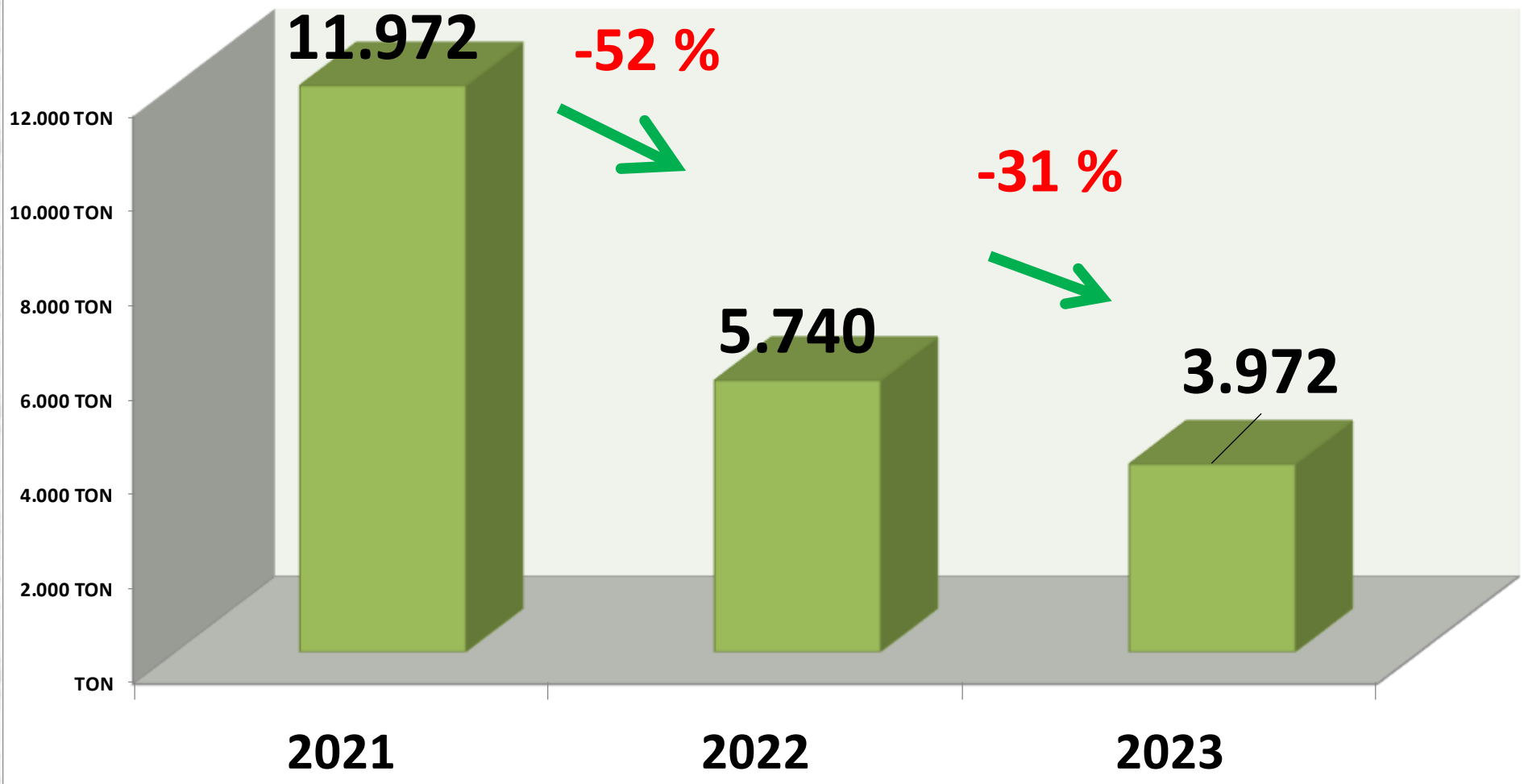

LEBLEBİ SARI 9 mm FİYATLARI

	2021 ARALIK	2022 ARALIK		2023 ARALIK	
EN AZ	9,00 TL	122%	20,00 TL	140%	48,00 TL
EN ÇOK	12,00 TL	150%	30,00 TL	60%	48,00 TL
ORTALAMA	11,02 TL	98%	21,84 TL	120%	48,00 TL

LEBLEBİ SARI 9,50 mm FİYATLARI

	2021 ARALIK	2022 ARALIK		2023 ARALIK	
EN AZ	13,00 TL	154%	33,00 TL	55%	51,00 TL
EN ÇOK	15,00 TL	120%	33,00 TL	79%	59,00 TL
ORTALAMA	14,59 TL	126%	33,00 TL	73%	57,22 TL

LEBLEBİ SARI 9,75 mm FİYATLARI

	2021 ARALIK	2022 ARALIK		2023 ARALIK	
EN AZ	15,10 TL	143%	36,75 TL	63%	60,00 TL
EN ÇOK	18,00 TL	122%	40,00 TL	61%	64,50 TL
ORTALAMA	16,92 TL	135%	39,73 TL	53%	60,80 TL

LEBLEBİ SARI 10 mm FİYATLARI					
	2021 ARALIK	2022 ARALIK		2023 ARALIK	
EN AZ	18,60 TL	121%	41,14 TL	58%	65,00 TL
EN ÇOK	34,00 TL	94%	66,00 TL	39%	92,00 TL
ORTALAMA	21,70 TL	128%	49,41 TL	50%	74,09 TL

LEBLEBİ KALBURALTI (SARI) FİYATLARI					
	2021 ARALIK	2022 ARALIK		2023 ARALIK	
ORTALAMA FİYAT	6,00 TL	-	-	-	18,00 TL

YILLIK YURTİÇİ TOPLAM LEBLEBİ İŞLEM MİKTARI

MİKTAR	2021	2022		2023	
SARI	11.972 TON	-52%	5.740 TON	-31%	3.972 TON
BEYAZ	1.773 TON	-7%	1.652 TON	-15%	1.396 TON
KAPL.+KIRIK	3.046 TON	-26%	2.267 TON	-8%	2.077 TON
LEBLEBİ TOPLAM	16.791 TON	-42%	9.659 TON	-23%	7.445 TON

YILLIK TOPLAM TTS LEBLEBİ TESCİLİ

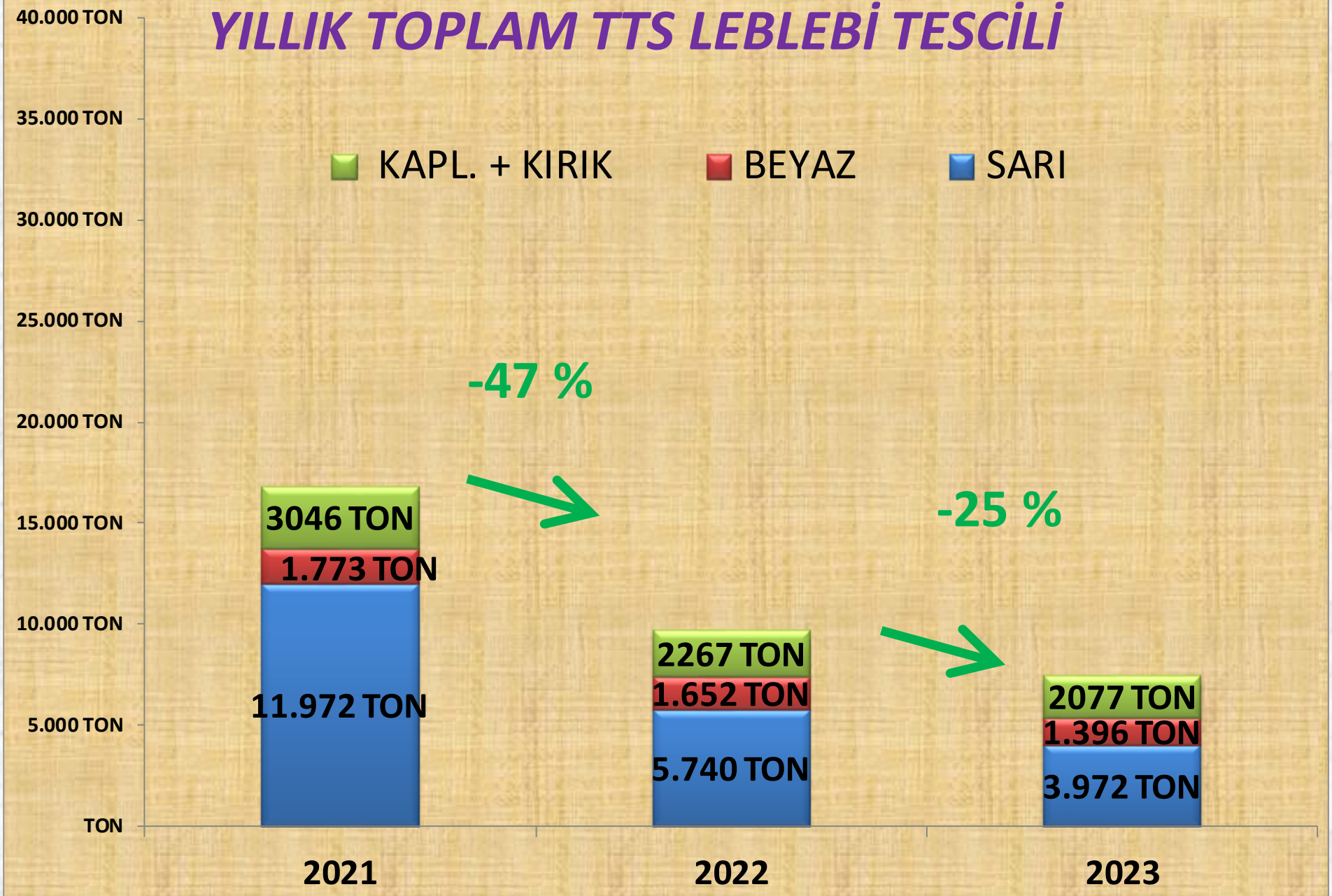

LEBLEBİ İHRACAT MİKTARLARI

2021 ARALIK	
SARI LEBLEBİ	27.150 kg.
BEYAZ LEBLEBİ	15.882 kg.
KAPLAMALI LEBLEBİ	5.118 kg.
KIRIK LEBLEBİ	-
LEBLEBİ UNU	-
LEBLEBİ KALBURALTI	-
TOPLAM	48.149 kg.

2022 ARALIK	
SARI LEBLEBİ	3.050 kg.
BEYAZ LEBLEBİ	2.000 kg.
KAPLAMALI LEBLEBİ	2.500 kg.
KIRIK LEBLEBİ	200 kg.
LEBLEBİ UNU	-
LEBLEBİ KALBURALTI	-
TOPLAM	7.750 kg.

2023 ARALIK	
SARI LEBLEBİ	23.304 kg.
BEYAZ LEBLEBİ	23.310 kg.
KAPLAMALI LEBLEBİ	4.252 kg.
KIRIK LEBLEBİ	-
LEBLEBİ UNU	-
LEBLEBİ KALBURALTI	-
TOPLAM	50.866 kg.

Leblebi İhracat (Ton)

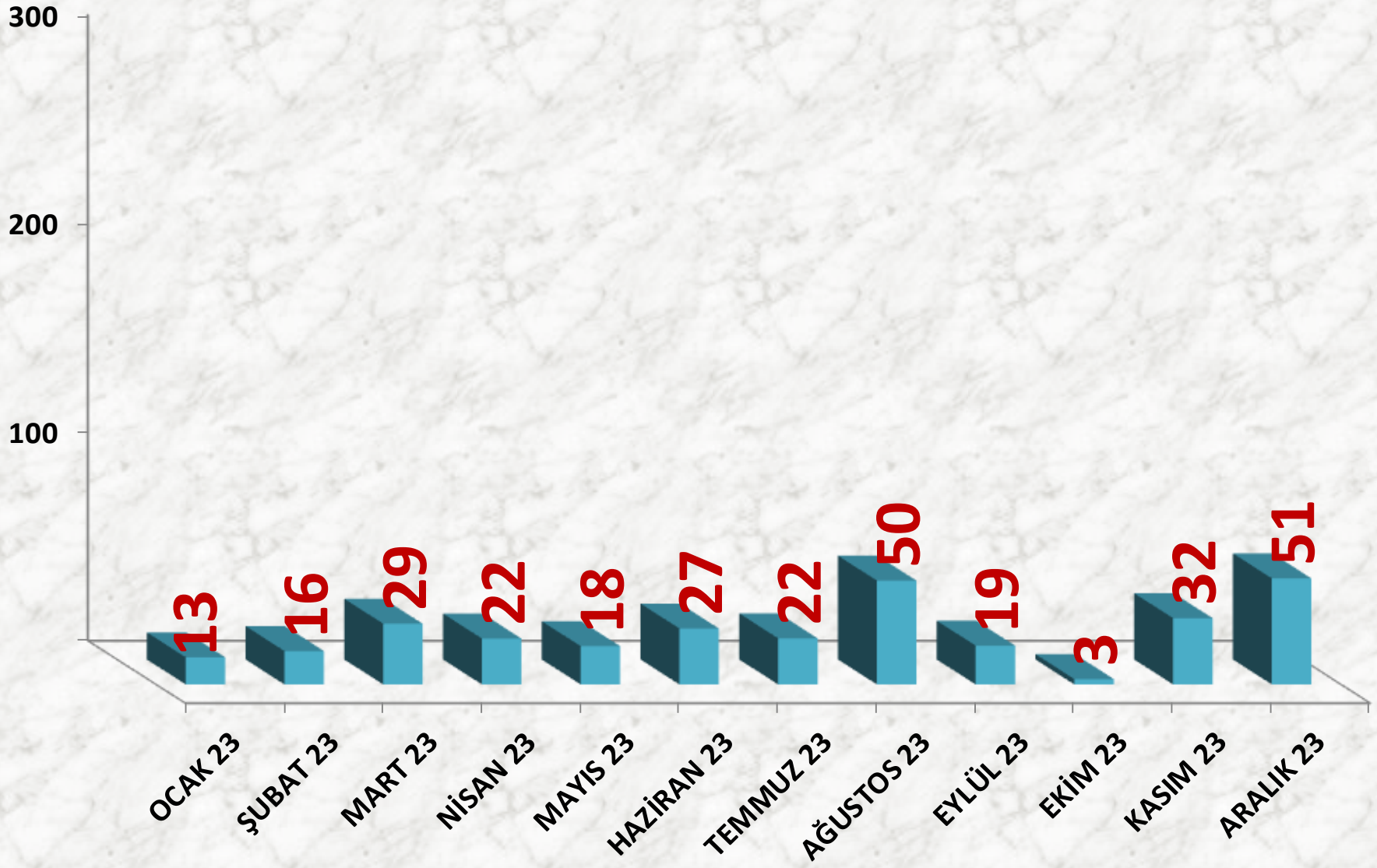

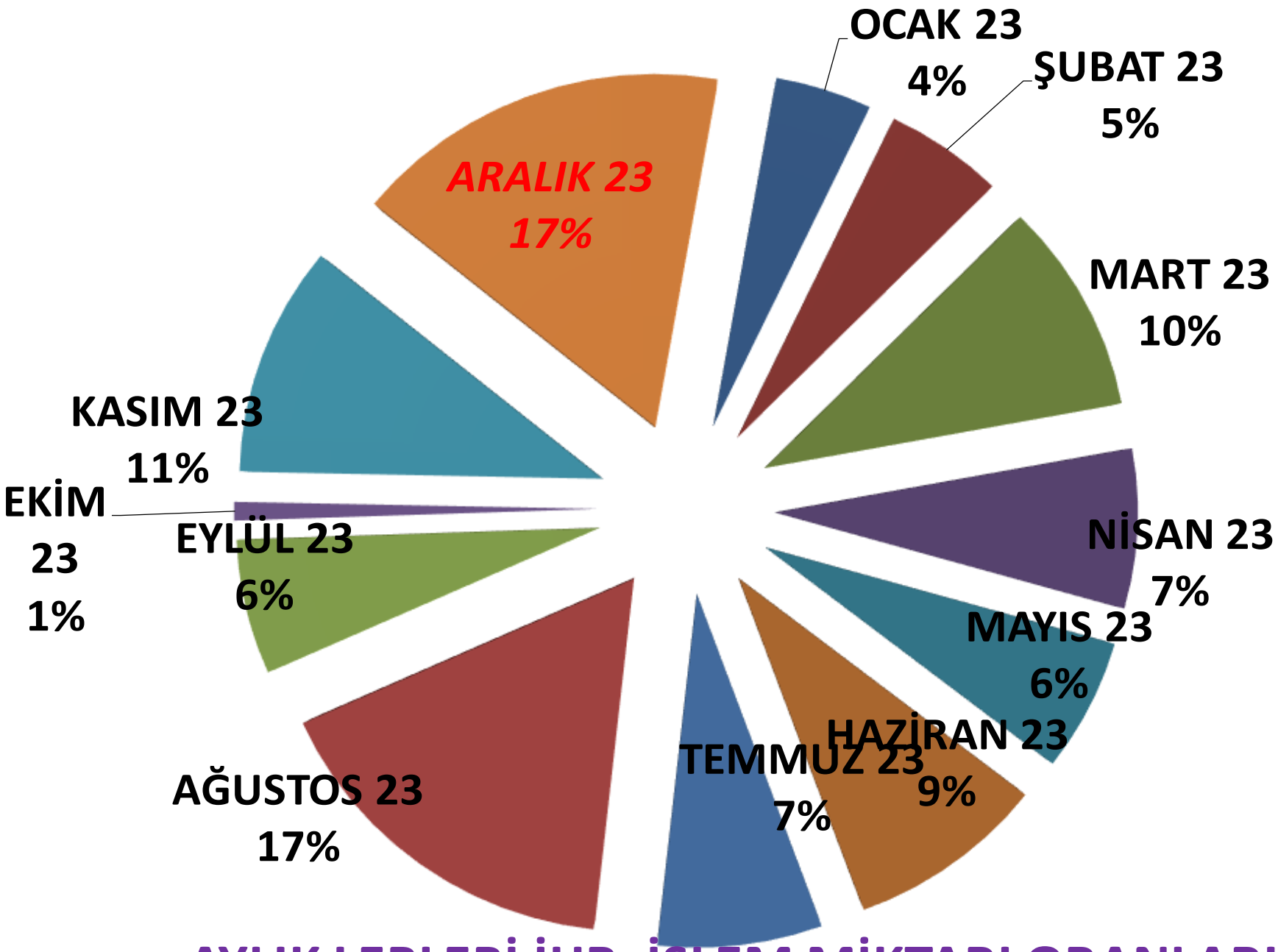

AYLIK LEBLEBİ İHR. İŞLEM MİKTARI ORANLARI

YILLIK TOPLAM LEBLEBİ İHRACAT MİKTARI (TON)

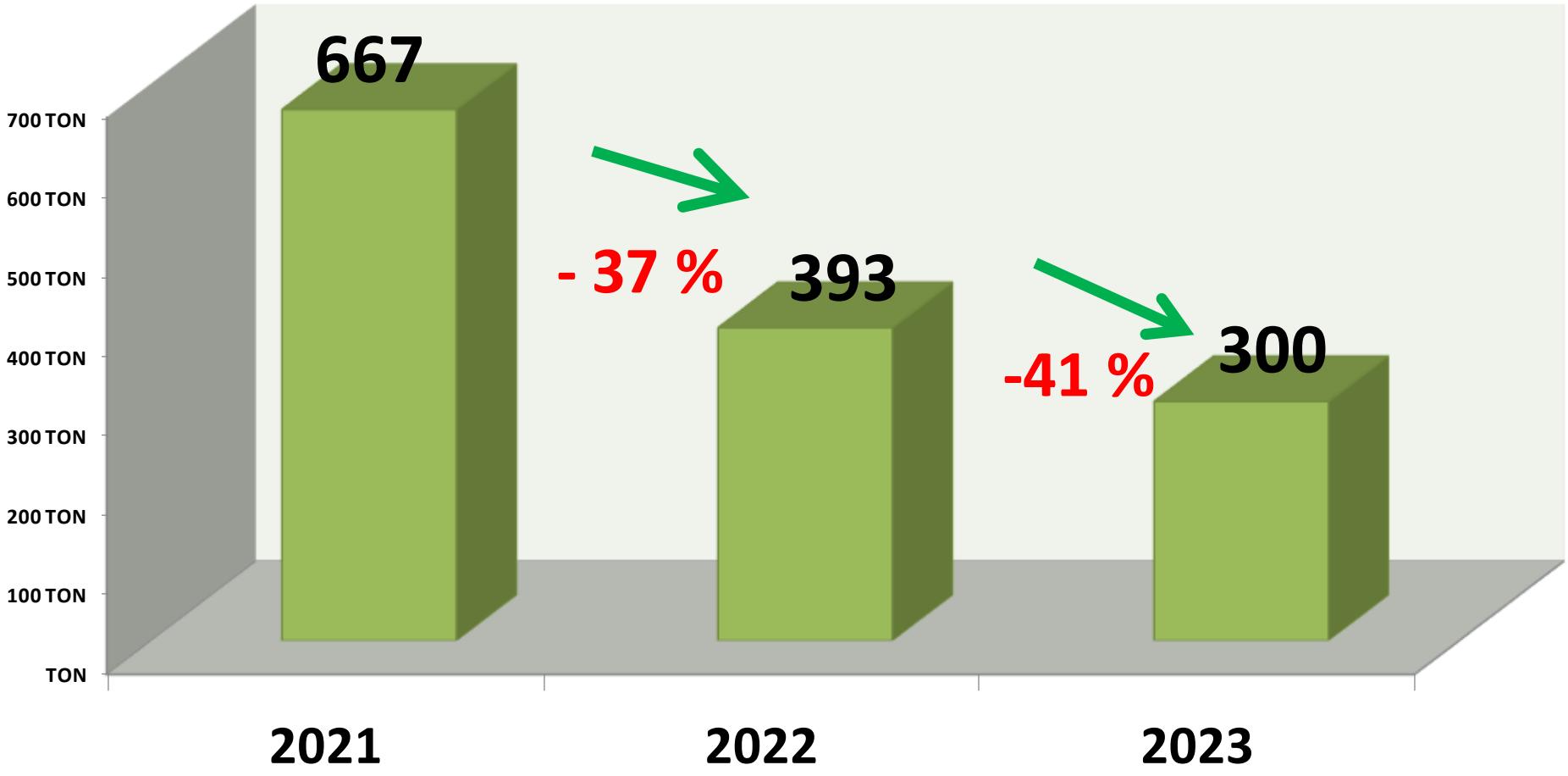

AYÇEKİRDEĞİ

İŞLEM MİKTARI TON	2021 ARALIK	2022 ARALIK		2023 ARALIK	
MTS	1.924 TON	39%	2.667 TON	-31%	1.854 TON
TTS	2.211 TON	-25%	1.656 TON	12%	1.857 TON

EN AZ FİYAT	2021 ARALIK	2022 ARALIK		2023 ARALIK	
MTS	4,01 TL	311%	16,50 TL	147%	40,82 TL
TTS	5,00 TL	240%	17,00 TL	76%	30,00 TL

EN ÇOK FİYAT	2021 ARALIK	2022 ARALIK		2023 ARALIK	
MTS	12,29 TL	189%	35,50 TL	159%	91,91 TL
TTS	26,00 TL	78%	46,33 TL	63%	75,48 TL

ORTALAMA FİYAT	2021 ARALIK	2022 ARALIK		2023 ARALIK	
MTS	8,44 TL	197%	25,03 TL	53%	38,30 TL
TTS	10,48 TL	159%	27,15 TL	66%	45,10 TL

AYLIK AYÇİÇEĞİ FİYAT TRENDİ(TL)

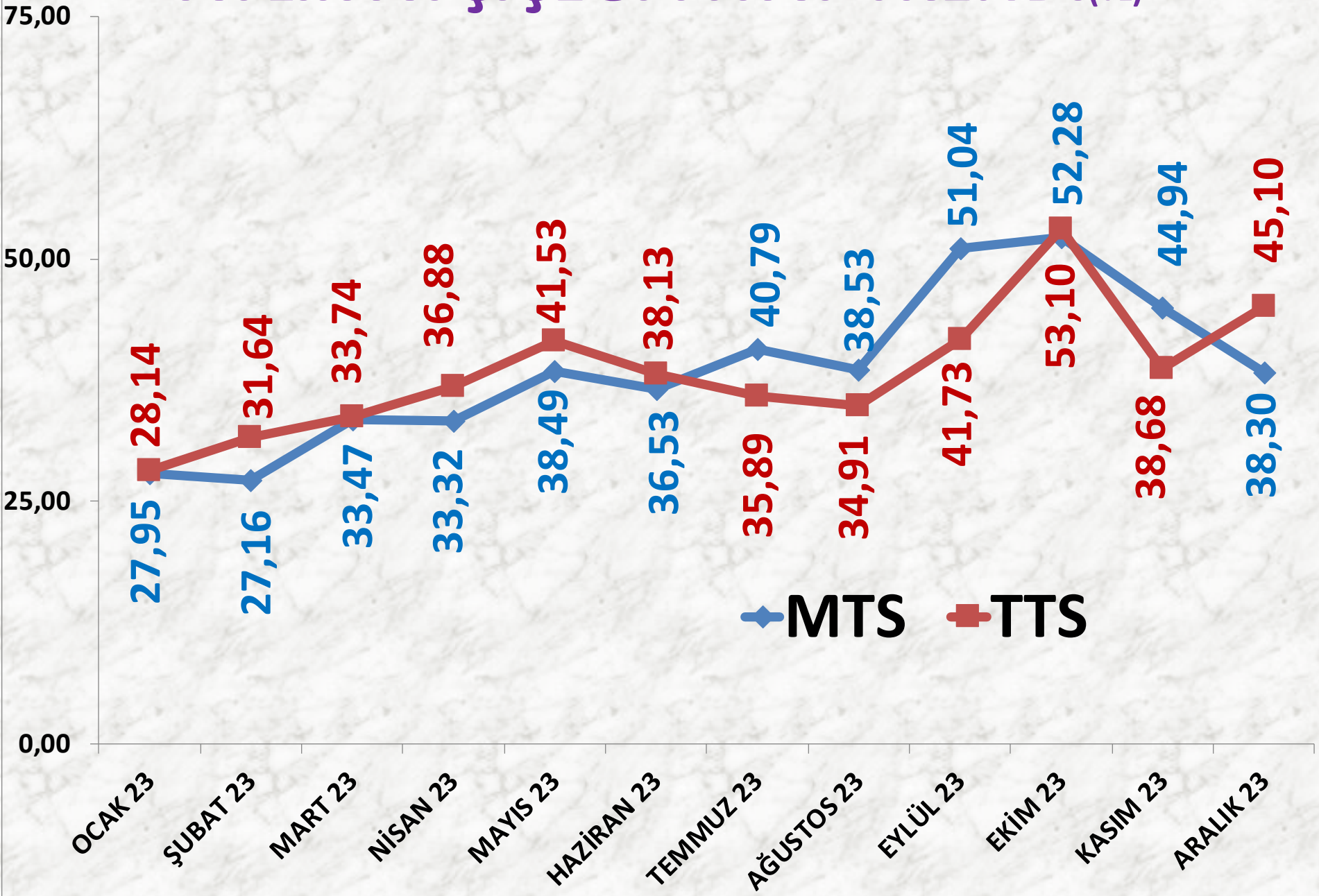

AYLIK AYÇİÇEĞİ İŞLEM MİKTARI (TON)

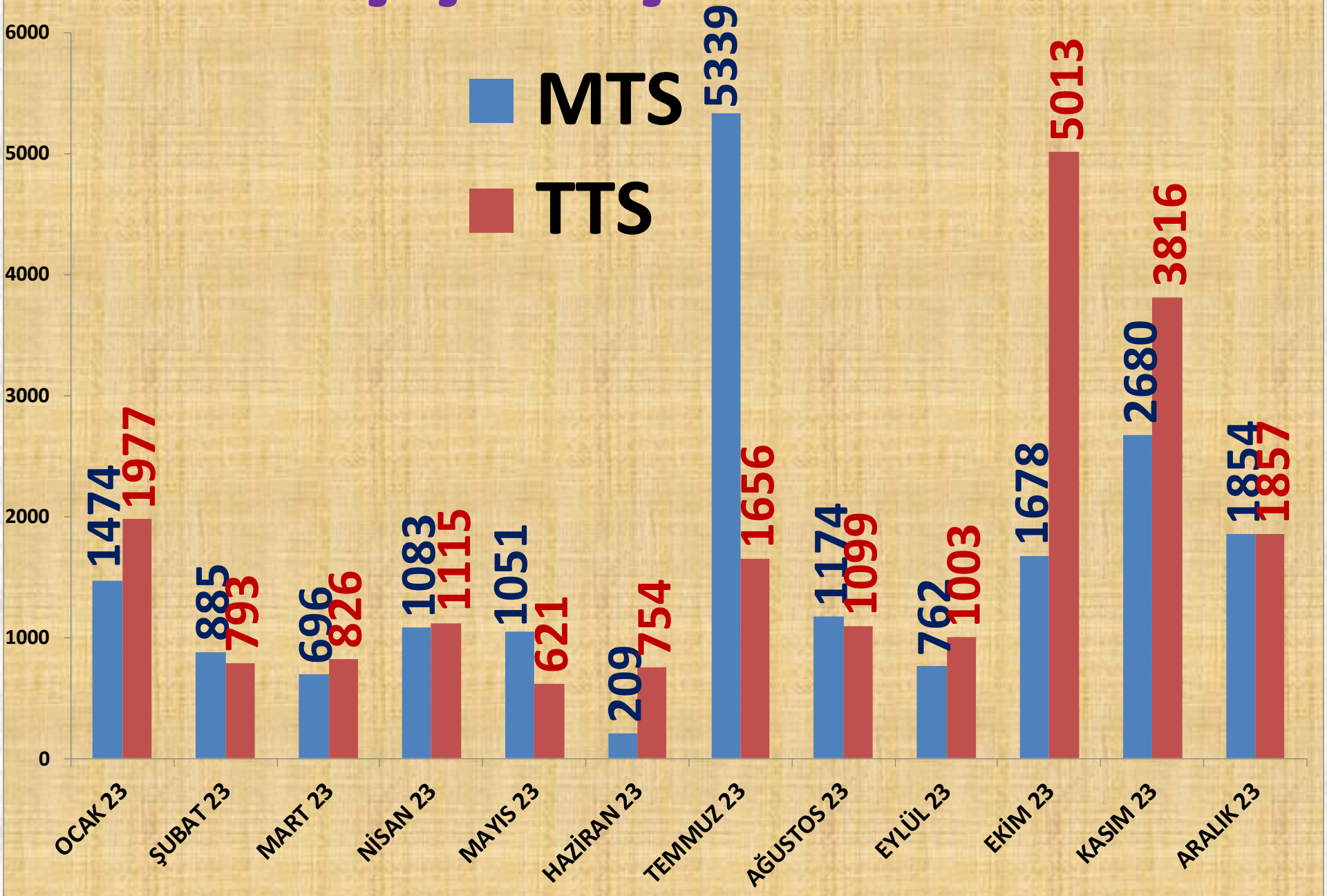

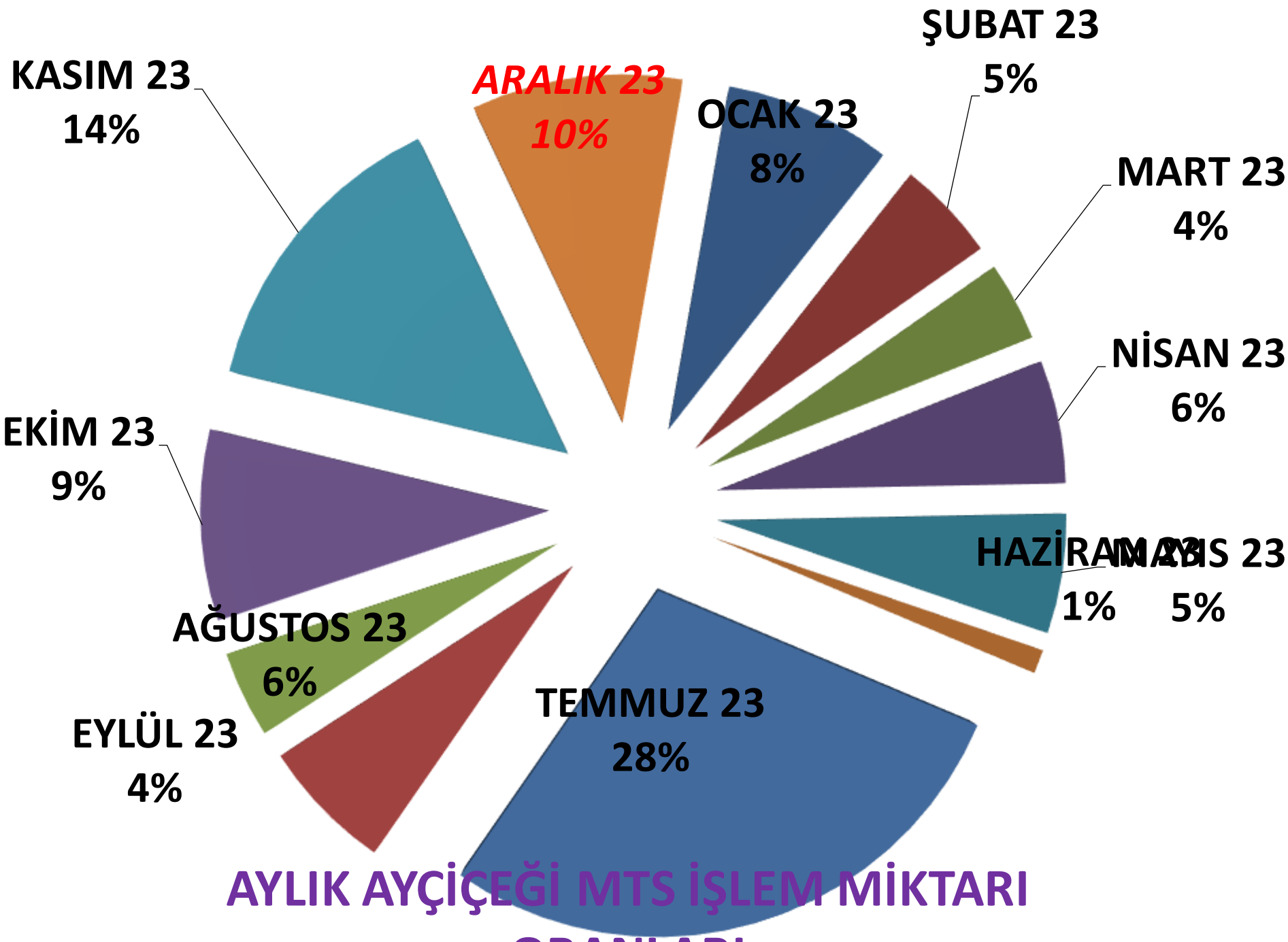

AYLIK AYÇİÇEĞİ MTS İŞLEM MİKTARI ORANLARI

YILLIK AYÇİÇEĞİ İŞLEM MİKTARI (TON)

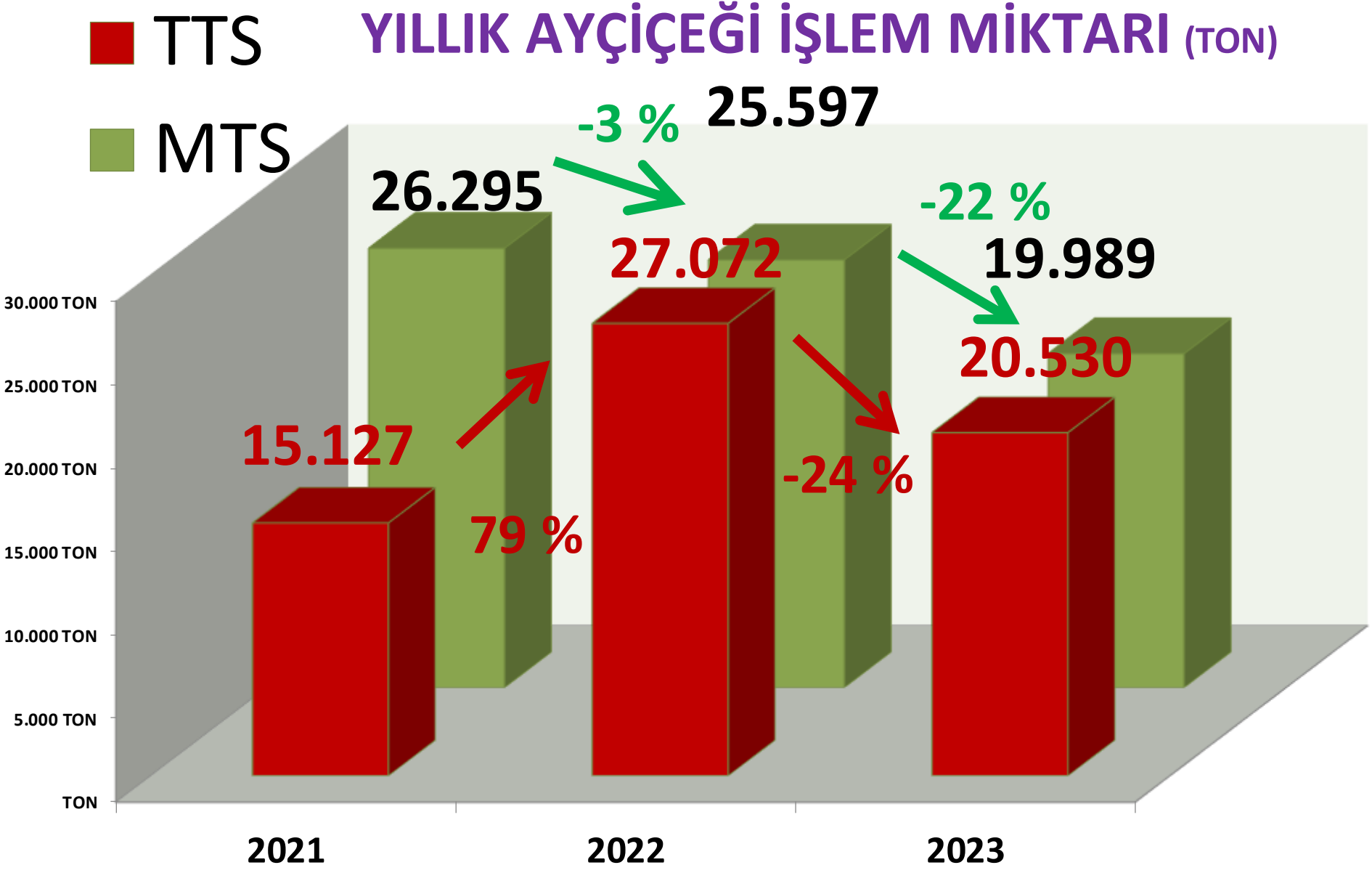

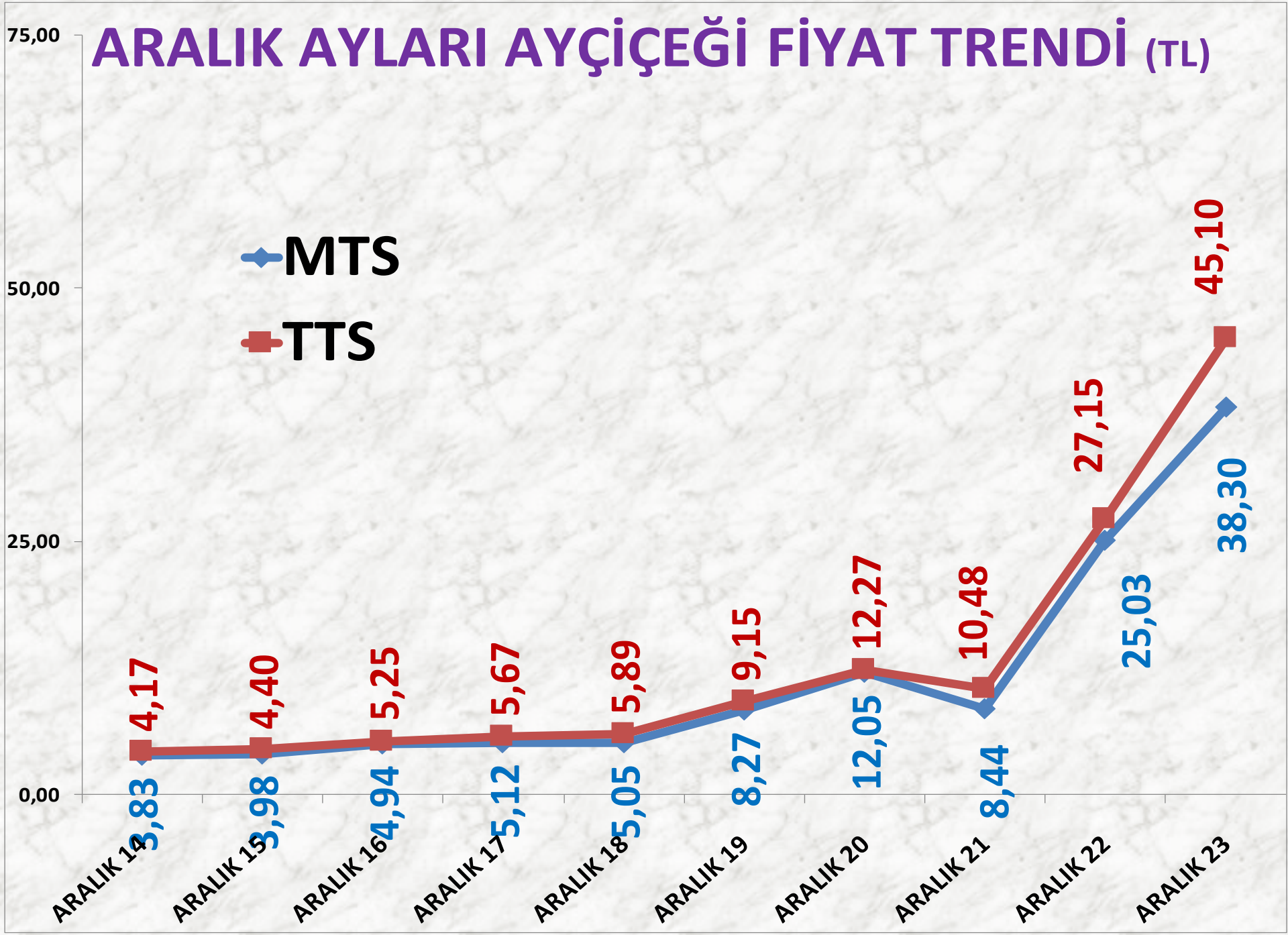
ARALIK AYLARI AYÇİÇEĞİ FİYAT TRENDİ (TL)
MTS
TTS
75,00
50,00
25,00
0,00
ARALIK 14
ARALIK 15
ARALIK 16
ARALIK 17
ARALIK 18
ARALIK 19
ARALIK 20
ARALIK 21
ARALIK 22
ARALIK 23
3,83
3,98
4,94
5,12
5,05
8,27
12,05
8,44
25,03
38,30
4,17
4,40
5,25
5,67
5,89
9,15
12,27
10,48
27,15
45,10

AYÇEKİRDEĞİ İHRACATI

	2021 ARALIK	2022 ARALIK		2023 ARALIK	
İHRACAT	471 TON	1%	478 TON	-60%	191 TON

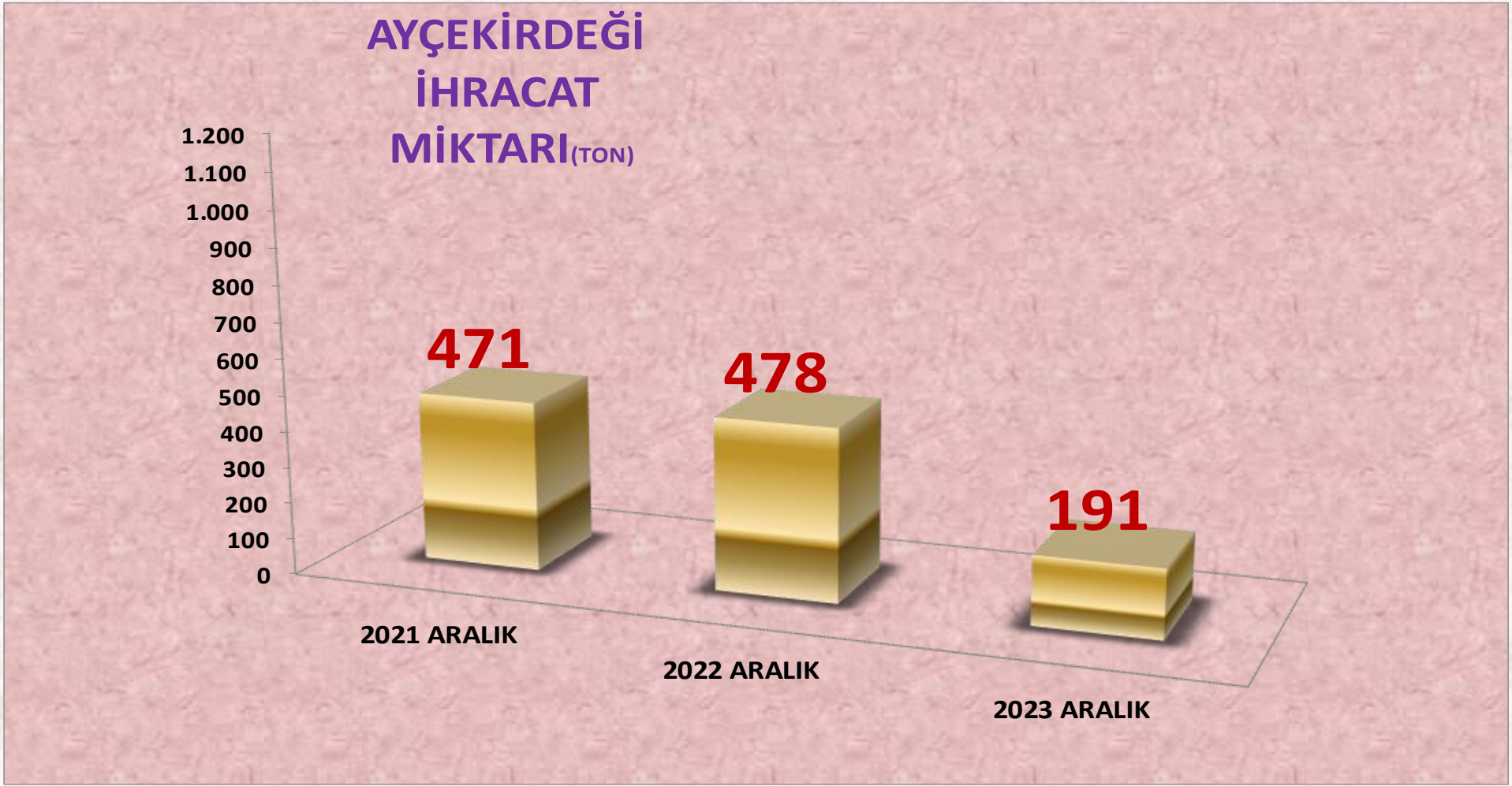

Ayçiçeği İhracat (Ton)

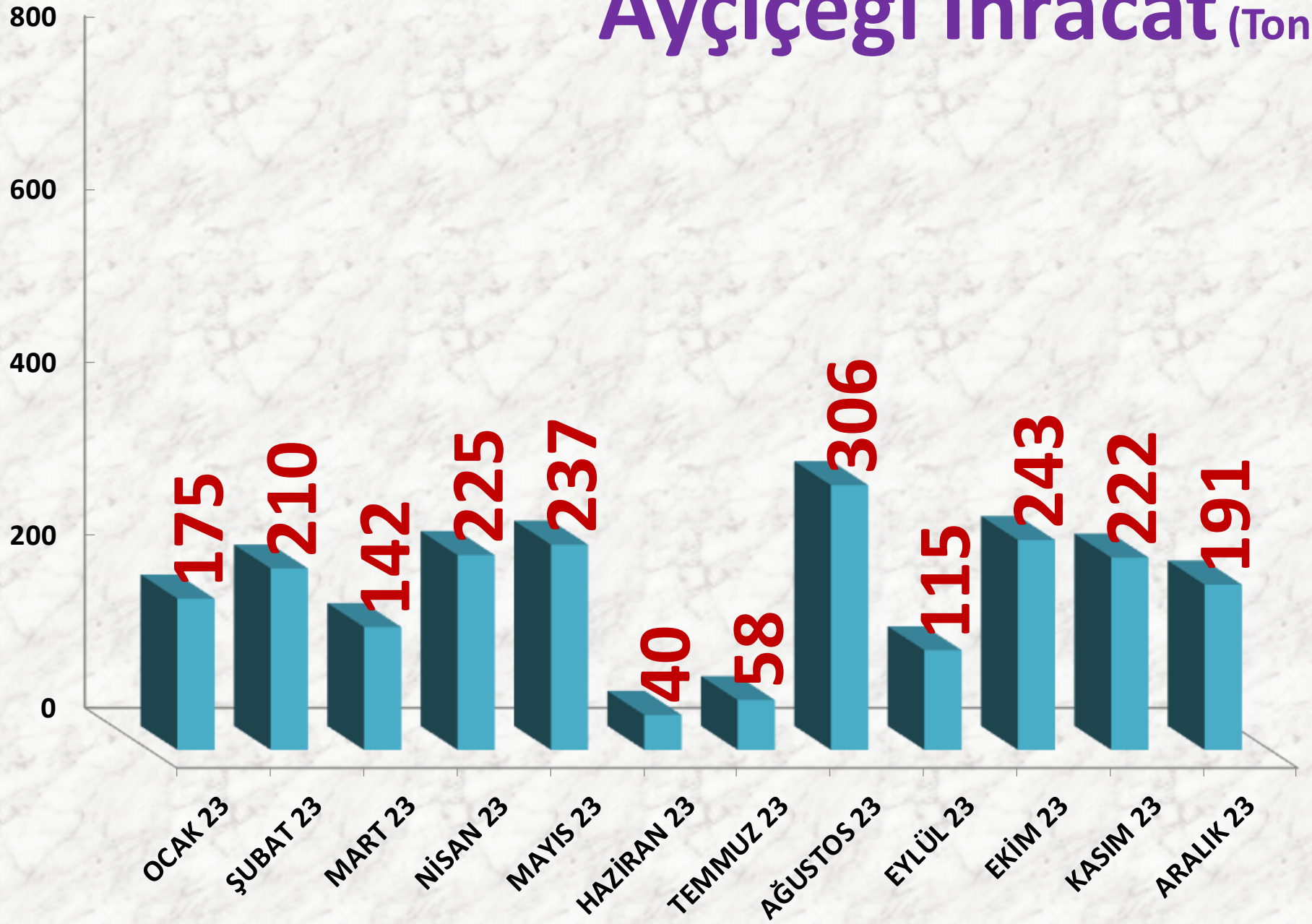

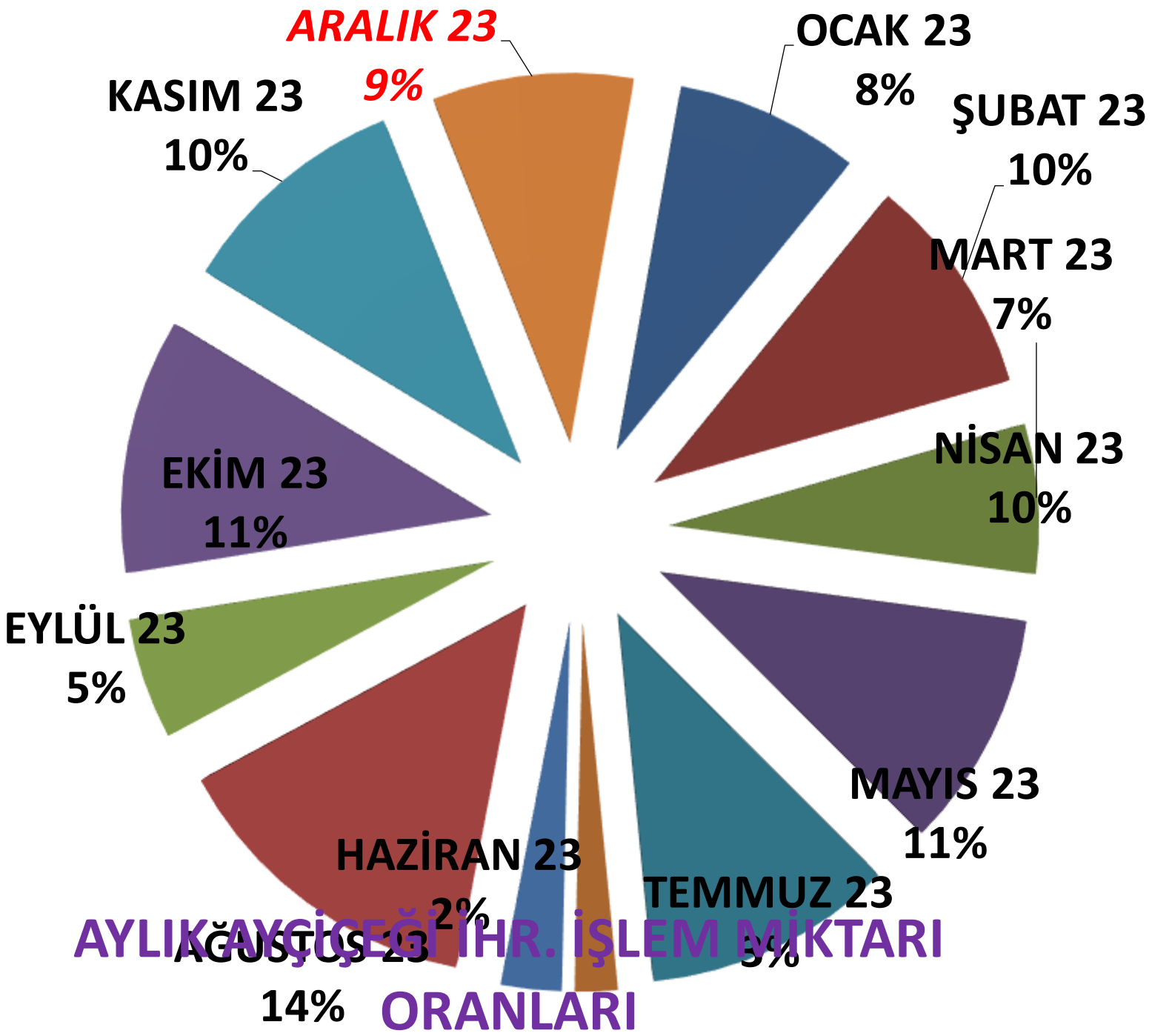
ARALIK 23
9%
OCAK 23
8%
ŞUBAT 23
10%
MART 23
7%
NİSAN 23
10%
MAYIS 23
11%
TEMMUZ 23
5%
HAZİRAN 23
2%
AĞUSTOS 23
14%
EYLÜL 23
5%
EKİM 23
11%
KASIM 23
10%
AYLIK AYÇİÇEĞİ İHR. İŞLEM MİKTARI
ORANLARI

YILLIK TOPLAM AYÇİÇEĞİ İHRACAT MİKTARI (TON)

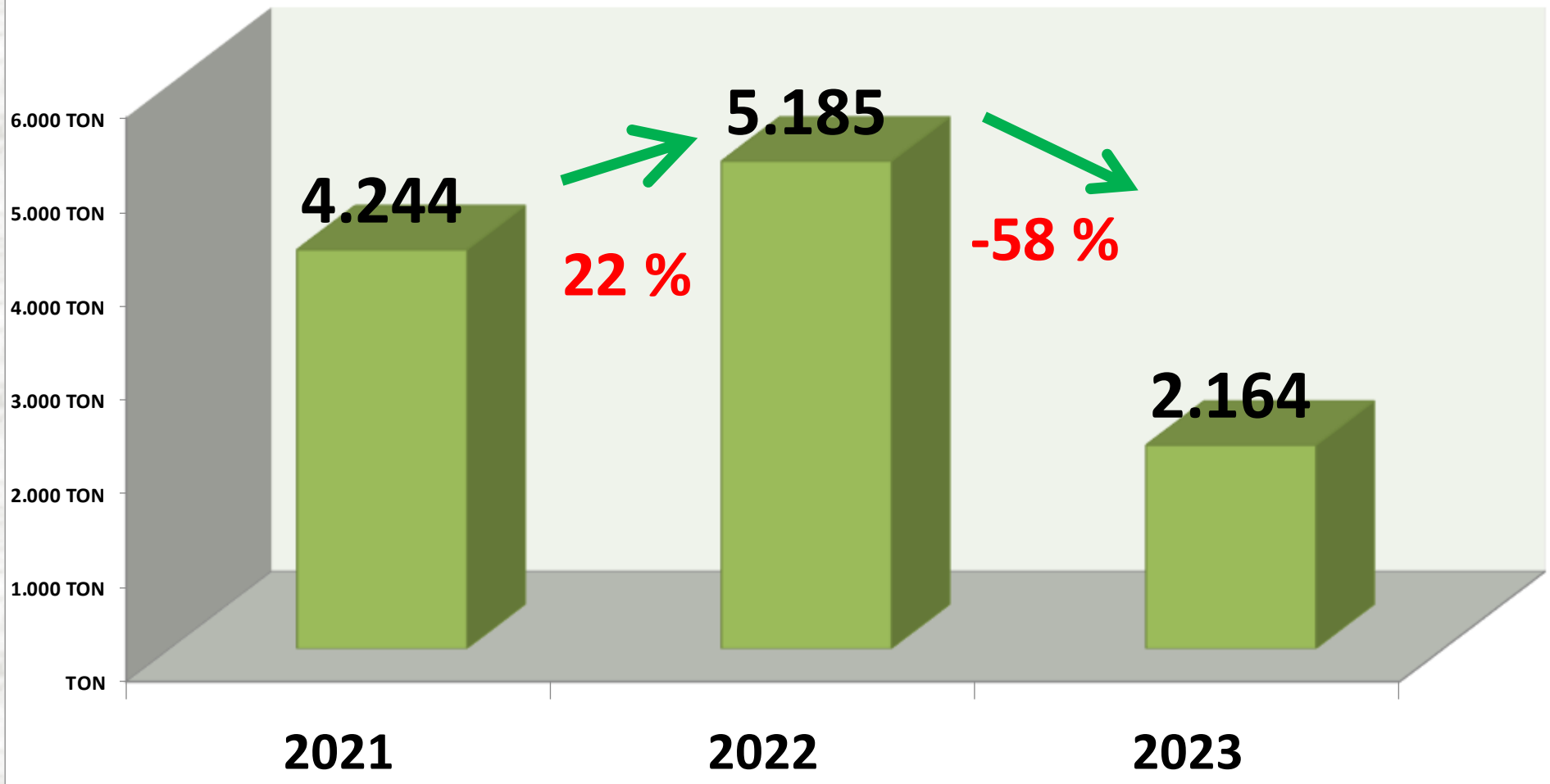

SÜT

İŞLEM MİKTARI (M^3)	2021 ARALIK	2022 ARALIK		2023 ARALIK	
MTS	28.201 M^3	-15%	24.015 M^3	17%	28.056 M^3

EN AZ FİYAT	2021 ARALIK	2022 ARALIK		2023 ARALIK	
MTS	2,80 TL	198%	8,33 TL	38%	11,50 TL

EN ÇOK FİYAT	2021 ARALIK	2022 ARALIK		2023 ARALIK	
MTS	6,22 TL	67%	10,40 TL	63%	17,00 TL

ORTALAMA FİYAT	2021 ARALIK	2022 ARALIK		2023 ARALIK	
MTS	3,10 TL	206%	9,49 TL	37%	13,04 TL

AYLIK İNEK SÜTÜ FİYAT TRENDİ(TL)

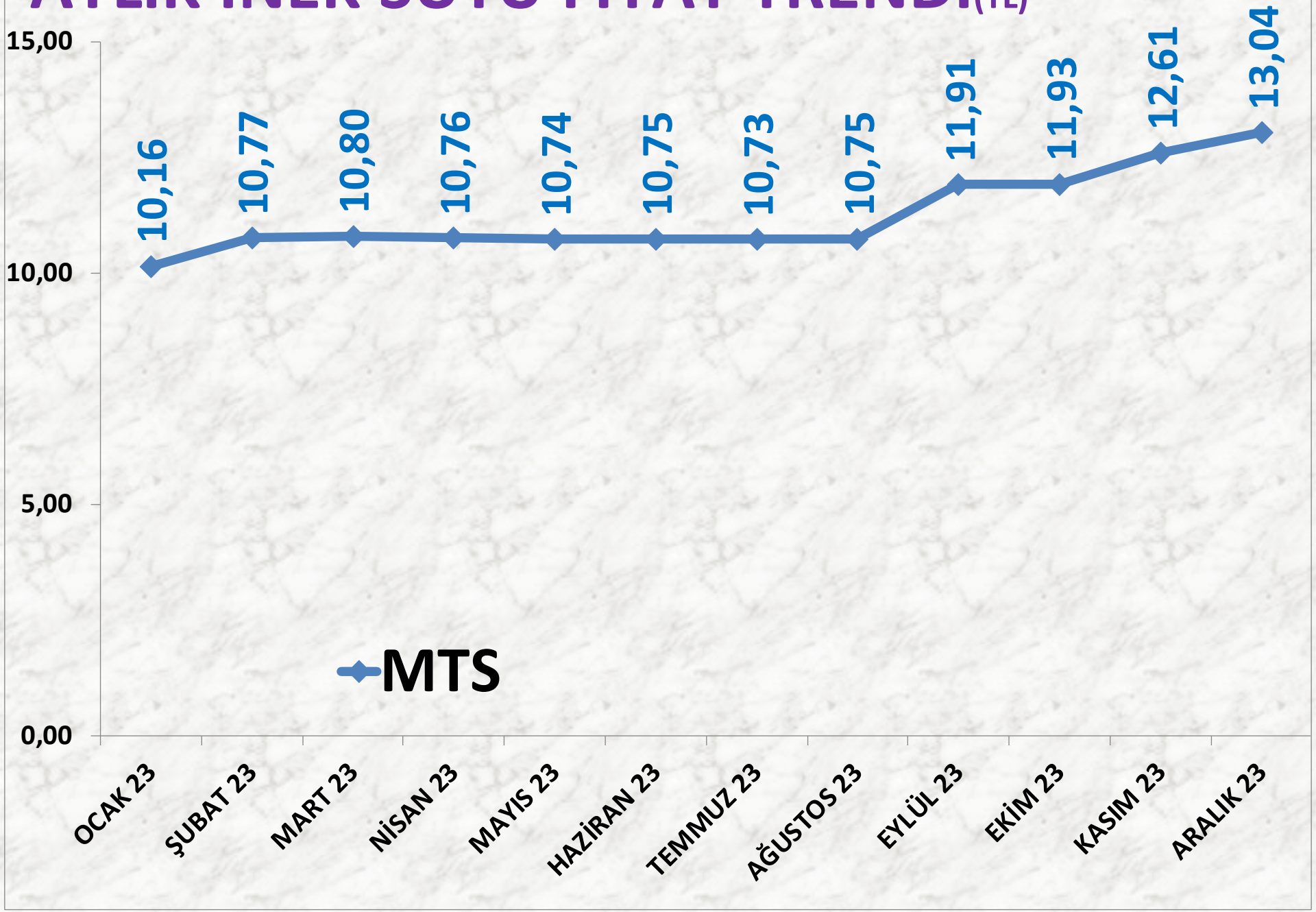

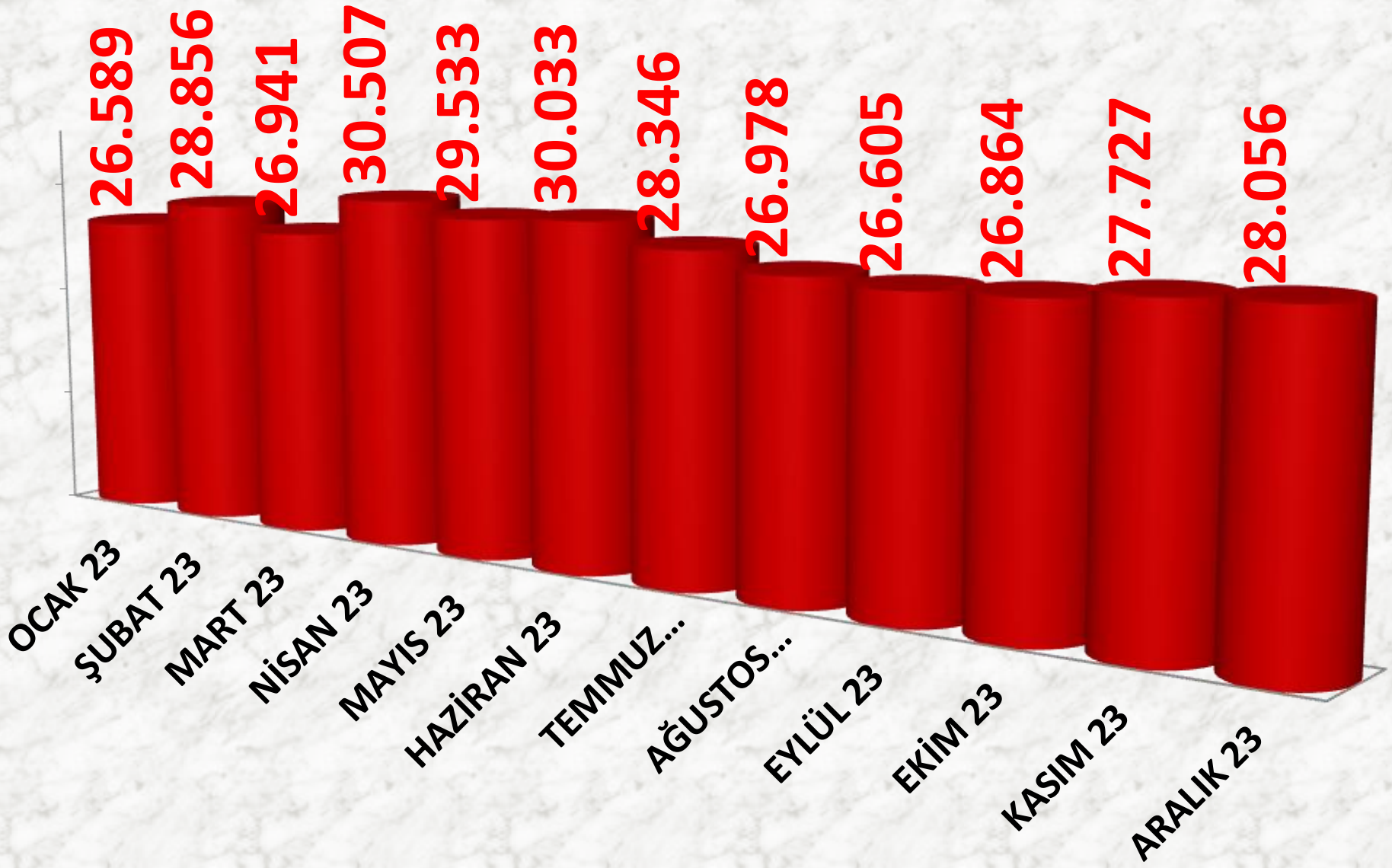

AYLIK SÜT İŞLEM MİKTARI (M^3)

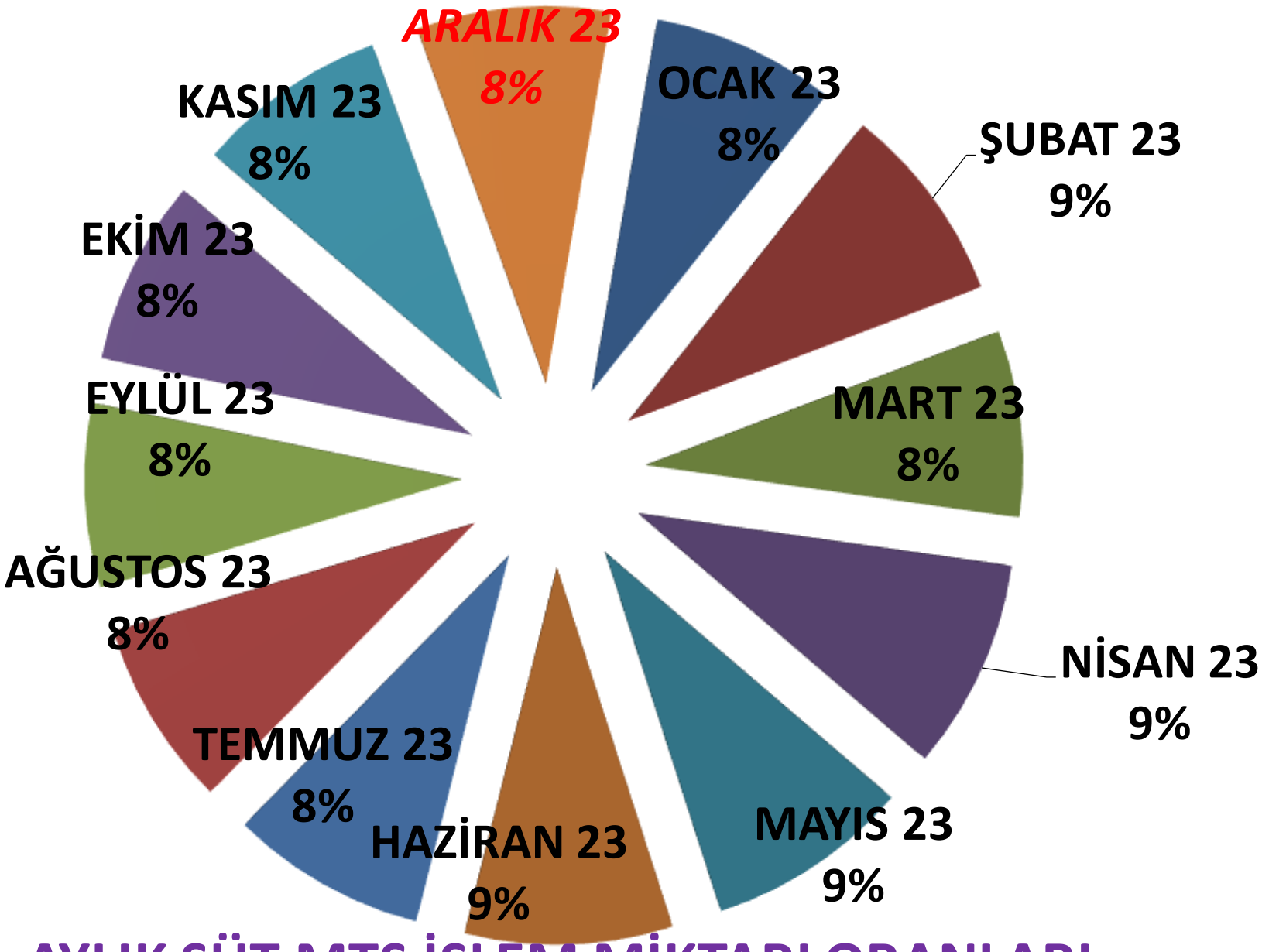

AYLIK SÜT MTS İŞLEM MİKTARI ORANLARI

YILLIK İNEK SÜTÜ İŞLEM MİKTARI (TON)

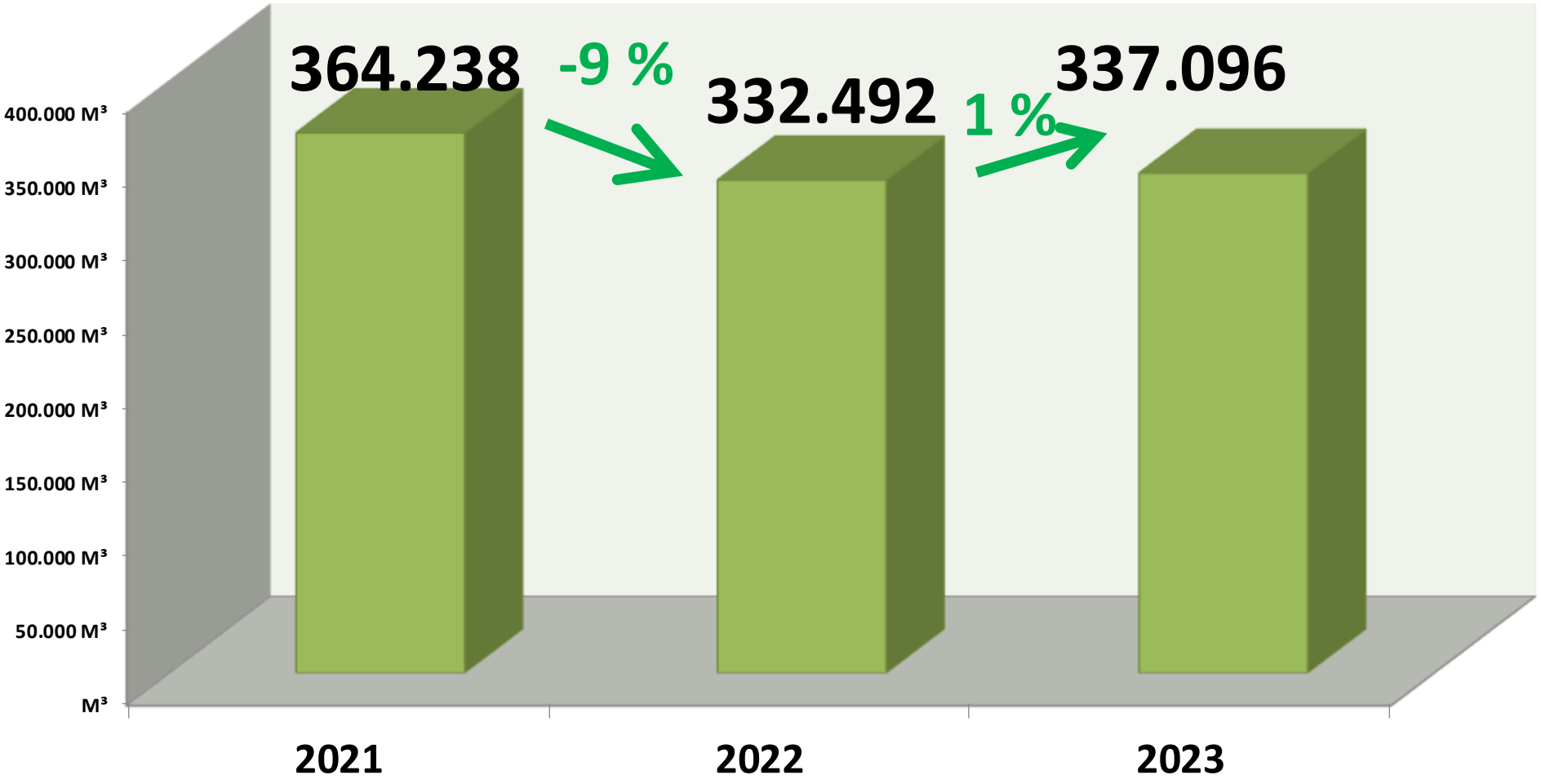

BEYAZ HAŞHAŞ

İŞLEM MİKTARI TON	2021 ARALIK	2022 ARALIK		2023 ARALIK	
MTS	908 TON	-74%	236 TON	-92%	19 TON
TTS	1.854 TON	-90%	181 TON	-34%	119 TON

EN AZ FİYAT	2021 ARALIK	2022 ARALIK		2023 ARALIK	
MTS	28,00 TL	-11%	25,00 TL	176%	69,00 TL
TTS	20,00 TL	169%	53,81 TL	37%	73,95 TL

EN ÇOK FİYAT	2021 ARALIK	2022 ARALIK		2023 ARALIK	
MTS	38,74 TL	68%	65,00 TL	46%	95,04 TL
TTS	46,76 TL	49%	69,65 TL	60%	111,22 TL

ORTALAMA FİYAT	2021 ARALIK	2022 ARALIK		2023 ARALIK	
MTS	35,24 TL	48%	51,98 TL	42%	73,71 TL
TTS	34,83 TL	60%	55,72 TL	34%	74,68 TL

AYLIK B. HAŞHAŞ FİYAT TRENDİ(TL)

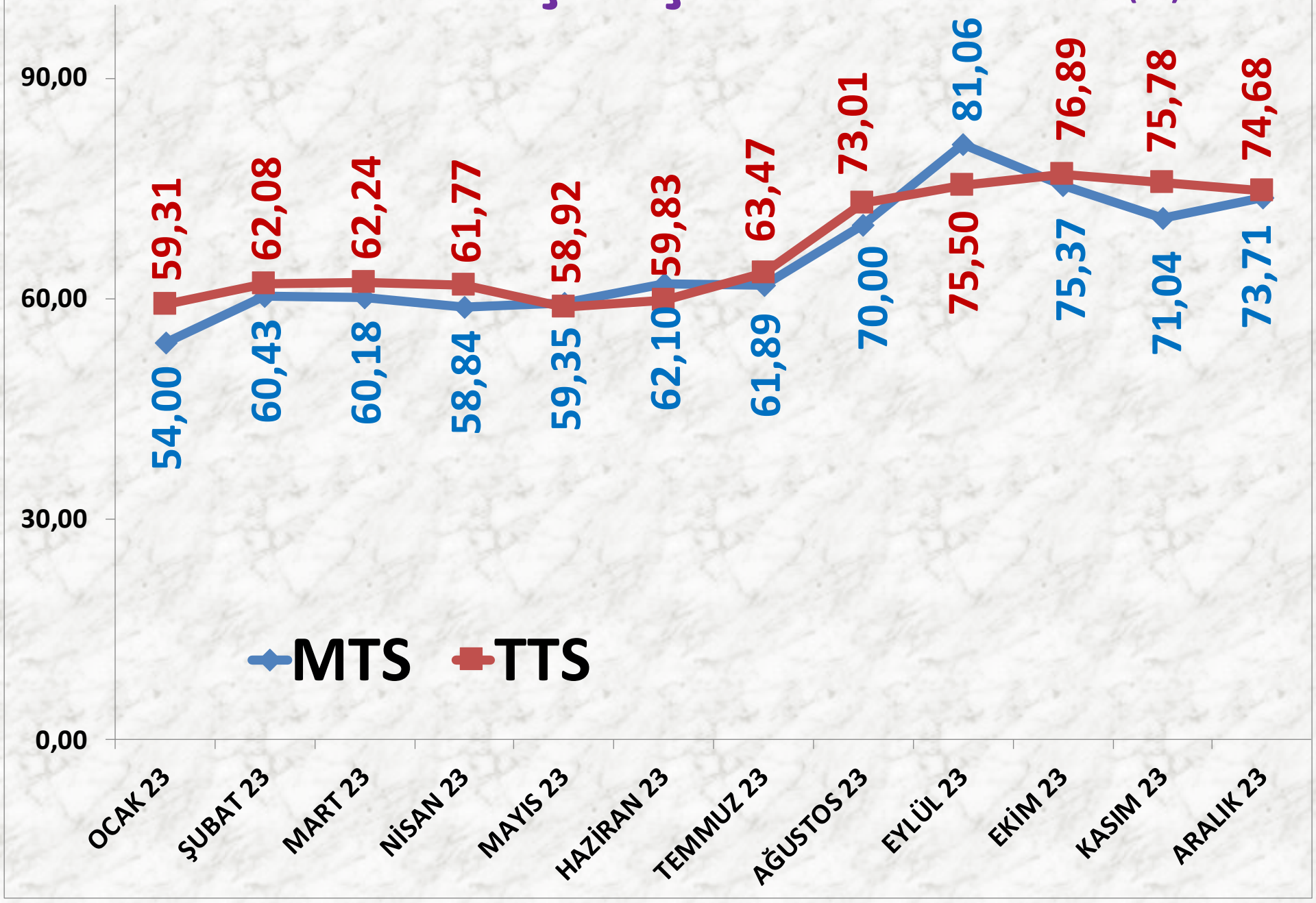

AYLIK B. HAŞHAŞ İŞLEM MİKTARI (TON)

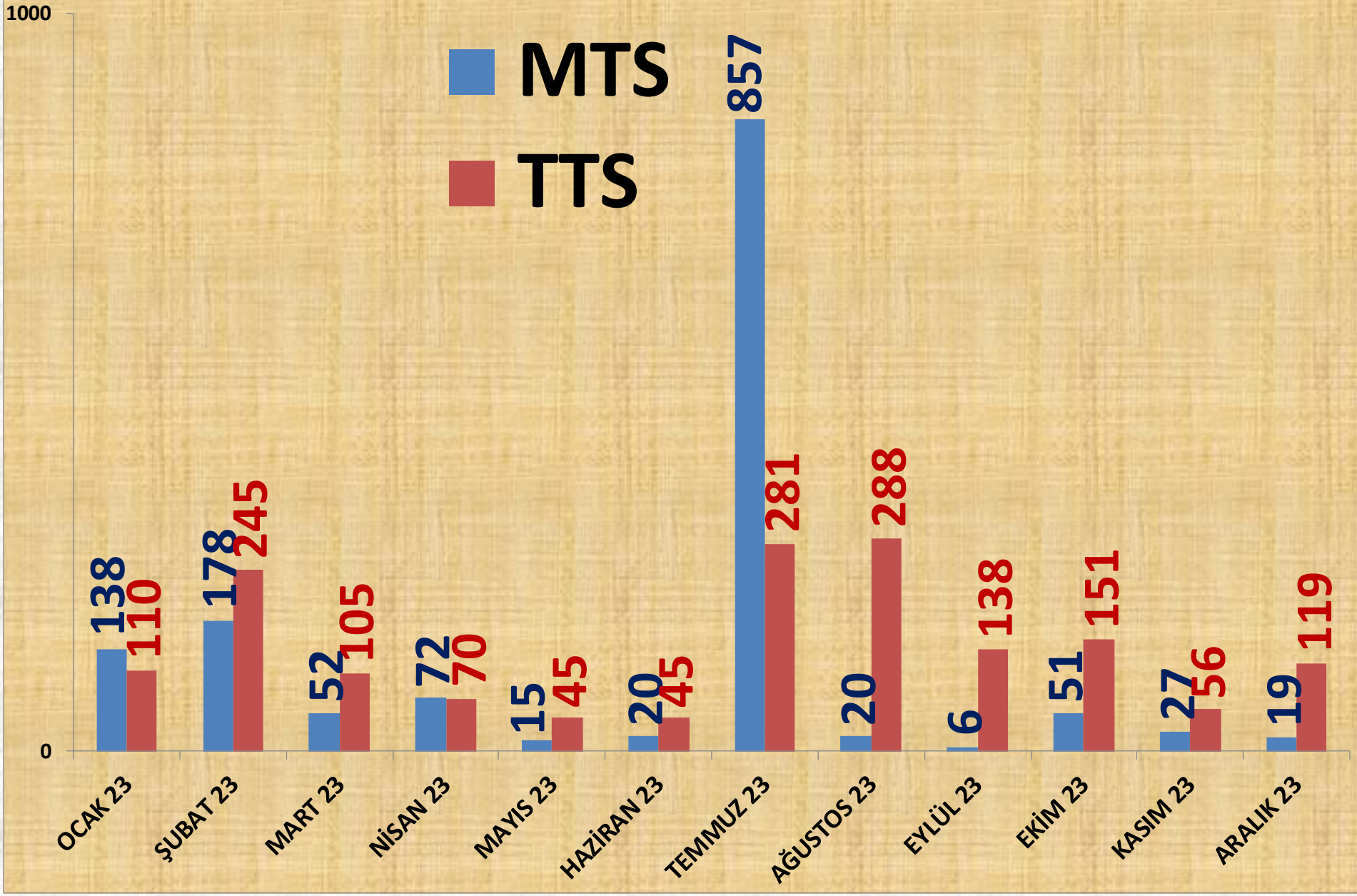

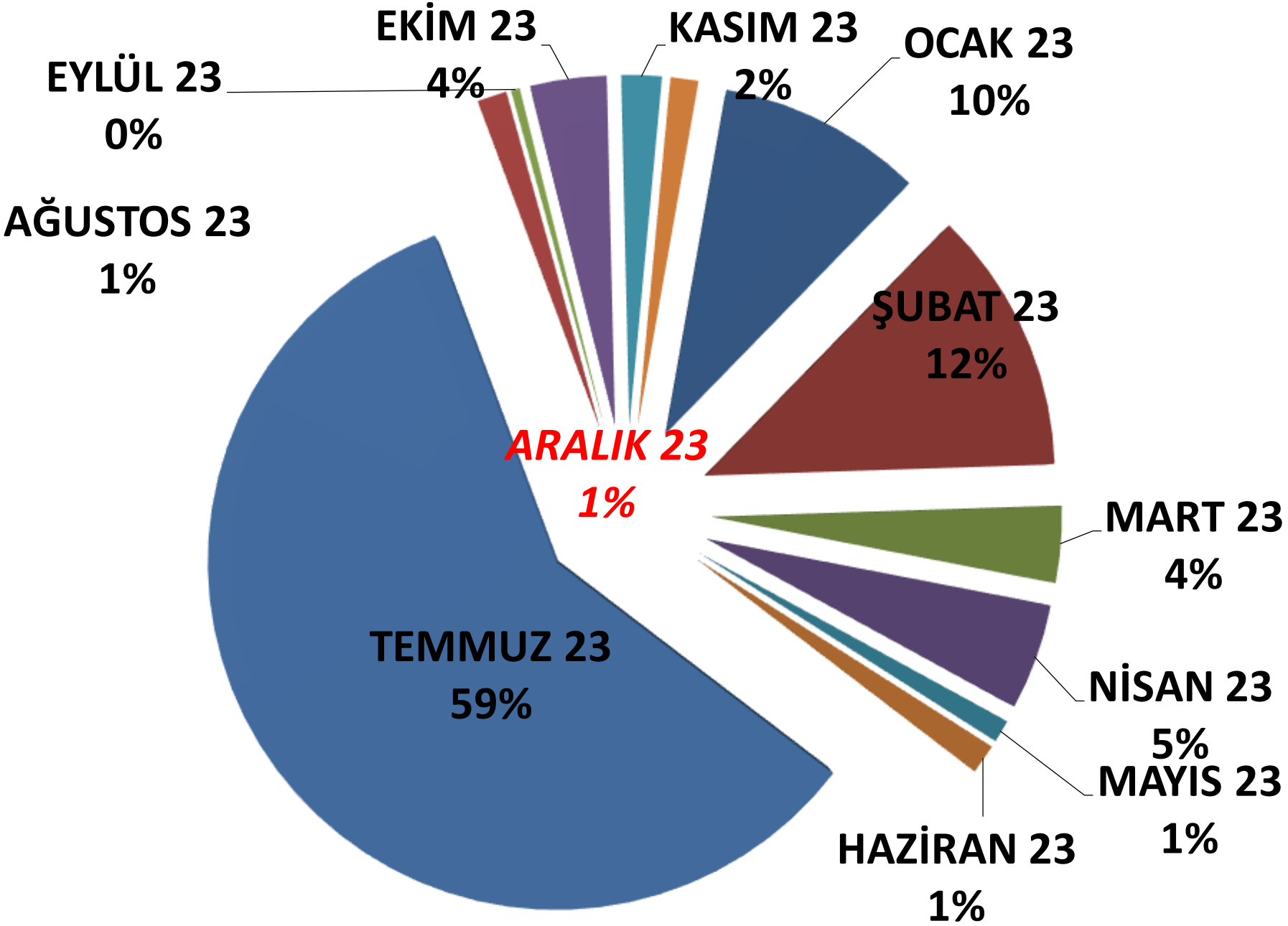

AYLIK B. HAŞHAŞ MTS İŞLEM MİKTARI ORANLARI

YILLIK B. HAŞHAŞ İŞLEM MİKTARI (TON)

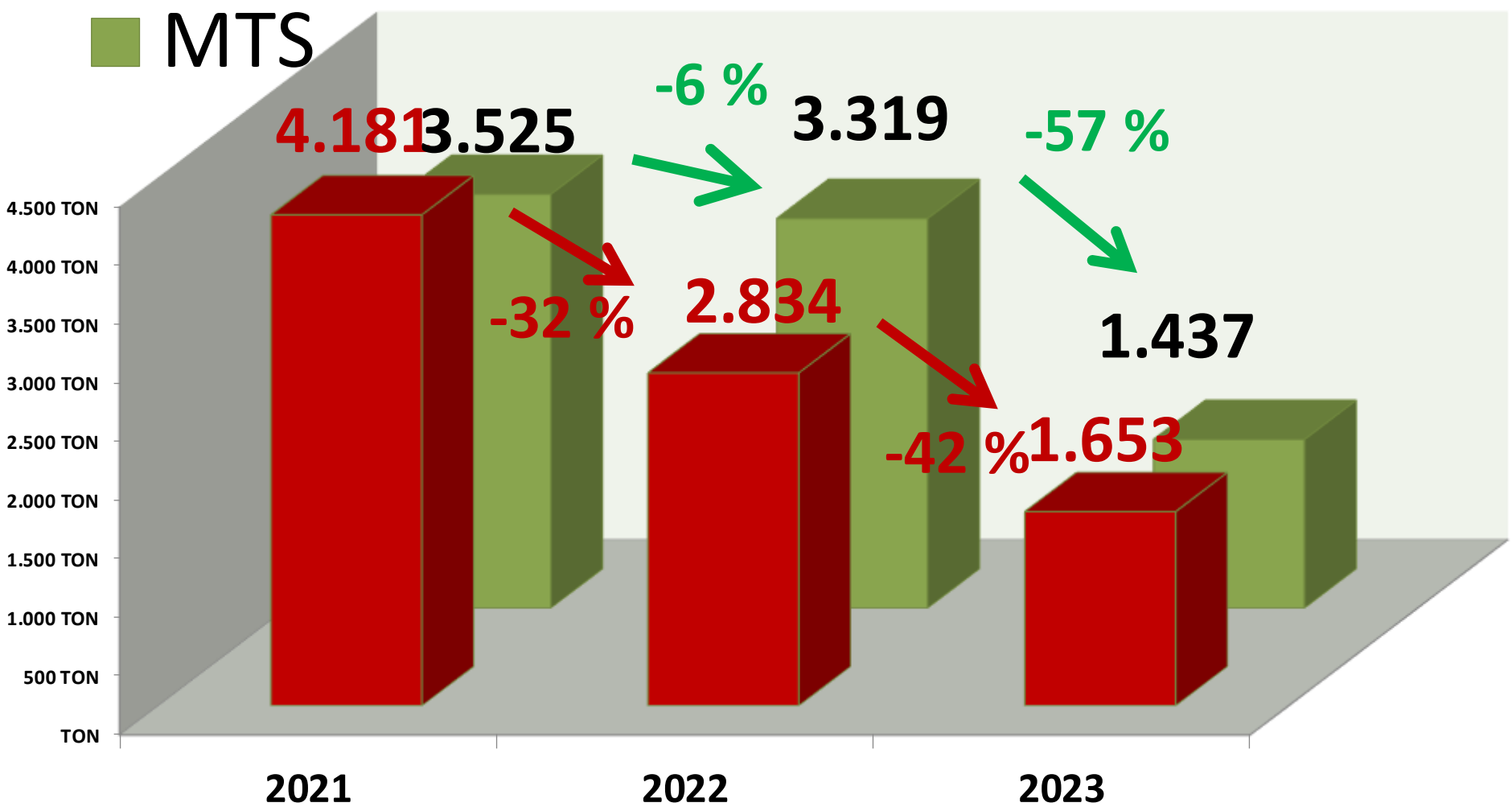

ARALIK AYLARI B. HAŞHAŞ FİYAT TRENDİ (TL)

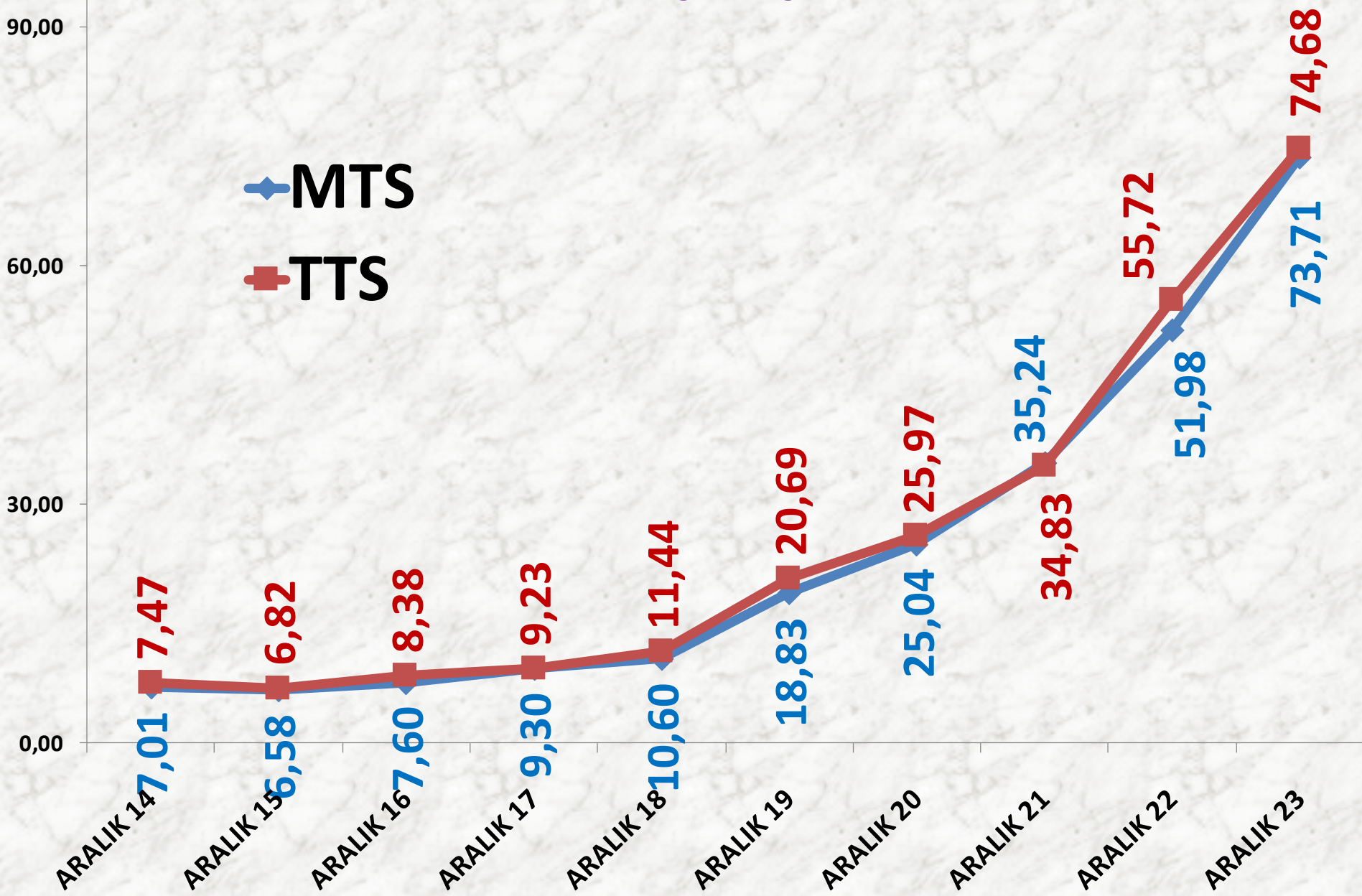

MAVİ HAŞHAŞ

İŞLEM MİKTARI TON	2021 ARALIK	2022 ARALIK		2023 ARALIK	
MTS	78 TON	-74%	20 TON	-	0
TTS	346 TON	-84%	54 TON	105%	111 TON

EN AZ FİYAT	2021 ARALIK	2022 ARALIK		2023 ARALIK	
MTS	17,75 TL	125%	40,00 TL	-	-
TTS	15,50 TL	148%	38,46 TL	94%	74,50 TL

EN ÇOK FİYAT	2021 ARALIK	2022 ARALIK		2023 ARALIK	
MTS	32,00 TL	25%	40,00 TL	-	-
TTS	35,00 TL	60%	55,95 TL	97%	110,00 TL

ORTALAMA FİYAT	2021 ARALIK	2022 ARALIK		2023 ARALIK	
MTS	27,48 TL	46%	40,00 TL	-	-
TTS	23,96 TL	81%	43,34 TL	79%	77,64 TL

AYLIK MAVİ HAŞHAŞ FİYAT TRENDİ(TL)

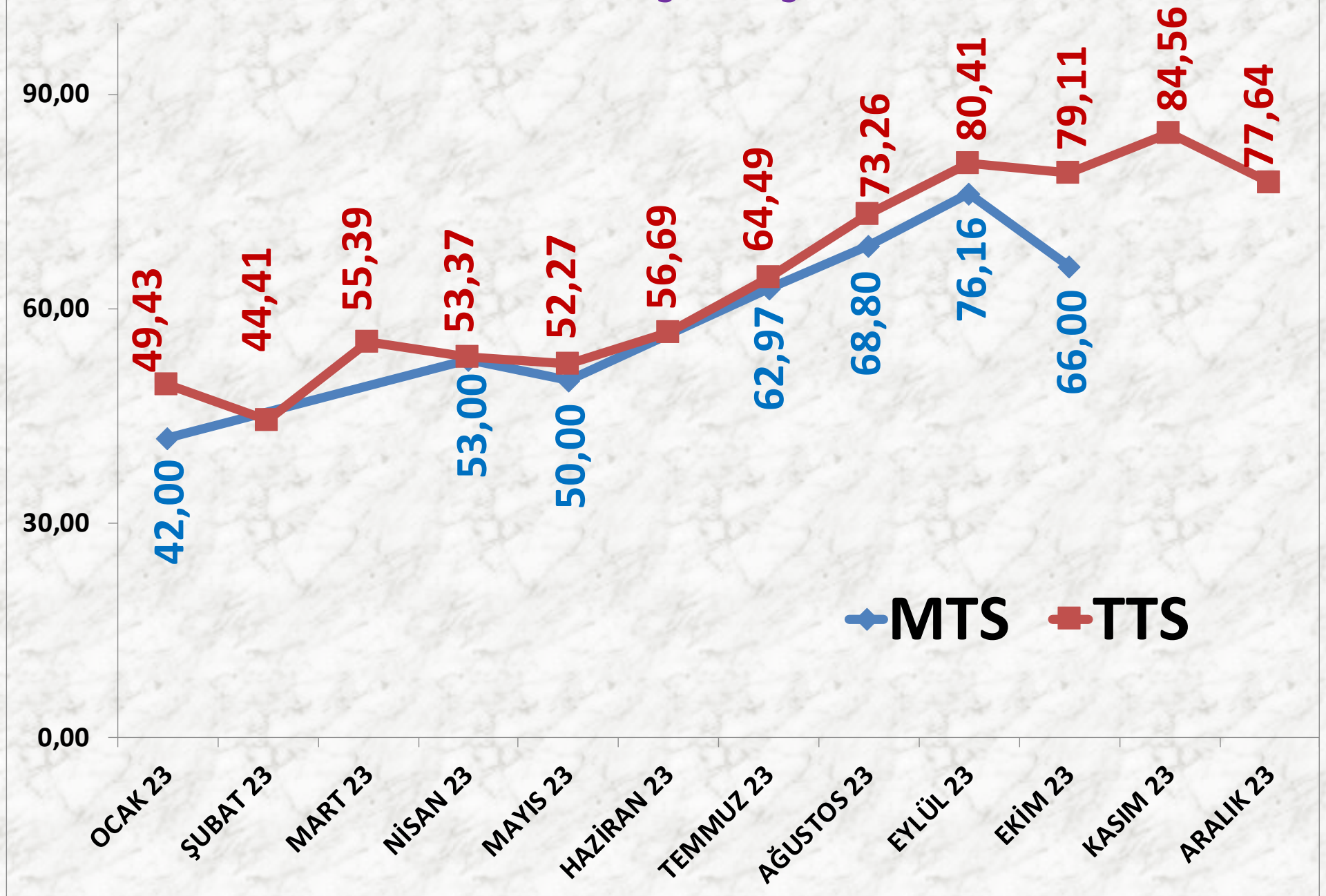

AYLIK MAVİ HAŞHAŞ İŞLEM MİKTARI (TON)

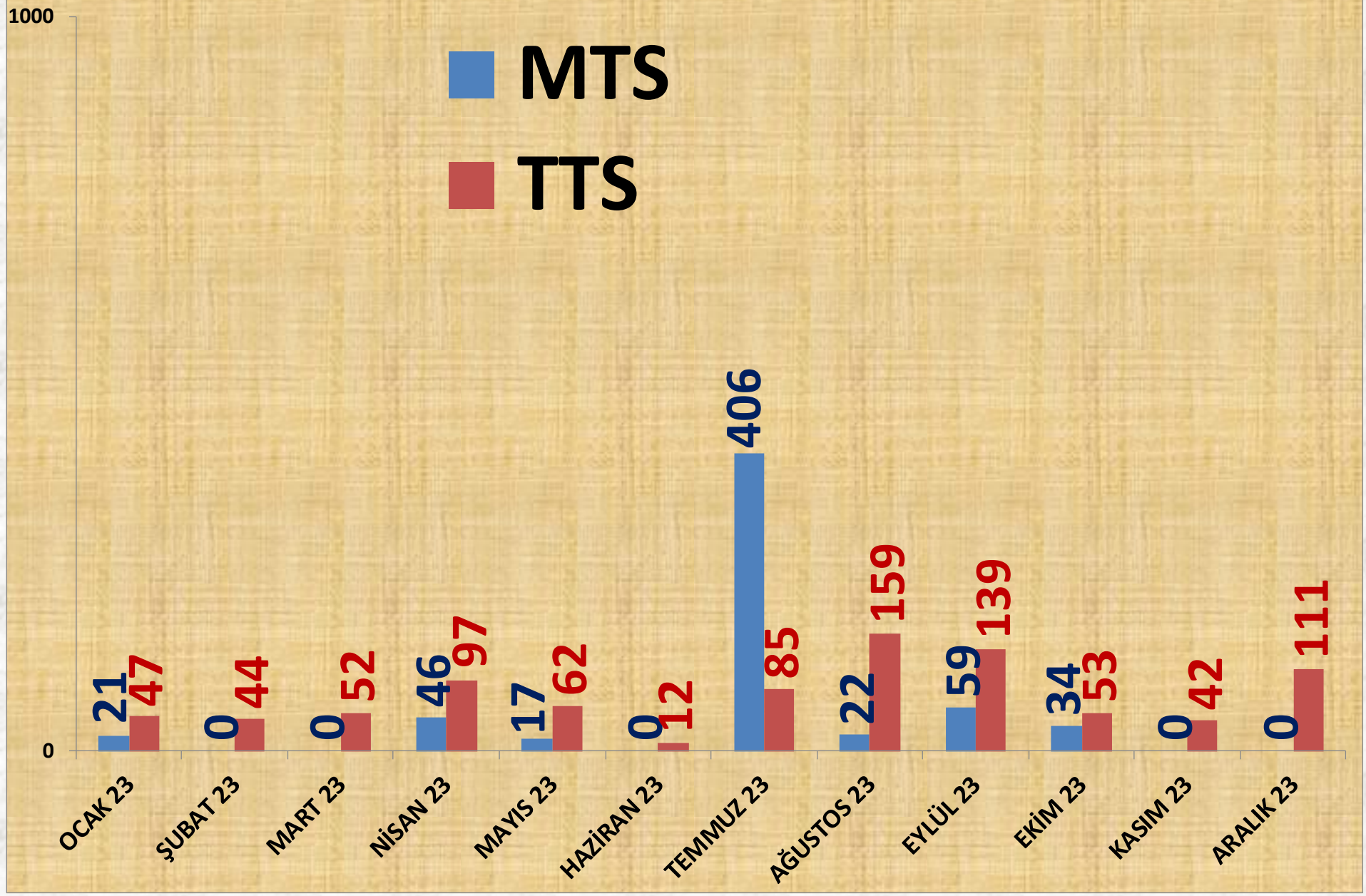

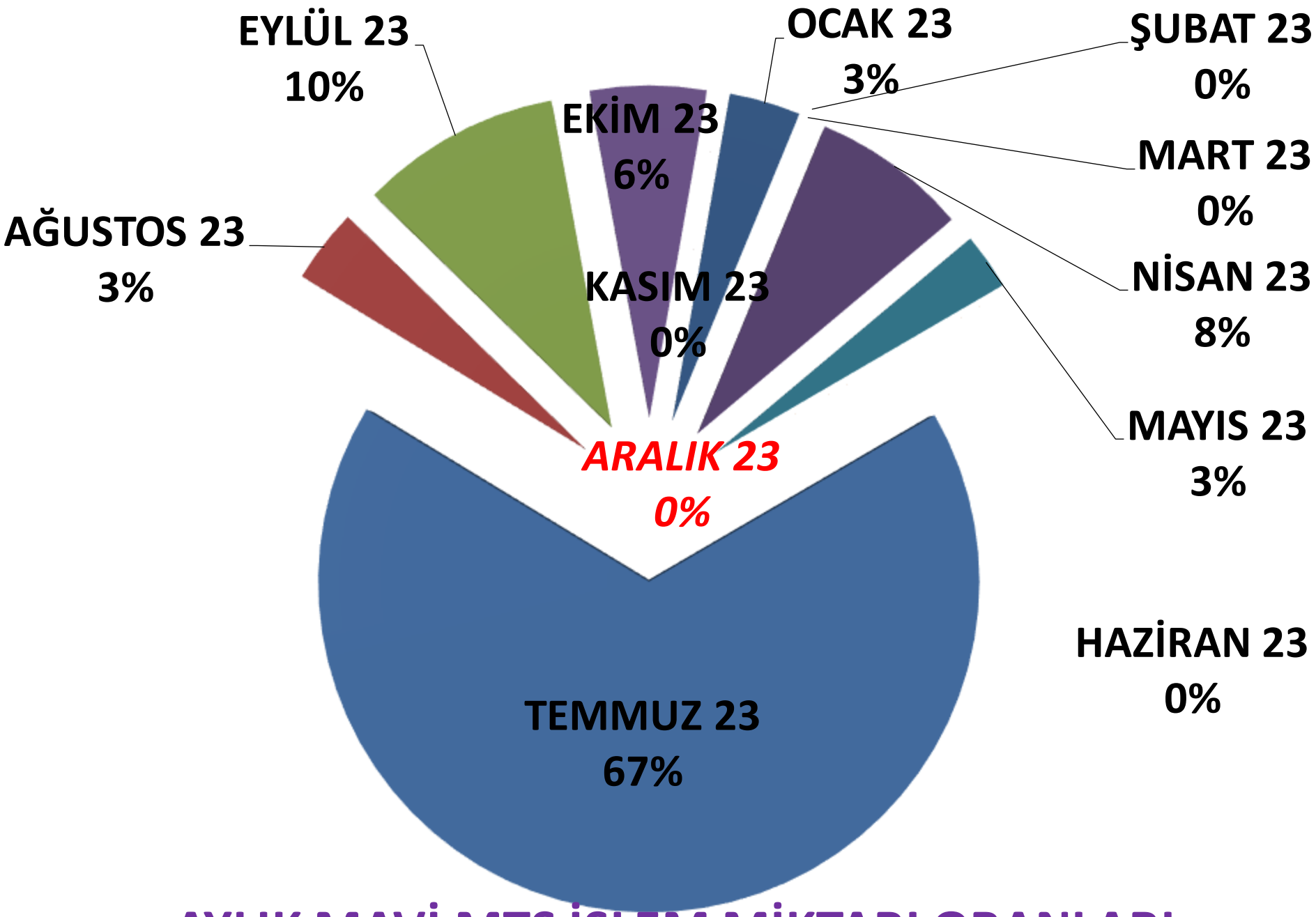

AYLIK MAVİ MTS İŞLEM MİKTARI ORANLARI

YILLIK MAVİ HAŞHAŞ İŞLEM MİKTARI

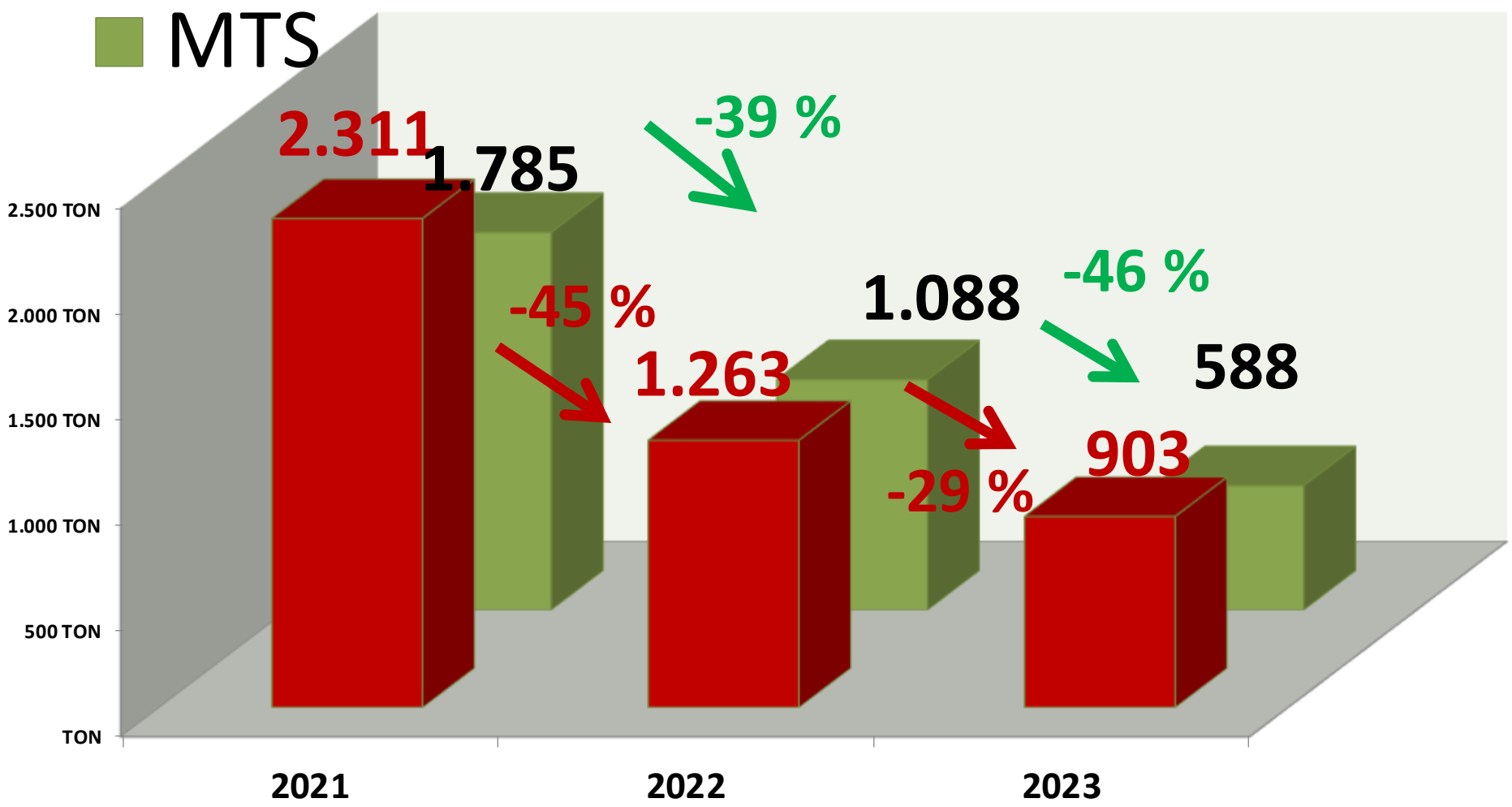

ARALIK AYLARI MAVİ HAŞHAŞ FİYAT TRENDİ (TL)

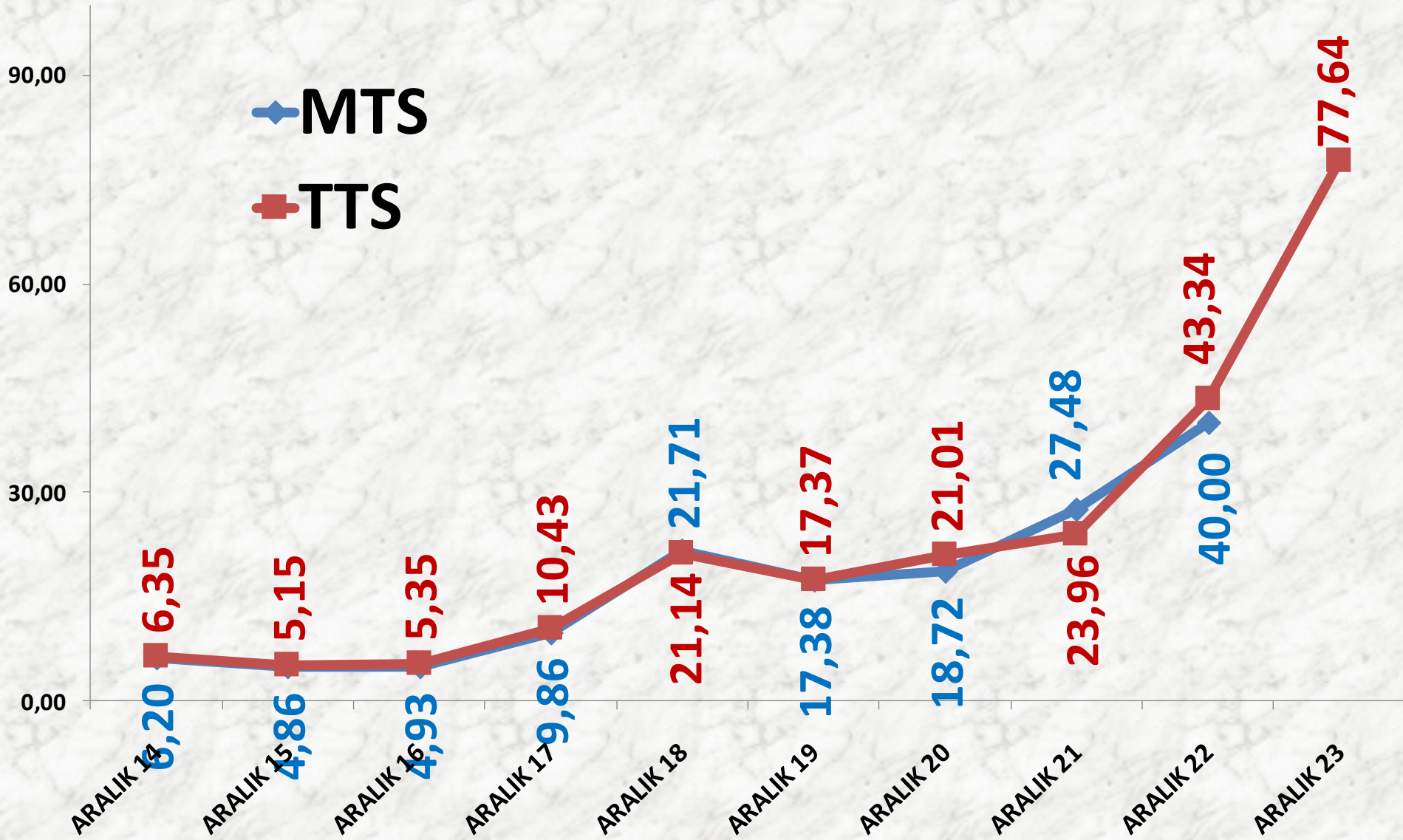

KÜTLÜ PAMUK

İŞLEM MİKTARI TON	2021 ARALIK	2022 ARALIK		2023 ARALIK	
MTS	11.407 TON	36%	15.544 TON	-33%	10.431 TON

EN AZ FİYAT	2021 ARALIK	2022 ARALIK		2023 ARALIK	
MTS	10,61 TL	23%	13,00 TL	-8%	12,00 TL

EN ÇOK FİYAT	2021 ARALIK	2022 ARALIK		2023 ARALIK	
MTS	15,00 TL	45%	21,77 TL	-9%	19,90 TL

ORTALAMA FİYAT	2021 ARALIK	2022 ARALIK		2023 ARALIK	
MTS	13,32 TL	14%	15,21 TL	16%	17,62 TL

AYLIK KÜTLÜ PAMUK FİYAT TRENDİ(TL)

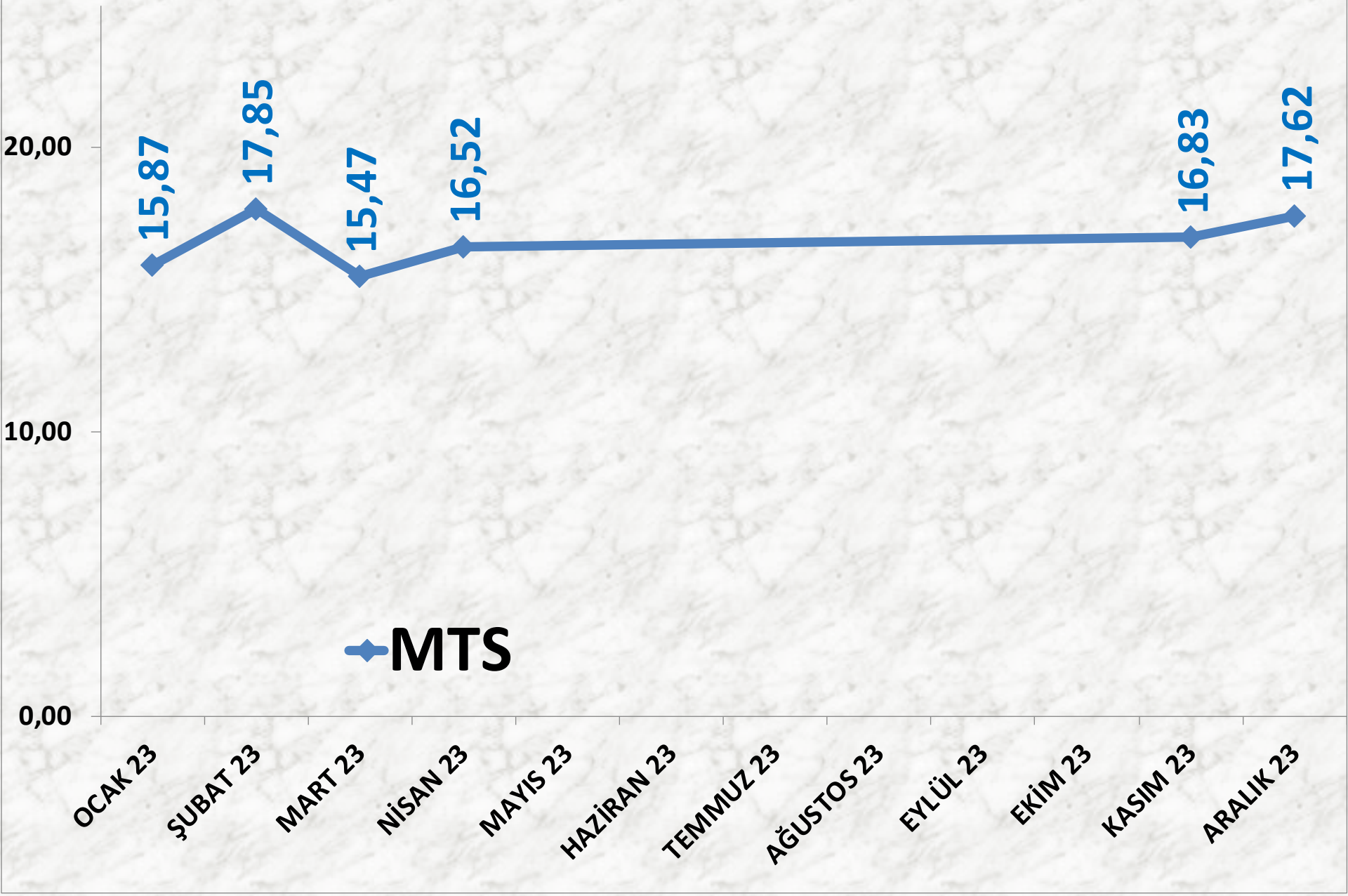

AYLIK KÜTLÜ PAMUK İŞLEM MİKTARI (TON)

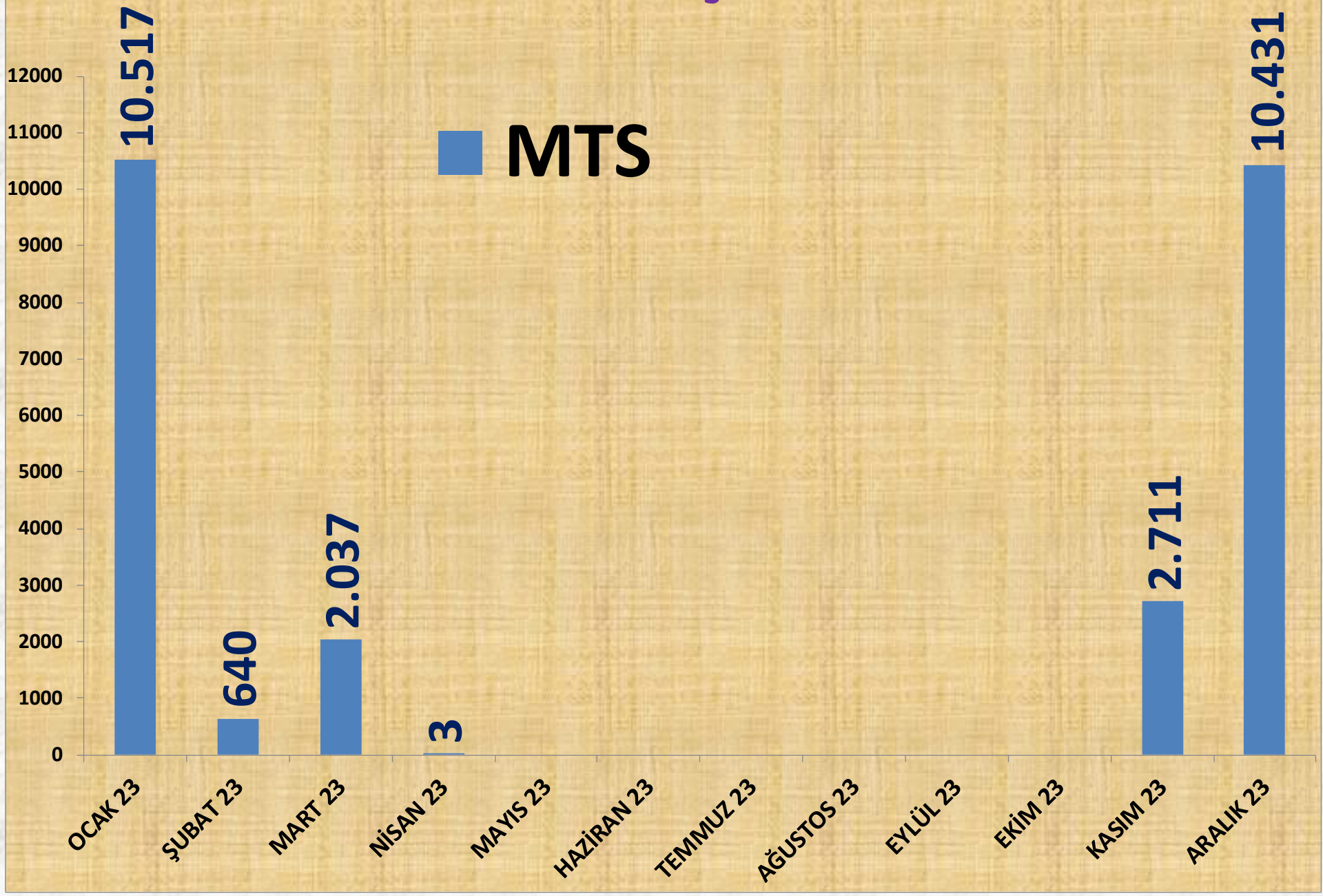

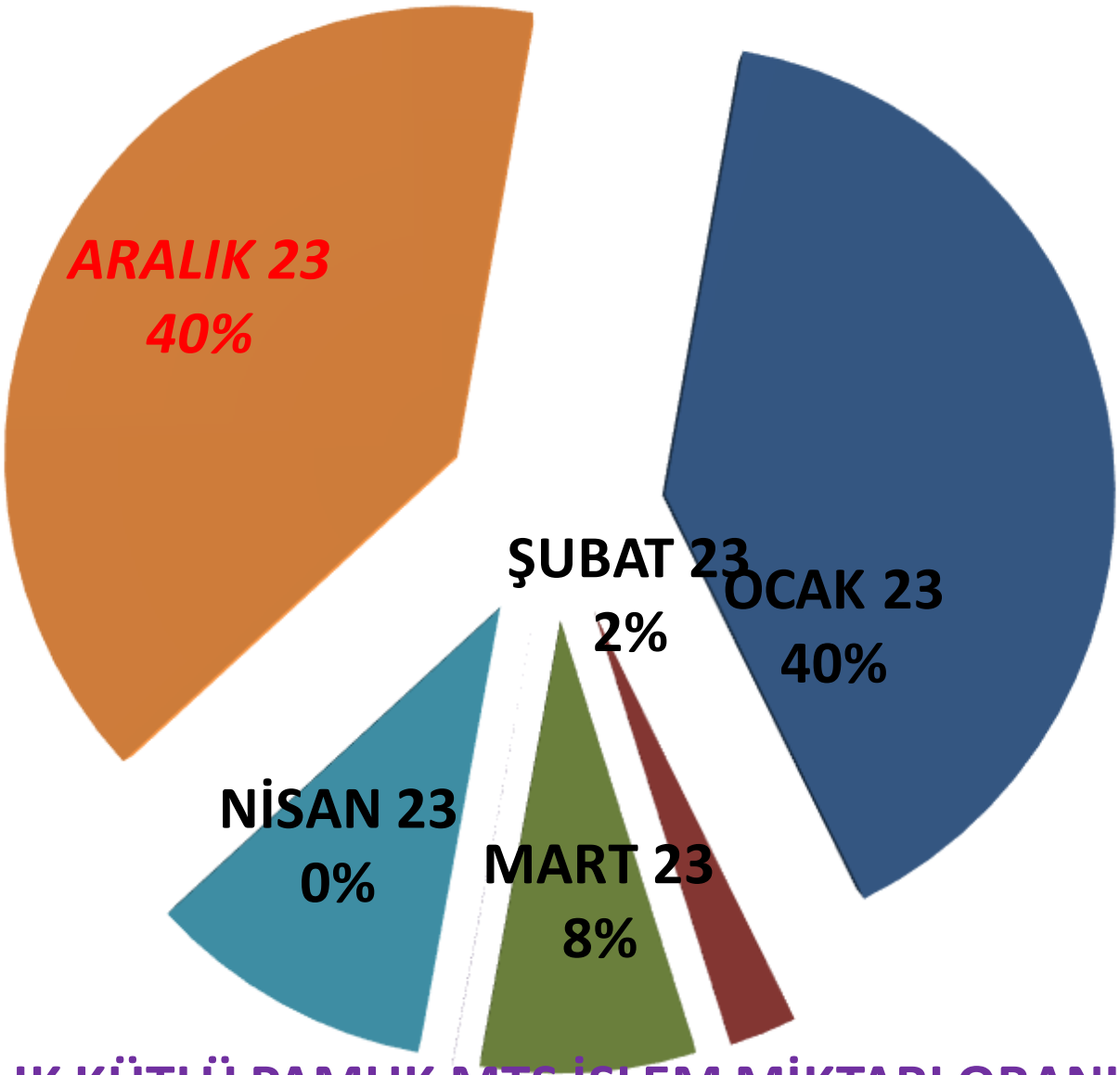

AYLIK KÜTLÜ PAMUK MTS İŞLEM MİKTARI ORANLARI

YILLIK KÜTLÜ PAMUK İŞLEM MİKTARI

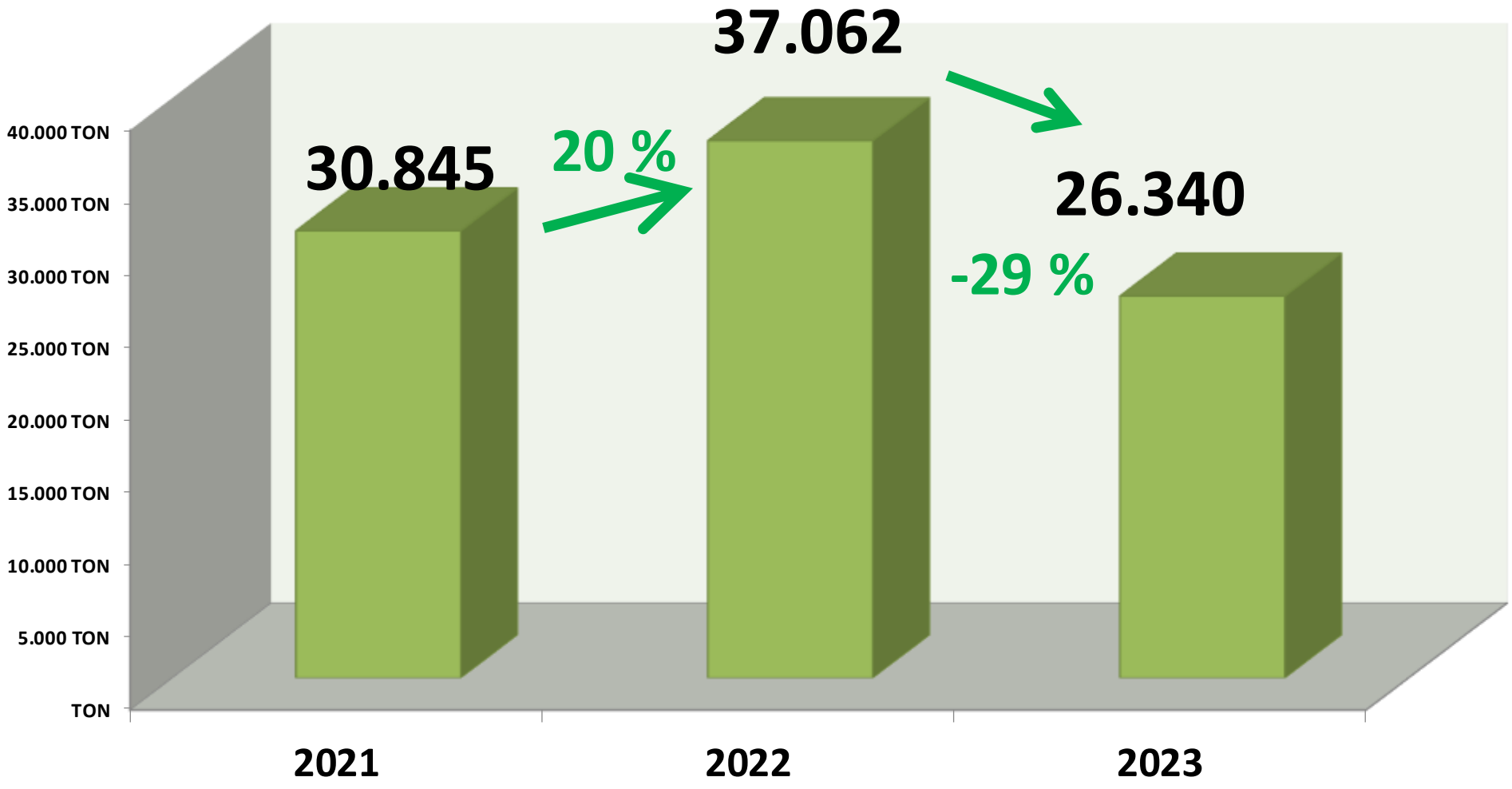

ARALIK AYLARI ÇİĞİTLİ PAMUK FİYAT TRENDİ (TL)

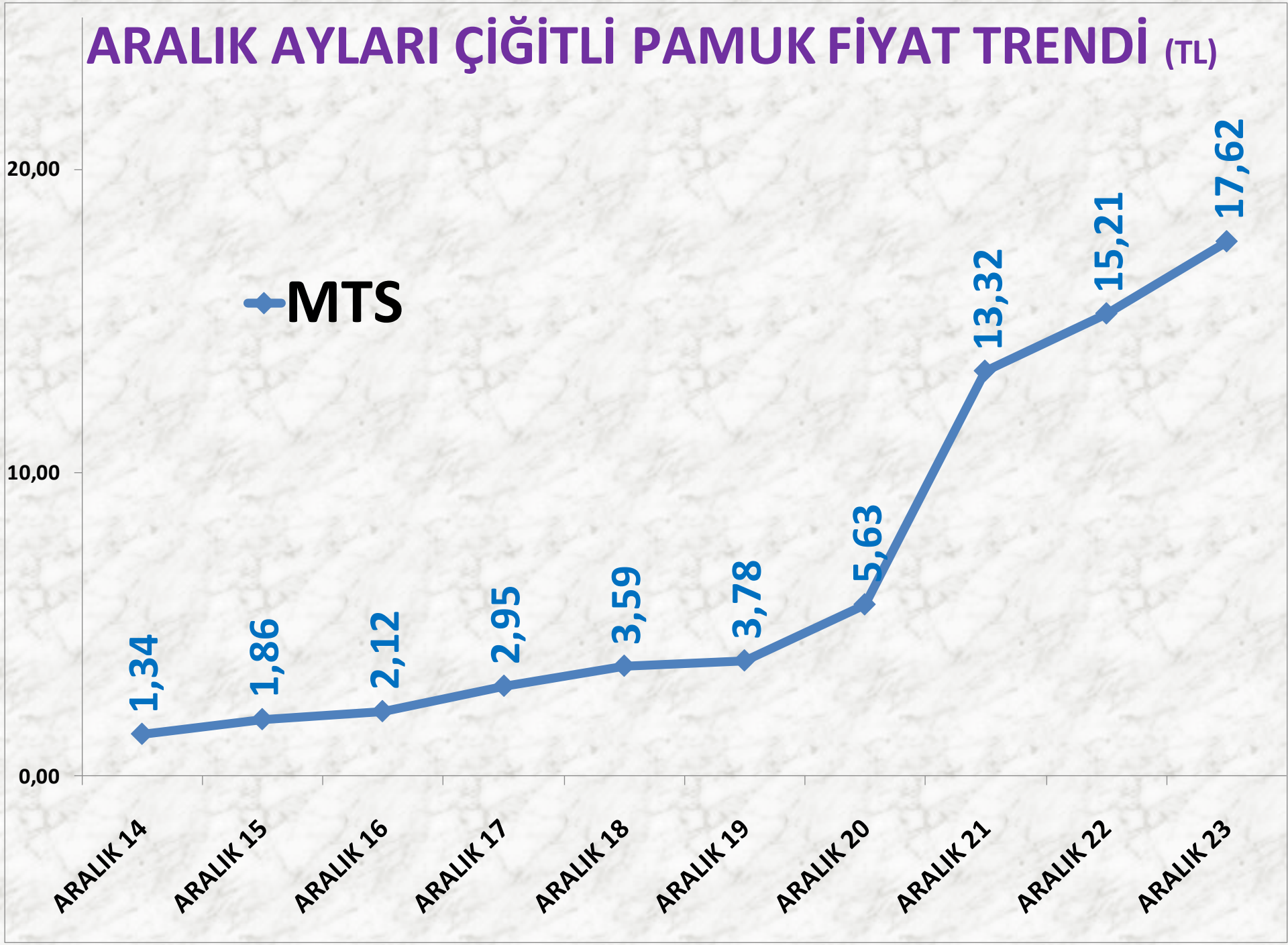

MAHLIÇ PAMUK

İŞLEM MİKTARI TON	2021 ARALIK	2022 ARALIK		2023 ARALIK	
MTS	1.909 TON	-80%	376 TON	7%	401 TON

EN AZ FİYAT	2021 ARALIK	2022 ARALIK		2023 ARALIK	
MTS	26,00 TL	35%	35,00 TL	30%	45,50 TL

EN ÇOK FİYAT	2021 ARALIK	2022 ARALIK		2023 ARALIK	
MTS	35,00 TL	10%	38,50 TL	25%	48,00 TL

ORTALAMA FİYAT	2021 ARALIK	2022 ARALIK		2023 ARALIK	
MTS	30,28 TL	18%	35,82 TL	31%	46,86 TL

AYLIK MAHLIÇ PAMUK FİYAT TRENDİ(TL)

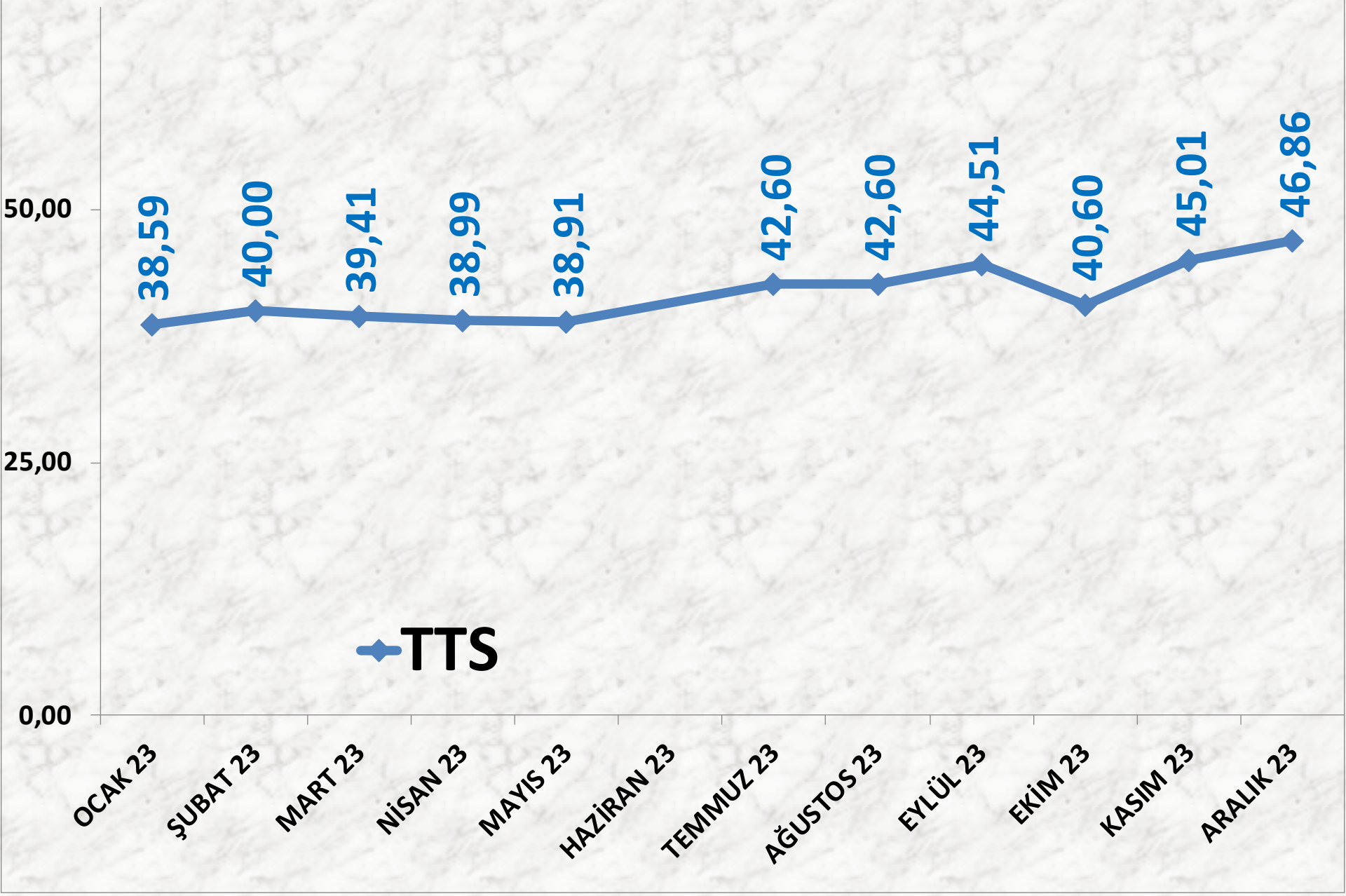

AYLIK MAHLIÇ PAMUK İŞLEM MİKTARI (TON)

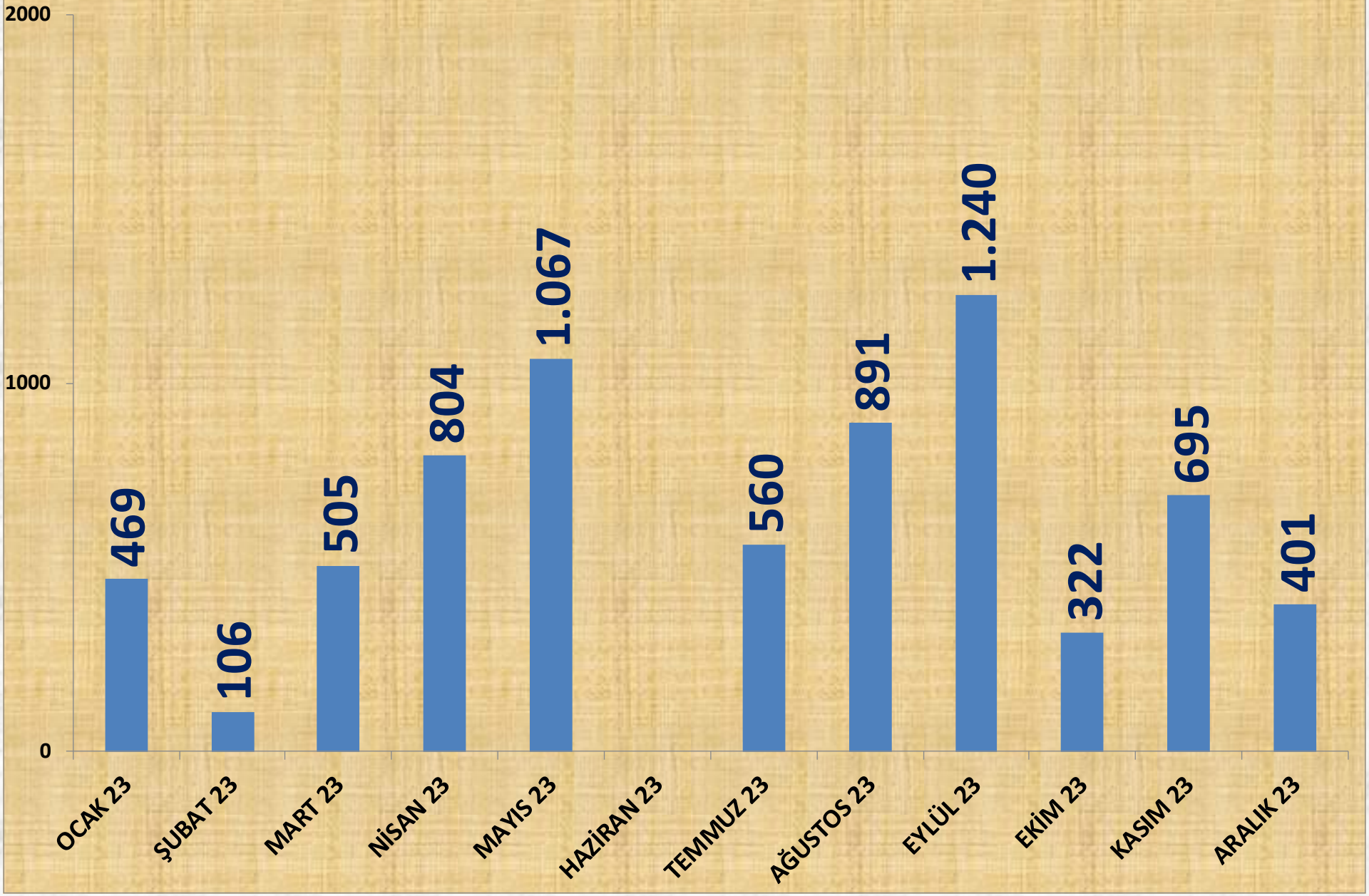

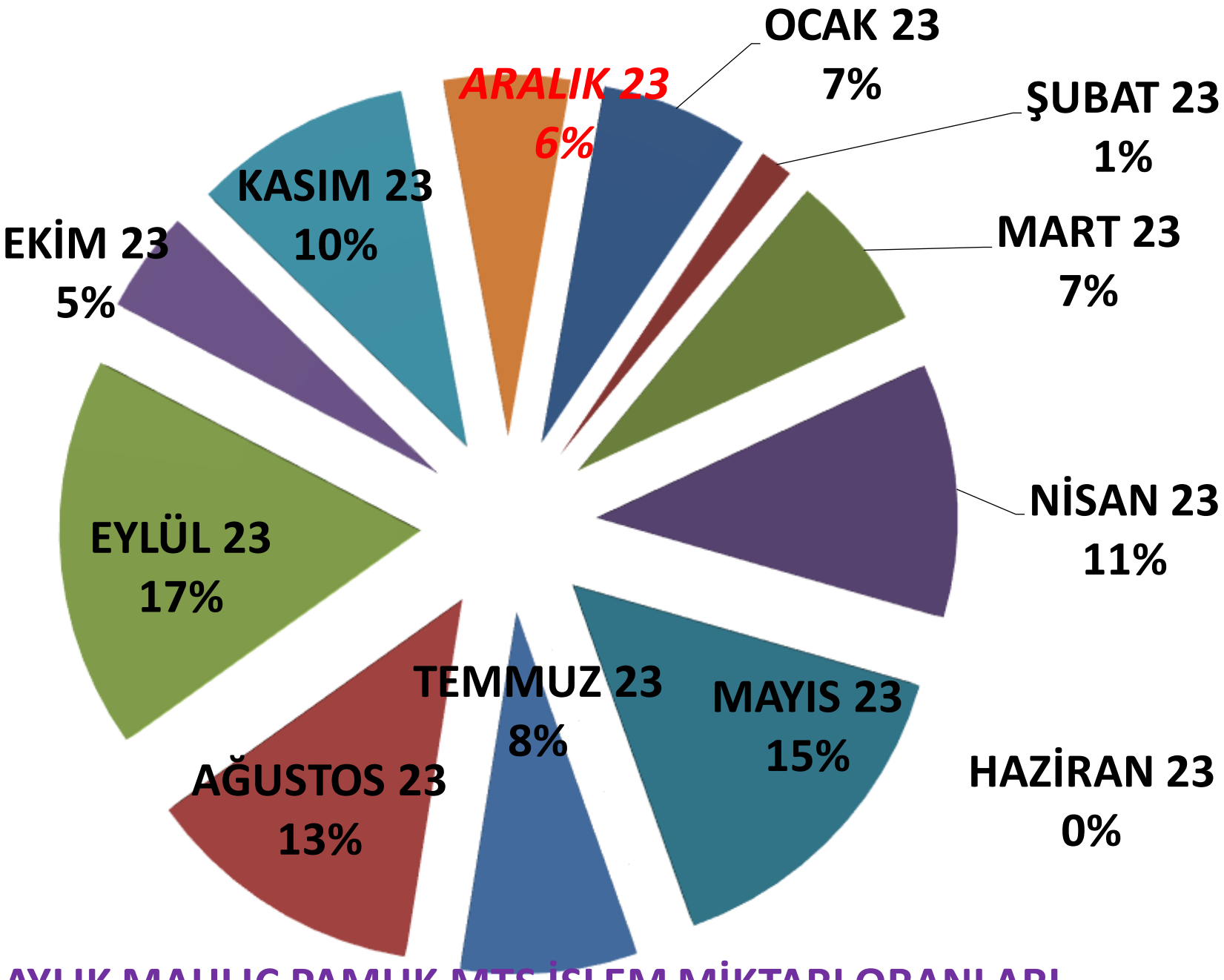

AYLIK MAHLIÇ PAMUK MTS İŞLEM MİKTARI ORANLARI

YILLIK MAHLIÇ PAMUK İŞLEM MİKTARI

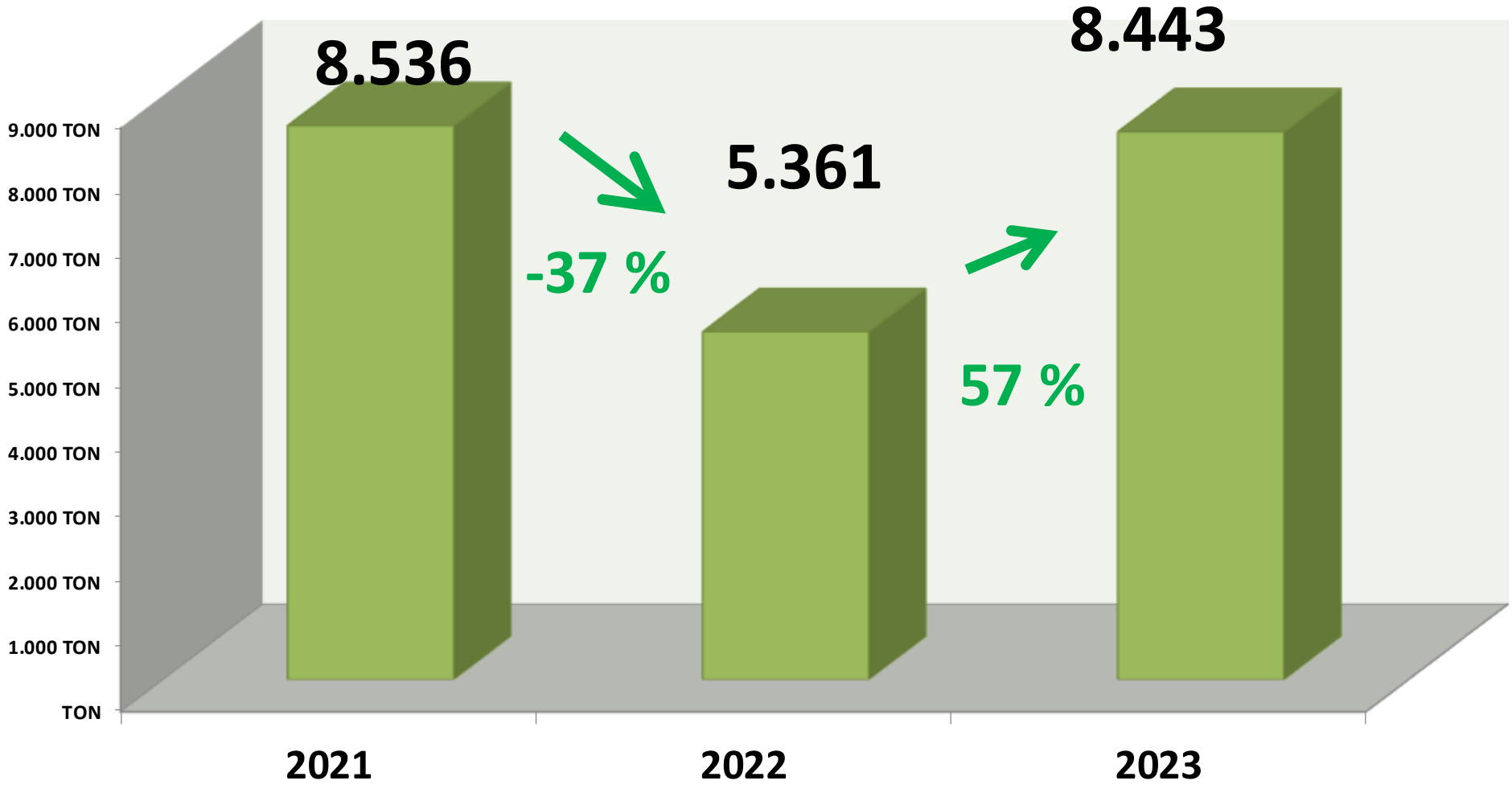

ARALIK AYLARI MAHLIÇ PAMUK FİYAT TRENDİ (TL)

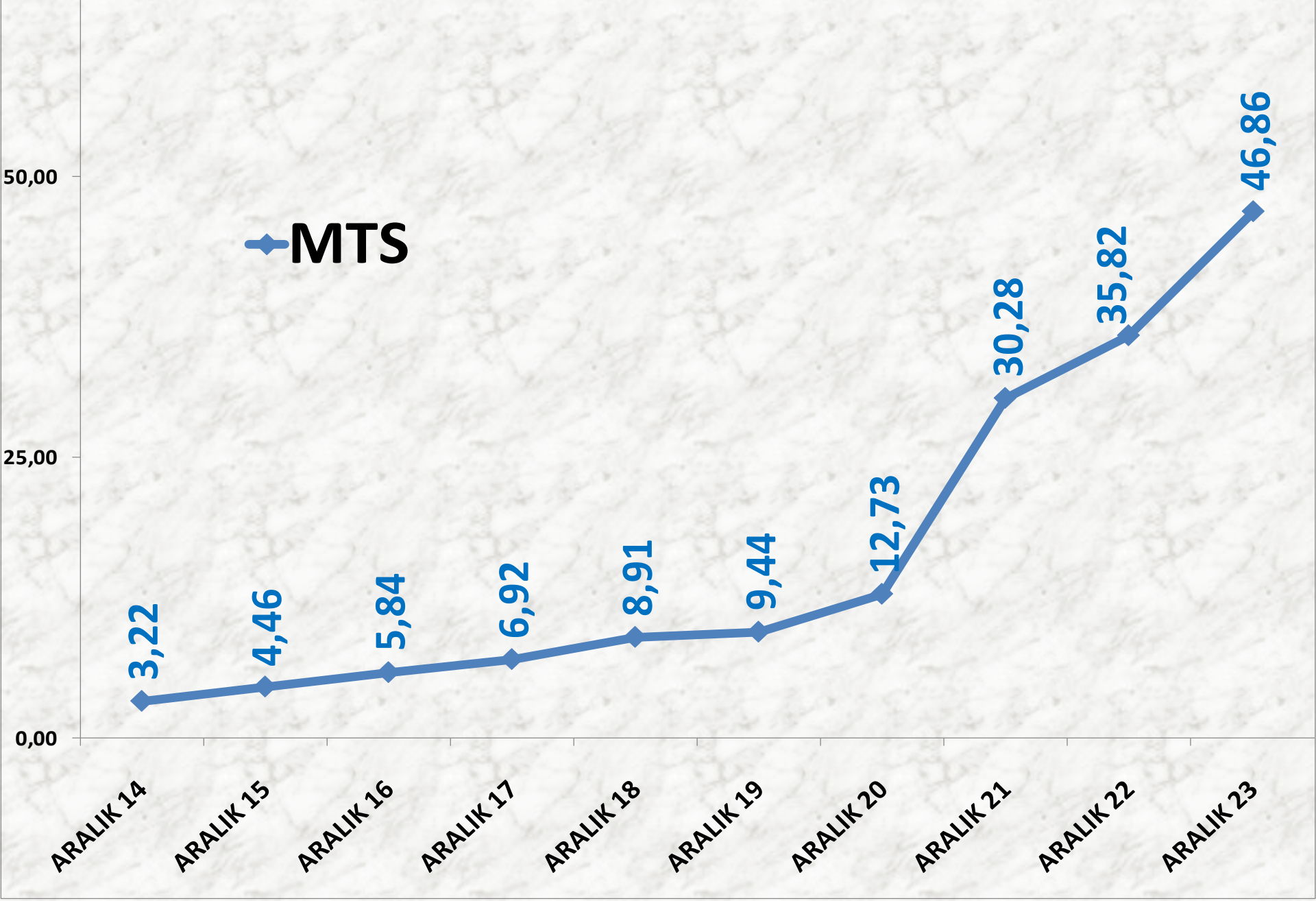

KEKİK

İŞLEM MİKTARI TON	2021 ARALIK	2022 ARALIK		2023 ARALIK	
MTS	730 TON	-36%	464 TON	86%	864 TON
TTS	636 TON	-60%	252 TON	208%	776 TON

EN AZ FİYAT	2021 ARALIK	2022 ARALIK		2023 ARALIK	
MTS	14,17 TL	0%	14,19 TL	-15%	12,00 TL
TTS	20,50 TL	-27%	15,00 TL	0%	15,00 TL

EN ÇOK FİYAT	2021 ARALIK	2022 ARALIK		2023 ARALIK	
MTS	25,51 TL	35%	34,43 TL	-16%	29,00 TL
TTS	43,70 TL	18%	51,47 TL	-9%	47,00 TL

ORTALAMA FİYAT	2021 ARALIK	2022 ARALIK		2023 ARALIK	
MTS	20,89 TL	34%	28,05 TL	-24%	21,27 TL
TTS	25,20 TL	9%	27,53 TL	-14%	23,71 TL

AYLIK KEKİK FİYAT TRENDİ(TL)

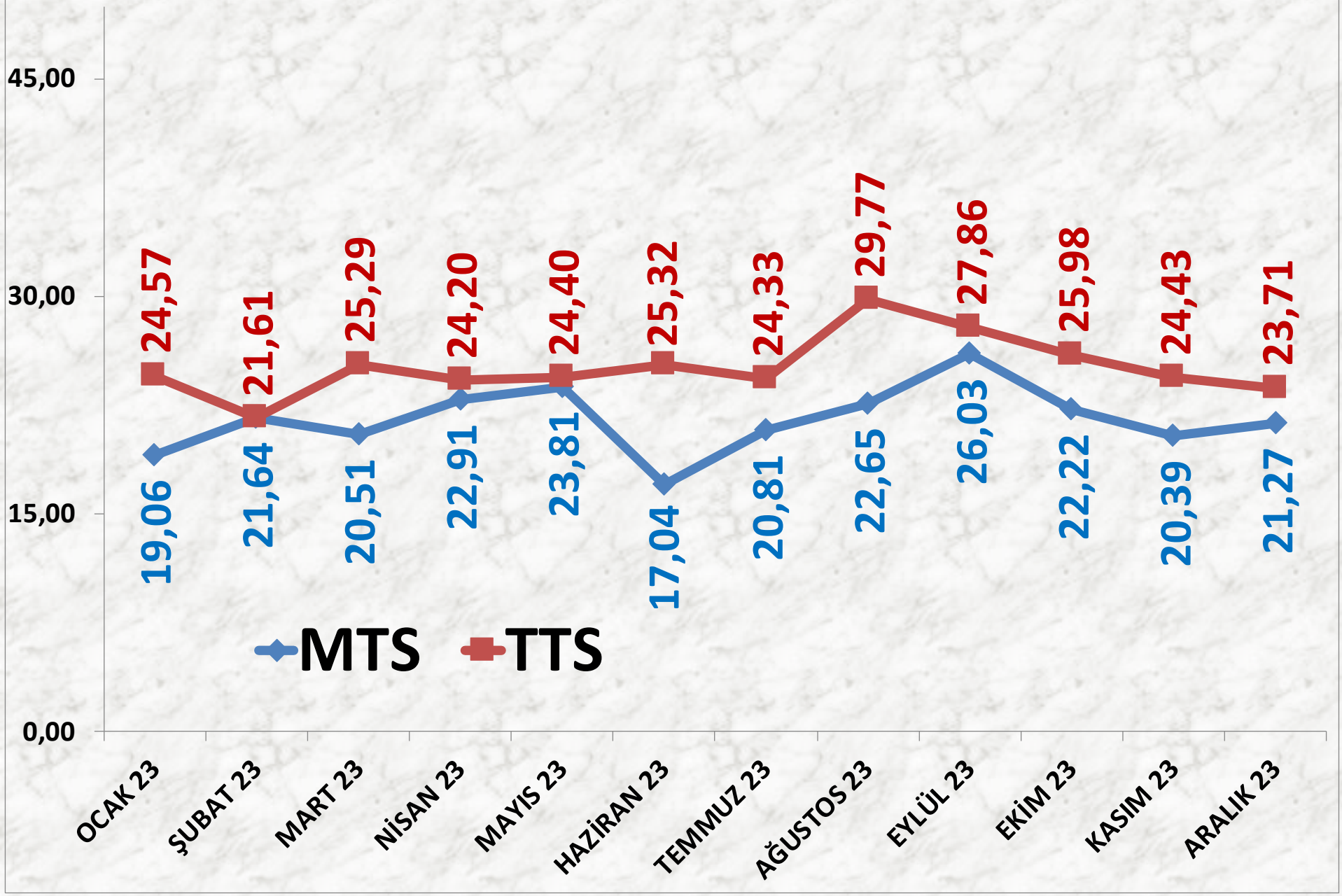

AYLIK KEKİK İŞLEM MİKTARI (TON)

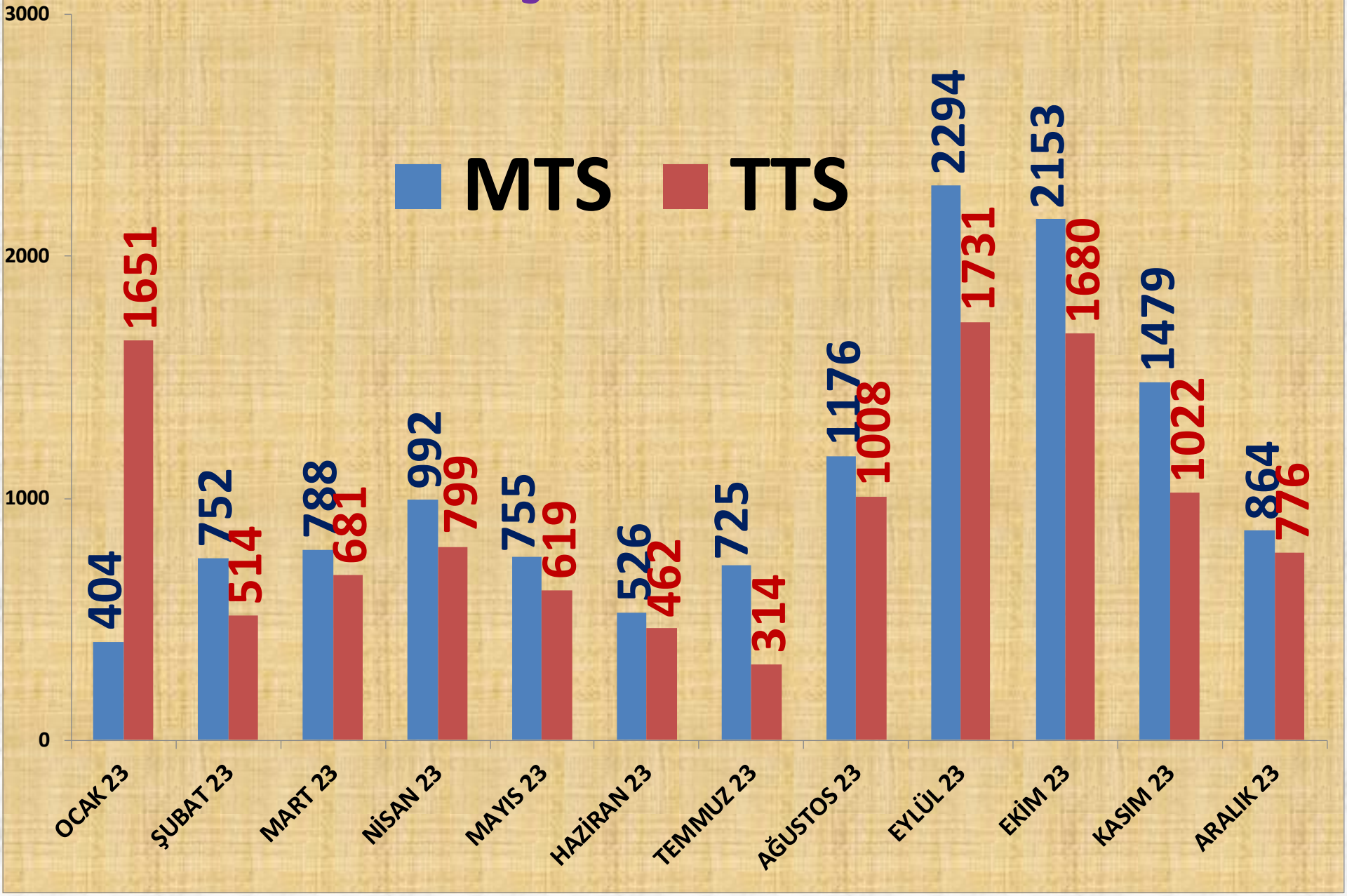

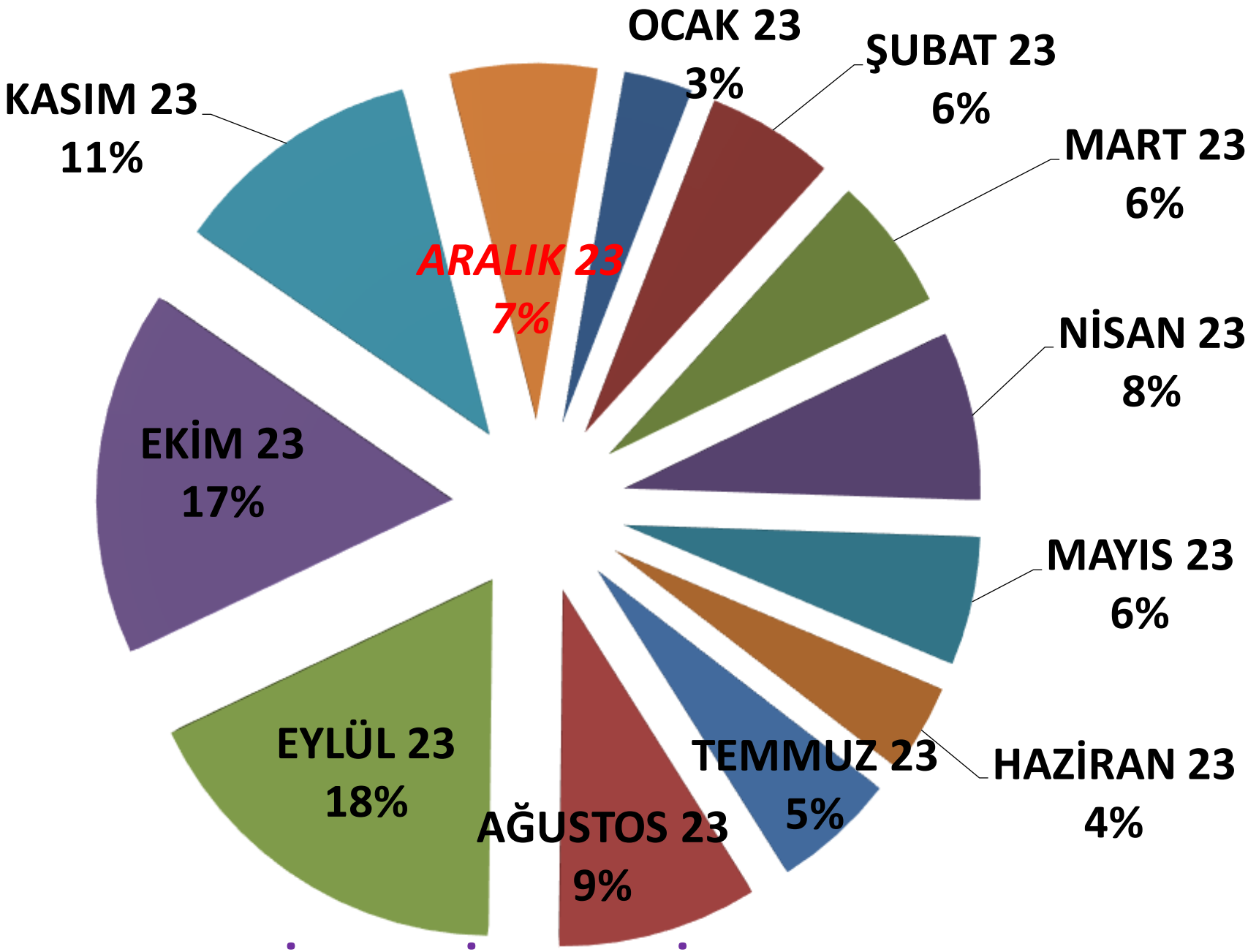

AYLIK KEKİK MTS İŞLEM MİKTARI ORANLARI

YILLIK KEKİK İŞLEM MİKTARI (TON)

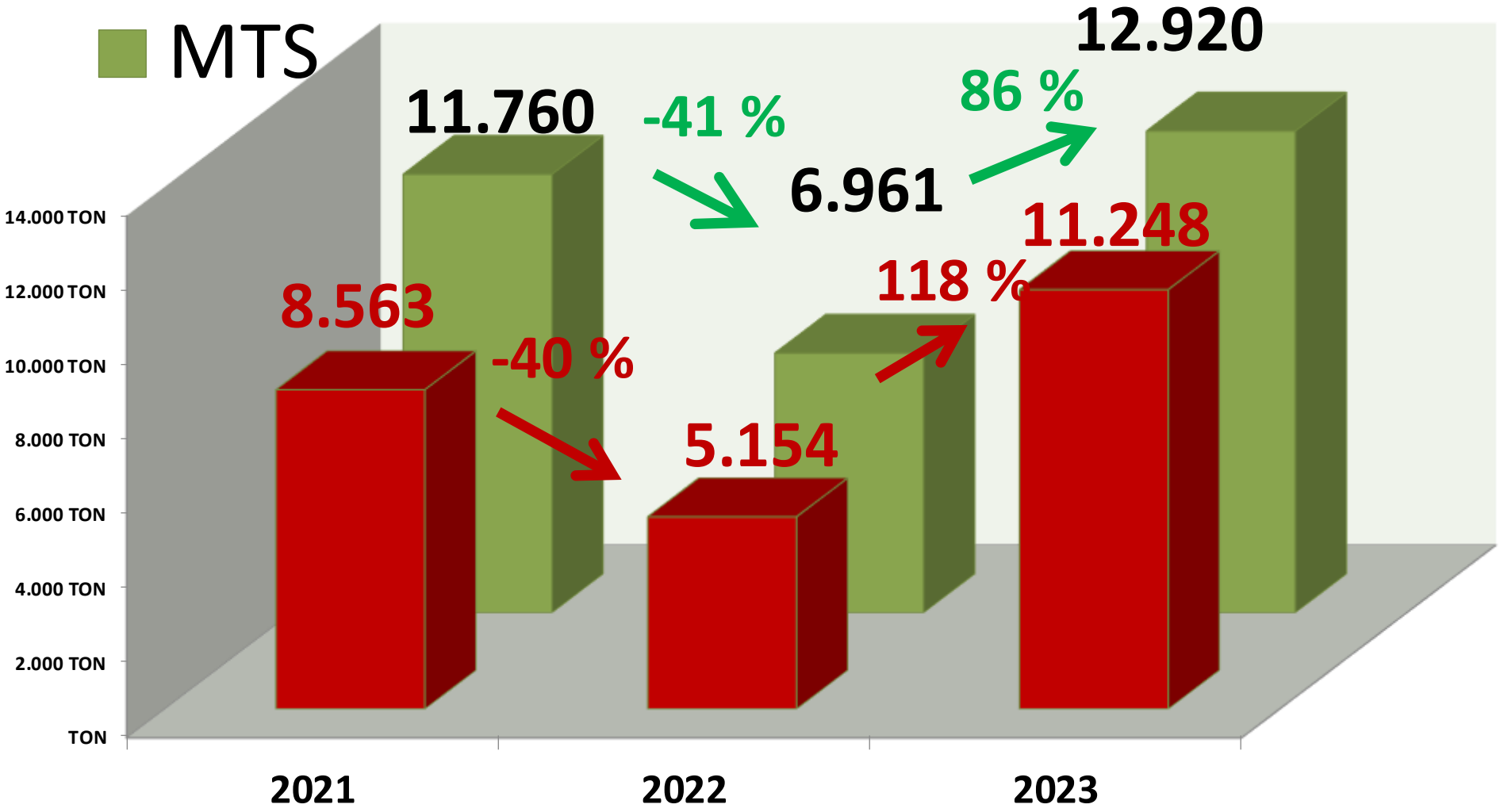

ARALIK AYLARI KEKİK FİYAT TRENDİ (TL)

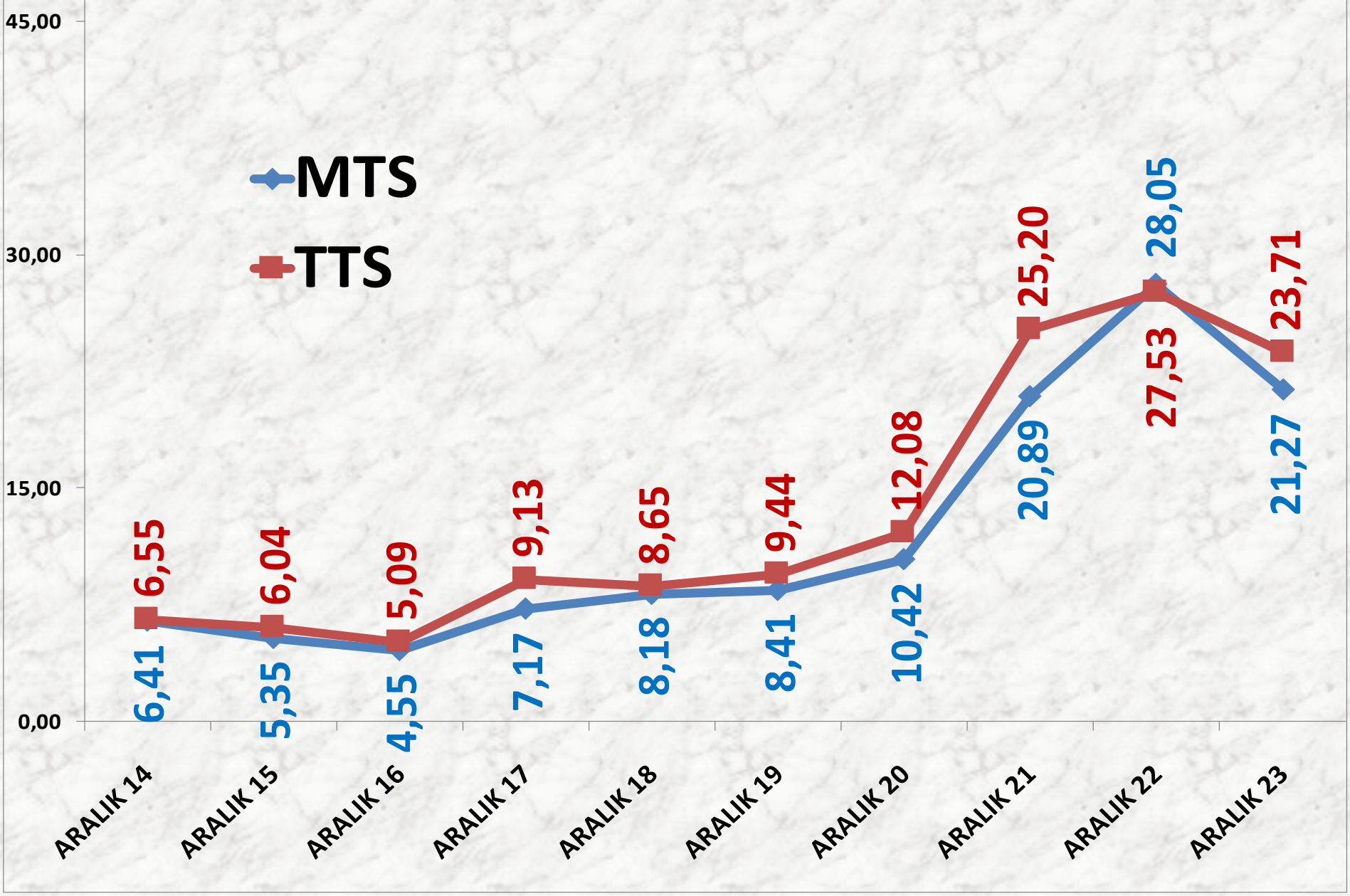

ANASON

İŞLEM MİKTARI TON	2021 ARALIK	2022 ARALIK		2023 ARALIK	
MTS	20 TON	338%	90 TON	86%	167 TON
TTS	377 TON	-99%	4 TON	4150%	164 TON

EN AZ FİYAT	2021 ARALIK	2022 ARALIK		2023 ARALIK	
MTS	17,65 TL	281%	67,26 TL	78%	119,98 TL
TTS	18,80 TL	302%	75,52 TL	76%	133,00 TL

EN ÇOK FİYAT	2021 ARALIK	2022 ARALIK		2023 ARALIK	
MTS	34,00 TL	170%	91,93 TL	85%	169,98 TL
TTS	36,76 TL	105%	75,52 TL	108%	157,00 TL

ORTALAMA FİYAT	2021 ARALIK	2022 ARALIK		2023 ARALIK	
MTS	29,98 TL	132%	69,64 TL	119%	152,45 TL
TTS	23,24 TL	225%	75,52 TL	102%	152,53 TL

AYLIK ANASON FİYAT TRENDİ(TL)

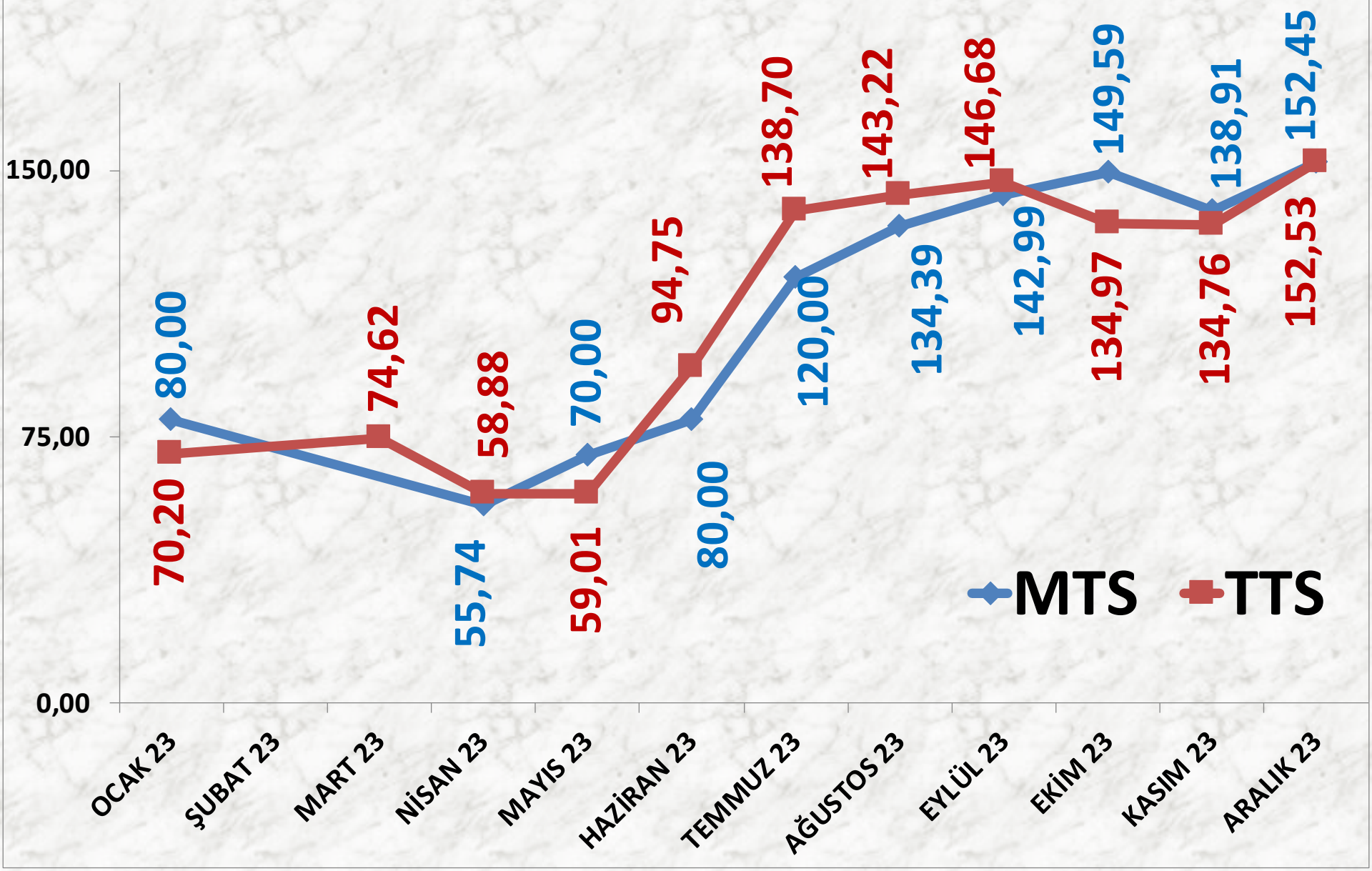

AYLIK ANASON İŞLEM MİKTARI (TON)

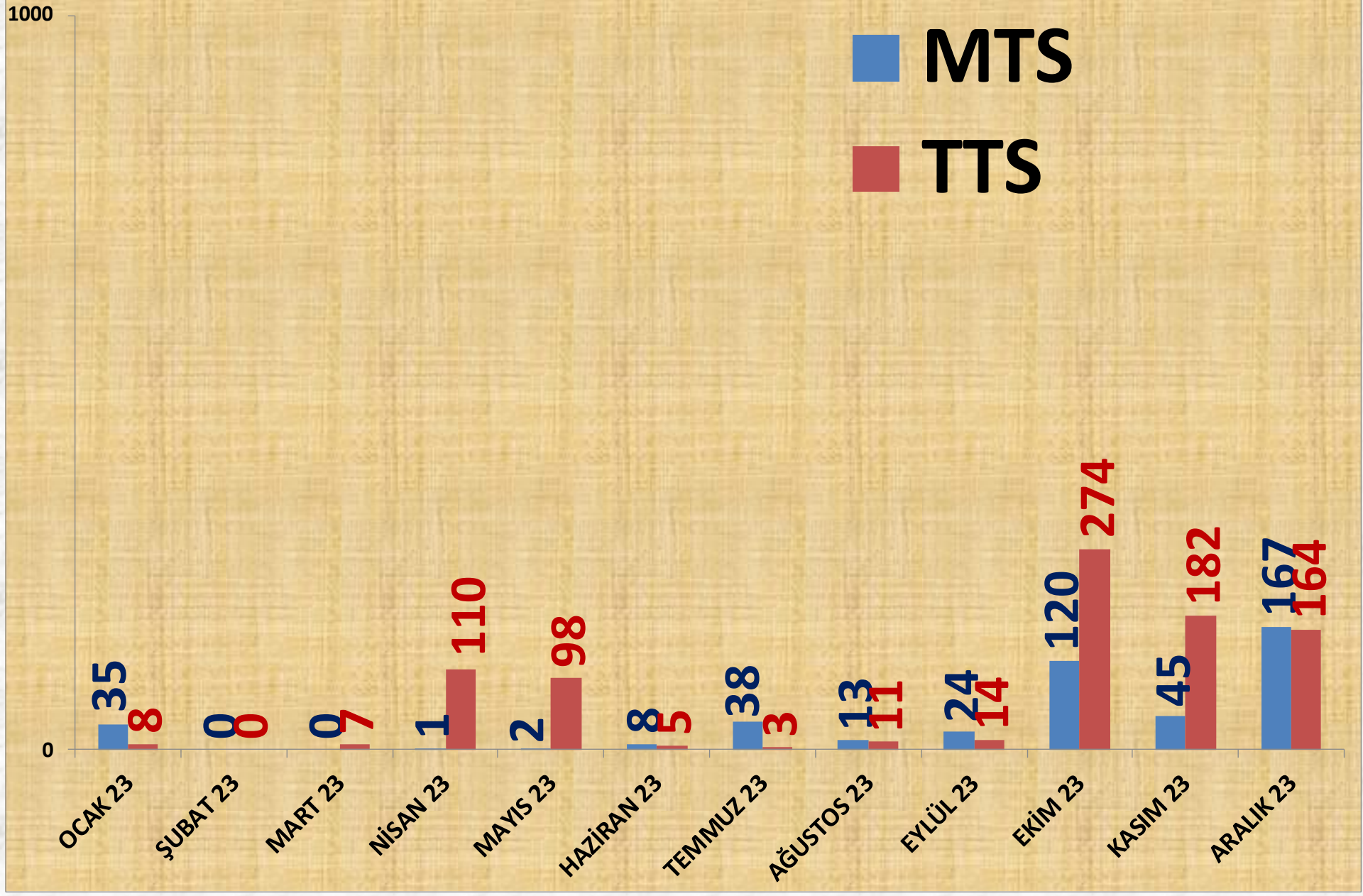

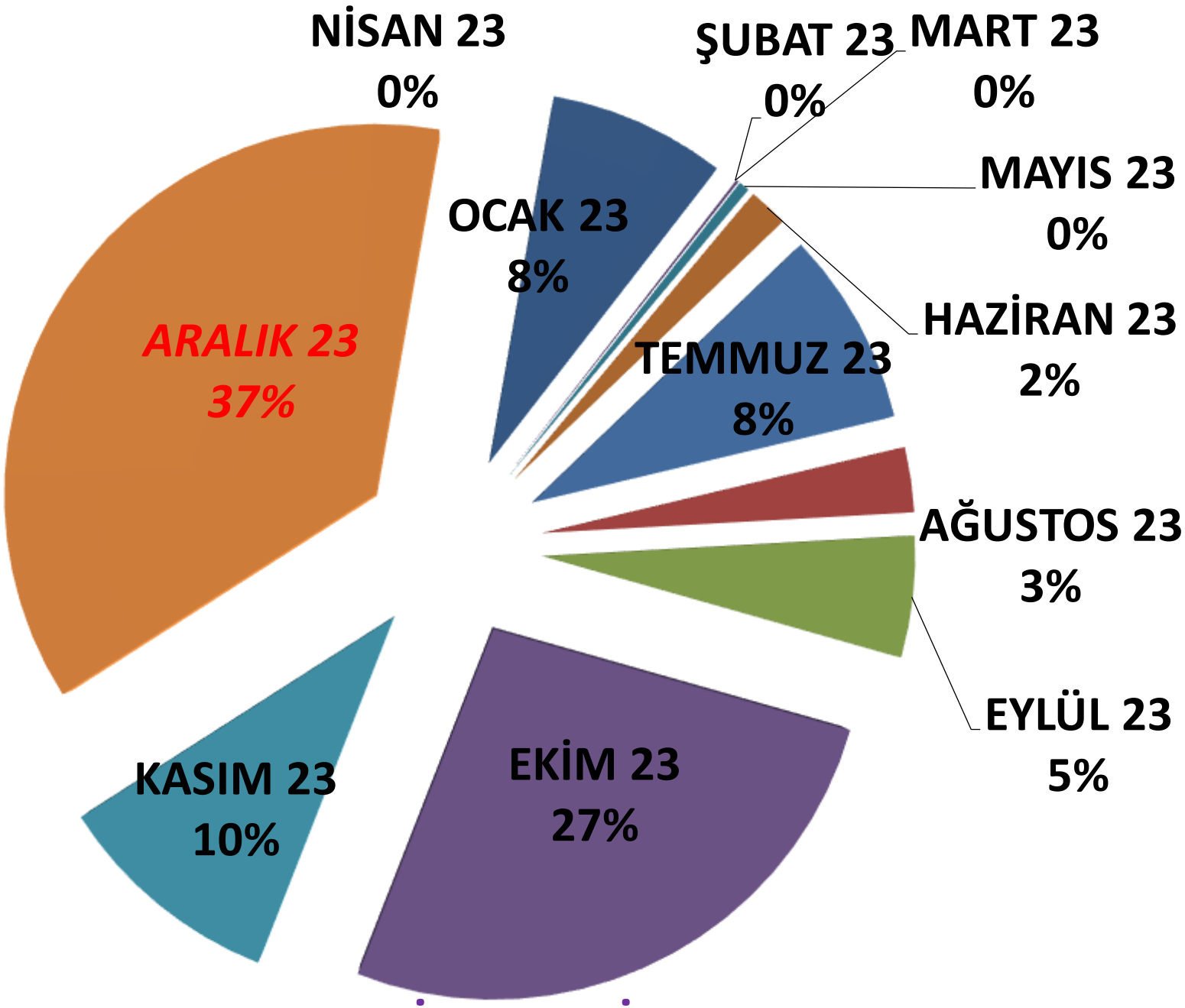

AYLIK ANASON MTS İŞLEM MİKTARI ORANLARI

YILLIK ANASON İŞLEM MİKTARI (TON)

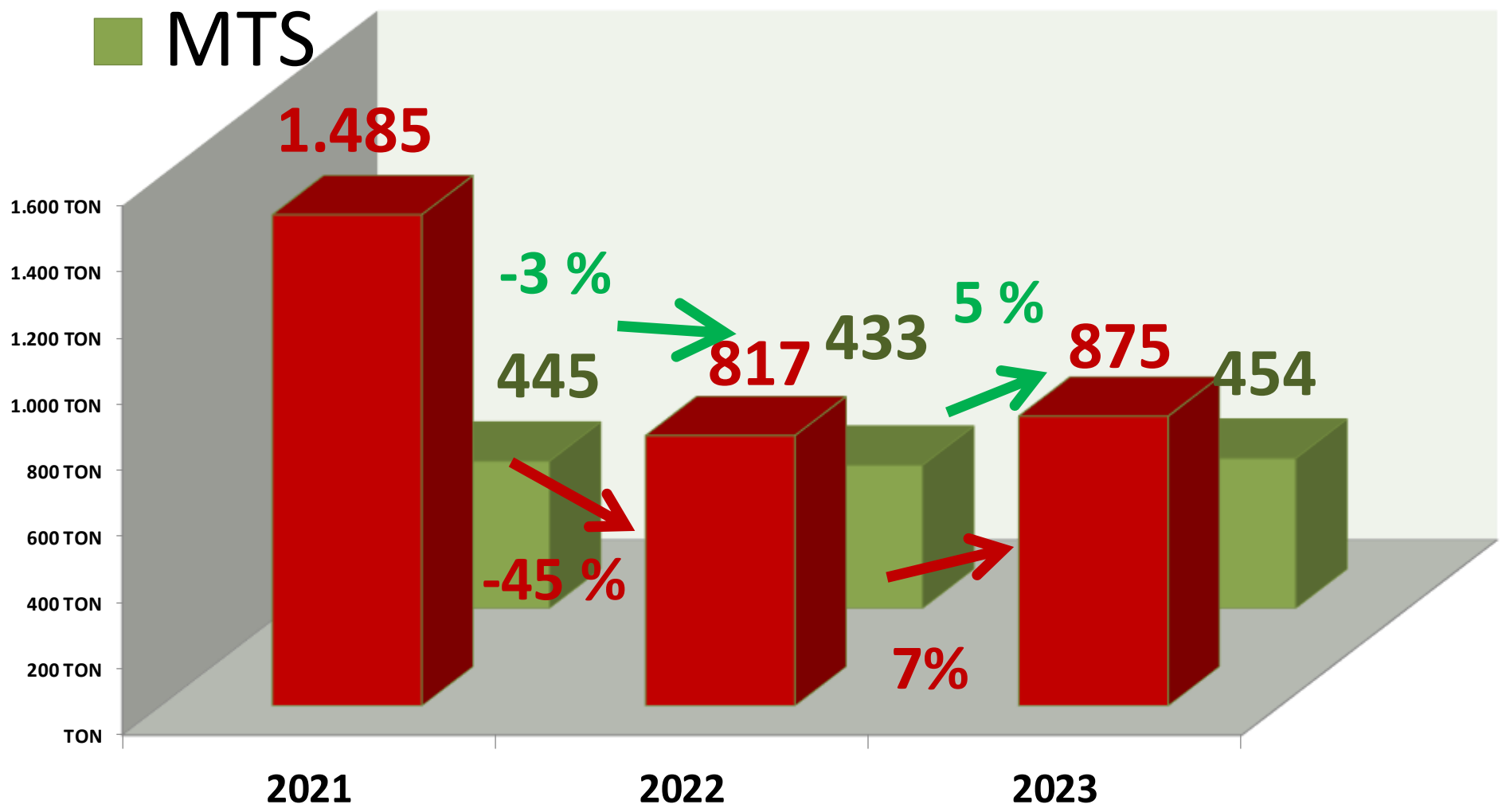

ARALIK AYLARI ANASON FİYAT TRENDİ (TL)

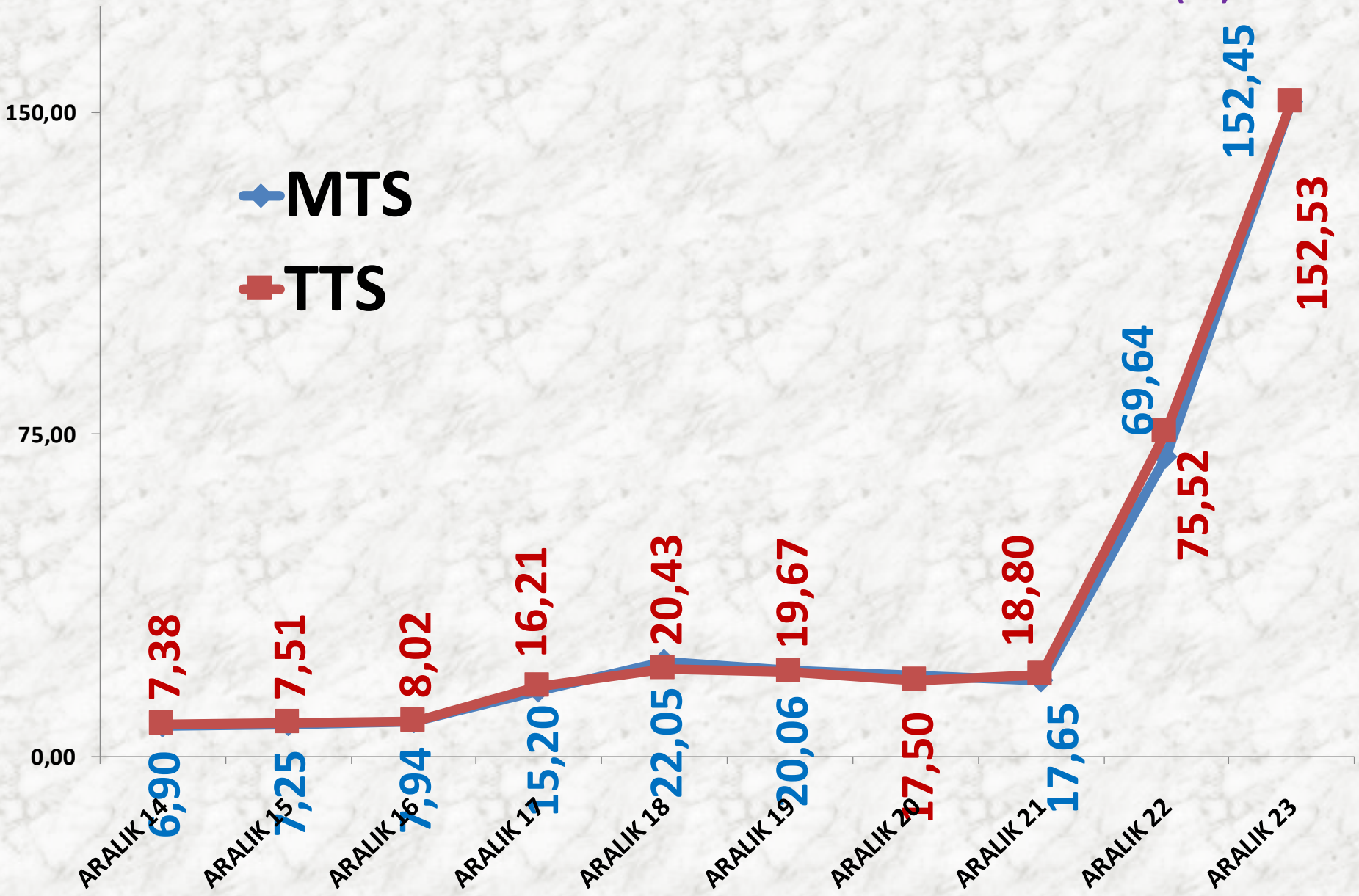

KASAPLIK CANLI HAYVAN

BÜYÜKBAŞ İŞLEM MİKTARI

İŞLEM MİKTARI ADET	2021 ARALIK	2022 ARALIK		2023 ARALIK	
MTS	1.417 ADET	19%	1.686 ADET	14%	1.920 ADET
TTS	885 ADET	-55%	396 ADET	-58%	168 ADET

KÜÇÜKBAŞ İŞLEM MİKTARI

İŞLEM MİKTARI ADET	2021 ARALIK	2022 ARALIK		2023 ARALIK	
MTS	2.852 ADET	47%	4.204 ADET	84%	7.724 ADET
TTS	682 ADET	-76%	165 ADET	40%	231 ADET

YILLIK BÜYÜKBAŞ İŞLEM MİKTARI (TON)

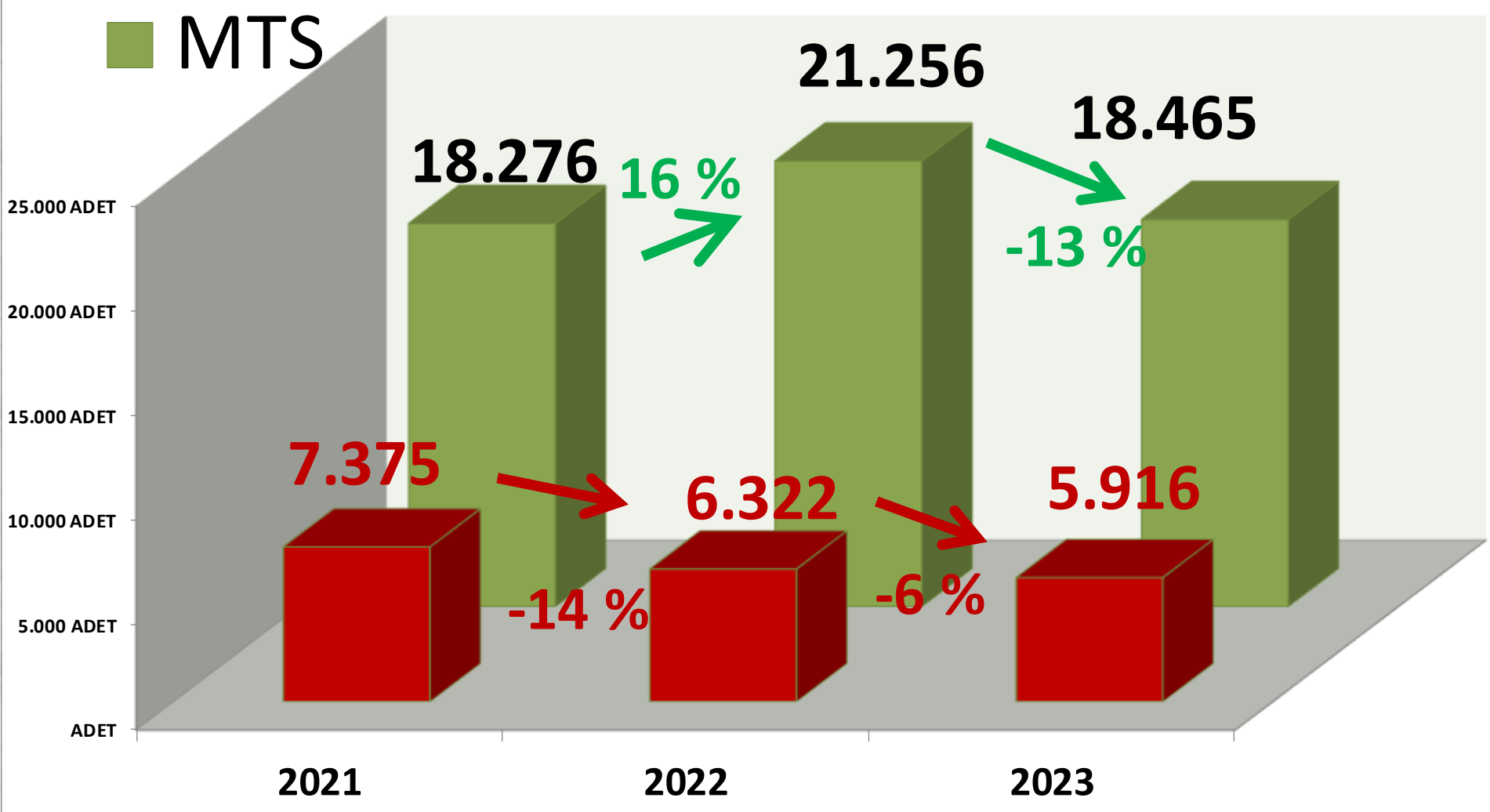

YILLIK KÜÇÜKBAŞ İŞLEM MİKTARI (TON)

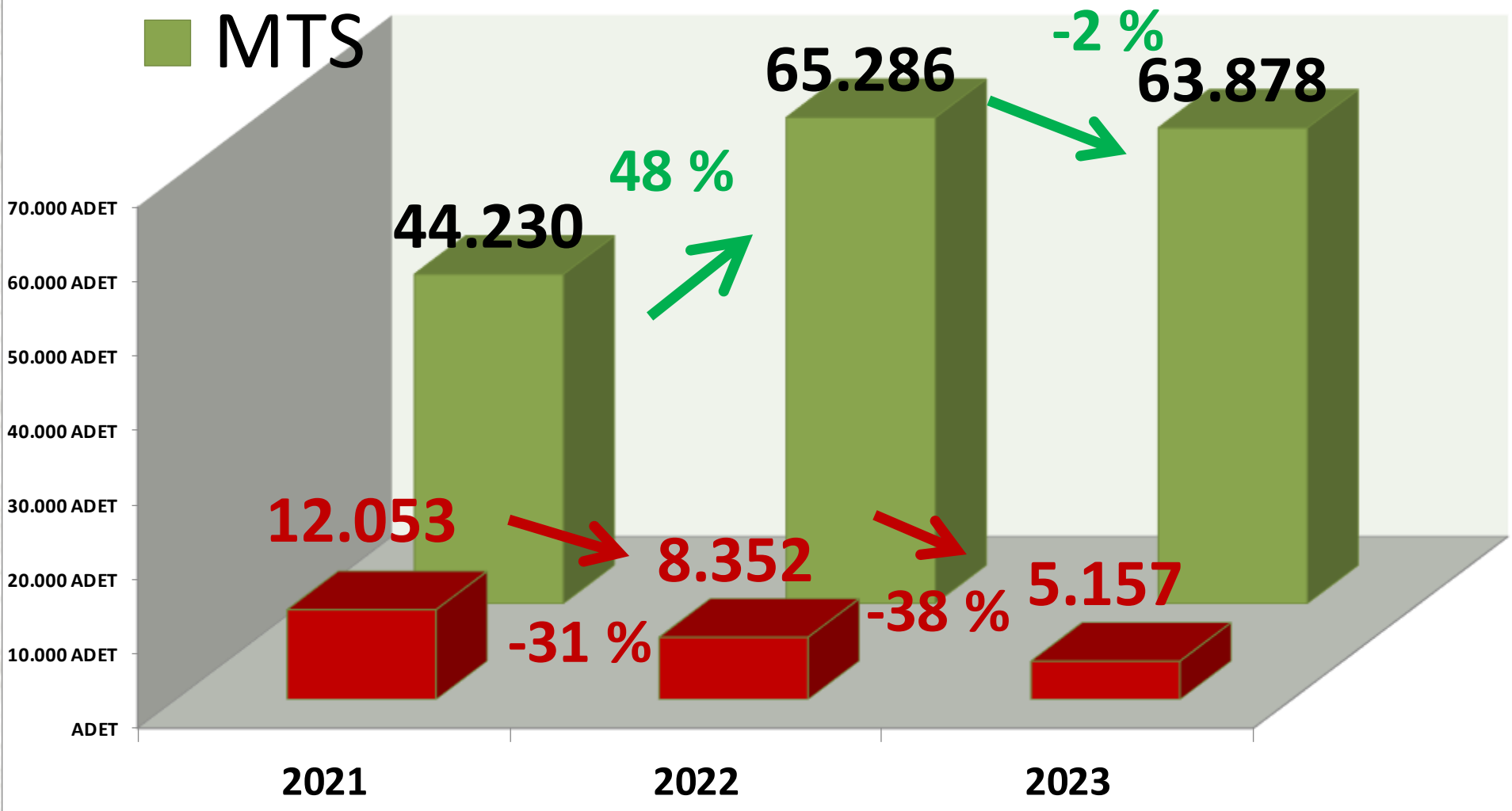

DİNLEDİĞİNİZ İÇİN TEŞEKKÜR EDERİM

RECEP MENGİ